

MINUTES

Audit Committee Meeting

Held in Council Chambers Corner King & Barrack Street's, Merredin Monday, 11 December 2023 Commencing 1:00pm

Common Acronyms Used in this Document		
WEROC	Wheatbelt East Regional Organisation of Councils	
GECZ	Great Eastern Country Zone	
WALGA	Western Australian Local Government Association	
CEACA	Central East Aged Care Alliance	
CEO	Chief Executive Officer	
DCEO	Deputy CEO	
EMDS	Executive Manager of Development Services	
EMES	Executive Manager of Engineering Services	
EMCS	Executive Manager of Corporate Services	
EA	Executive Assistant to CEO	
LPS	Local Planning Scheme	
LGIS	Local Government Insurance Services	
SRP	Strategic Resource Plan	
СВР	Corporate Business Plan	
CSP	Community Strategic Plan	
MRCLC	Merredin Regional Community and Leisure Centre	
CWVC	Central Wheatbelt Visitors Centre	
MoU	Memorandum of Understanding	

Shire of Merredin Audit Committee Meeting 1:00pm Monday, 11 December 2023



1. Official Opening

The President acknowledged the Traditional Owners of the land on which we meet today, and paid his respects to Elders past, present and emerging. The President then welcomed those in attendance and declared the meeting open at 1:01pm.

2. Record of Attendance / Apologies and Leave of Absence

Councillors:

Cr M McKenzie President

Cr R Manning Deputy President

Cr B Anderson Cr D Crook Cr M Simmonds

Staff:

L Boehme A/CEO
C Brindley-Mullen EMS&C
M Wyatt EO

Apologies: L Clack, CEO

Approved Leave of Absence:

3. Public Question Time

Nil

4. Disclosure of Interest

Nil

CARRIED 5/0

5. Confirmation of Minutes of the Previous Meeting 5.1 Audit Committee Meeting held on 15 November 2023 Attachment 5.1A Voting Requirements Simple Majority Absolute Majority Resolution Moved: Cr Manning Seconded: Cr McKenzie That the minutes of the Audit Committee Meeting held on 15 November 2023 be confirmed as a true and accurate record of proceedings.

For: Cr M McKenzie, Cr R Manning, Cr B Anderson, Cr D Crook, Cr M Simmonds

Against: Nil

6. Officer's Reports

6.1 2022/23 Financial Management Review (FMR) Report

Corporate Services



Responsible Officer:	Leah Boehme, EMCS	
Author:	As above	
Legislation:	Local Government Act 1995	
Legisiation.	Local Government (Audit) Regulations 1996	
File Reference:	Nil	
Disclosure of Interest:	Nil	
	Attachment 6.1A – 2022/23 Financial Management Review	
Attachments:	Report – Shire of Merredin	
	Attachment 6.1B – Managements Comments	
Purpose of Report		

Executive Decision	Legislative Requirement

To review and accept the Shire of Merredin (the Shire) Financial Management Review (FMR) Report, as provided by Moore Australia (Moore).

Background

Section 17 of the *Local Government (Audit) Regulations 1996* states:

- "17. CEO to review certain systems and procedures
 - (1) The CEO is to review the appropriateness and effectiveness of a local government's systems and procedures in relation to
 - (a) risk management; and
 - (b) internal control; and
 - (c) legislative compliance.
 - (2) The review may relate to any or all of the matters referred to in subregulation (1)(a), (b) and (c), but each of those matters is to be the subject of a review not less than once in every 3 financial years.
 - (3) The CEO is to report to the audit committee the results of that review."

Moore conducted the Financial Management Review of the Shire over a period that commenced at the end of September 2023. The report was received 1 December 2023 and

outlines items of note in relation to 1(b) above. Their report is presented as Attachment 6.1A, with comments from the Shire in response to the items highlighted in Attachment 6.1B.

Comment

The report outlines a number of findings as detailed in Attachment 6.1A. Attachment 6.2A provides managements responses to those findings.

An overview of the findings are listed below:

- Bank Reconciliations processes require review to ensure current practices are documented.
- End of Month checklist to be developed to ensure all processes are completed.
- Appropriate segregation of duties relating to processes for sundry debtors credit notes need to be developed.
- In future, the rates notices / newsletters need to contain a statement of objects and reasons for imposing differential rates, differential minimums and service charges.
- Key reconciliations should be completed prior to the finalisation of the monthly financial reports.
- Segregation of duties relating to procurement related activities need to be reviewed and documented.
- Two samples did not have accompanying purchase orders that could be produced.
- ABA banking files storage location to be reviewed to improve security.
- Monthly payroll reconciliations noted three imbalances, however these imbalances were reported at the time and records were maintained to support the reasons for the imbalances. It is suggested that these controls and practices are continued.
- Two staff members did not sign credit card agreements at the time of receiving their credit cards, however a process was implemented mid-last year that has ensured all card holders since have completed this agreement.
- Credit card reconciliations are not completed prior to the monthly funds direct debit being completed. The recommendation is for staff to check their statements earlier in the billing cycle.
- Fixed asset reconciliations are delayed until the sign off of the annual financials each year, the reviewers suggest that attention be drawn to this in the monthly statement of financial activity.
- A review of the asset register to ensure depreciation details match key accounting information requirements. Ensure updates to the asset register include review and authorisation by an independent officer.
- Regular review of cost reallocations to ensure accuracy and so that administration costs are not being incorrectly capitalised.

- Review of activity based costings to support calculation of rates being applied. Procedures to be developed to ensure regular review and monitoring of these costs.
- The Annual Report requires a statement relating to the process of applying for information under the *Freedom of Information Act 1992*.
- The link to the payment listing attachment from the January 2023 Ordinary Council Meeting is not working on the Shire's website. The payment listing is required by legislation to be published with the meeting minutes.
- Written procedures are required for the reconciliation of borrowings.
- Timely reconciliation of stock (including fuel) is required and controls need to be established.
- Documentation of controls relating to general journal procedures are required. This should include regular audit trails being completed to ensure now unauthorised journals have been completed.
- The investment register is not routinely reviewed by a more senior officer.
- An Information Communication Technology (ICT) Strategic Plan is required to be developed.
- The Business Continuity Plan requires routine testing to ensure validity.
- Update procedures to ensure the tender register includes all necessary information.
- The tender register on the Shire's website was not updated (2023/24 was not uploaded). This has been rectified.
- One primary return was not completed within the legislated timeframe. This was reported in the Shire's 2022 Compliance Audit Return at the March 2023 Audit Committee Meeting.
- Policy 3.5 Investment Policy requires review and updating. It is suggested that the review timeframe could be amended to align with organisational requirements.

As with the Reg 17 Review findings from December 2022, planned actions to address the FMR findings will be added to the quarterly Risk and Reg 17 Report, and progress on these actions will be reported to the Audit Committee and Council at regular intervals.

It should be noted, that some of the recommendations reflect older processes, which the Administration has already commenced improving as part of it's commitment to continuous improvement.

	Policy Implications
Nil	
	Statutory Implications

As per the Local Government Act 1995 and Local Government (Audit) Regulations 1996.

Strategic Implications

Ø Strategic Community Plan

Theme: 4. Communications and Leadership.

Service Area Objective: 4.2 - Decision Making.

4.2.2 – The Shire is progressive while exercising responsible stewardship of its built, natural and financial resources.

Priorities and Strategies

Nil

for Change:

Ø Corporate Business Plan

Theme: Communication and Leadership

Priority: Nil

Sustainability Implications

Ø Strategic Resource Plan

Nil

Risk Implications

Council would be contravening the *Local Government Act 1995* and the *Local Government (Audit) Regulations 1996* if this item was not considered by the Audit Committee and Council.

Financial Implications

Nil

	Voting Requiren	Voting Requirements	
Sim	ple Majority	Absolute Majority	
	Resolution		
Moved:	Cr Crook	Seconded: Cr Anderson	

That the Audit Committee:

- 1. RECEIVE the 2022/23 Financial Management Review Report for the Shire of Merredin, as presented in Attachment 6.1A;
- 2. NOTES the Shire of Merredin response to the Financial Management Review Report findings, as presented in Attachment 6.1B; and
- 3. RECOMMEND Council ENDORSE the 2022/23 Financial Management Review Report for the Shire of Merredin, as presented in Attachment 6.1A.

CARRIED 5/0

For: Cr M McKenzie, Cr R Manning, Cr B Anderson, Cr D Crook, Cr M Simmonds

Against: Nil

83278



Financial Management Review Report

Shire of Merredin



Contents

1.0	Engagement Overview	1
2.0	Review Summary	2
3.0	Methodology and Framework	3
4.0	Framework Design	4
5.0	Review Result	5
6.0	Other Matters	21
Append	dix A – Improvements Identified	22

1.0 Engagement Overview

1.1 Scope of Services

The Shire of Merredin (Shire) engaged Moore Australia to undertake an examination of financial management systems to highlight the appropriateness and effectiveness of these systems and procedures, as required by *Local Government (Financial Management) Regulations* 1996 Regulation 5(2)(c).

A risk based assessment of financial management systems was undertaken by examination of the following three key areas of financial management systems:

- · Financial management framework;
- · Implementation of financial management framework; and
- Evaluation of financial management

The objective of this engagement is to assist the Chief Executive Officer (CEO) of the Shire of Merredin to discharge responsibilities in respect to Regulation 5(2)(c) of the *Local Government (Financial Management)* Regulations 1996 (as amended).

Operations of a regional local government are complex and involve a number of people making decisions across a large number of areas of operations. The Shire of Merredin is highly reliant on a small team of senior decision makers to govern its operations whilst trying to ensure sound financial management through internal controls.



2.0 Review Summary

2.1 Financial Management System

The Shire has a number of financial management system controls to cover the wide variety of operations undertaken. Council has responsibility for the adoption of the annual budget and annual report, review of the monthly statement of financial activity and review of the monthly list of payments. Responsibility for the financial management of the Shire rests with the CEO, as detailed under the *Local Government (Financial Management) Regulations 1996* Regulation 5(1).

Internal controls relating to financial management systems are of critical importance to operations and should provide a risk-based approach to financial management. Controls include but are not limited to appropriate segregation of duties, engagement of experienced and qualified staff, documented procedures and effective monitoring for adherence to documented procedures. Inherent limitations will always be present in internal control frameworks and routine review and regular updates may assist to ensure control environments are suitable.

2.1.1 Appropriateness

Considering the size, resources, variety of operations and the context in which the Shire operates, documented internal control procedures relating to financial management systems, are considered largely appropriate as a means of maintaining a high level of control over the financial management of the Shire. Our assessment as to the appropriateness is subject to identified weaknesses being addressed, and provided internal control procedures are routinely and consistently applied.

Weaknesses were identified with current controls and procedures, these are explained within Section 5.0 of this report.

2.1.2 Effectiveness

Considering the results of other elements of financial management systems and processes where documented and routinely tested, the current practices undertaken by the Shire of Merredin may be considered generally effective. Our assessment as to effectiveness is subject to the implementation of the improvements highlighted in this report.

Whilst generally considered effective, weaknesses were identified where financial management controls are not considered effective. These are explained within Section 5.0 of this report.

2.1.3 Improvements

Details of recommended improvements to the current financial management, procedures and systems for the Shire are set out at Section 5.0 of this report.

A summary of improvements listed by prioritisation and planned action is provided at Appendix A.



3.0 Methodology and Framework

3.1 Review Methodology – Financial Management Review

In performing this consulting service, we examined documented policies / procedures, undertook walkthroughs of key systems and procedures and performed limited risk based detailed testing procedures to identify weaknesses in the financial management system and report to the CEO on the appropriateness and effectiveness of the control environment within the Shire, as required by regulation 5(2)(c) of the Local Government (Financial Management) Regulations 1996.

Our procedures for the Financial Management Review encompassed the following areas of the Shire's financial systems including, but not necessarily limited to:

- Collection of money owed;
- Custody and security of money and investments held;
- Rates;
- Maintenance and security of financial records;
- · Accounting and controls for revenue and expenses;
- Accounting and controls for assets and liabilities;
- Accounting and controls for trust transactions;
- Authorisation of purchases;
- Authorisation of payments;
- Borrowings;
- Maintenance and processing of payroll;
- Stock controls and costing records;
- Record keeping for financial records;
- · Preparation of budgets and budget reviews; and
- Preparation of financial reports.

Our procedures and approach have been developed over a number of years taking into account our extensive local government background and seeks to examine both financial systems and procedures in use.

The consulting services to assist the CEO to undertake the financial management review does not examine systems and procedures which are non-financial in nature and did not specifically test for legislative breaches, fraud or error.

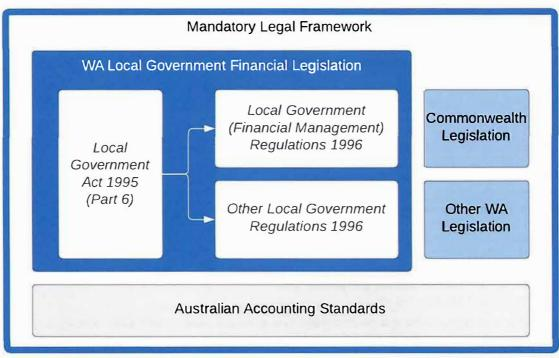
Matters examined in respect of financial management systems review are detailed in Section 5.3, and where opportunities for improvement were identified, these are also reported within this section of the report.

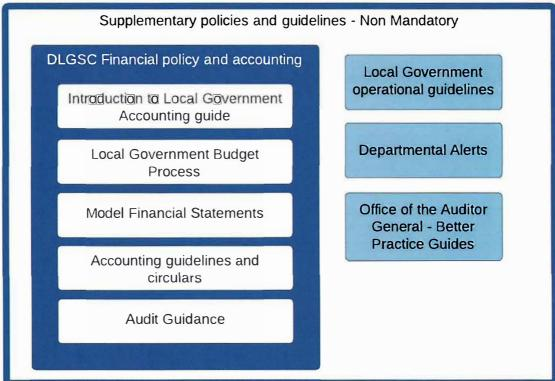


4.0 Framework Design

4.1 Financial Management Framework

The Financial Management Framework within which the financial management of WA local governments occur, is reflected in the diagram below.







5.0 Review Result

5.1 Review Context - Shire of Merredin

Understanding the external and internal context in which the Shire operates, relevant to financial management, risk, the internal control environment and its legislative compliance obligations, as it seeks to achieve its overall strategic objectives is important to the review of the related systems and procedures.

The external and internal environmental influences identified during the review are set out below:

External Influences	Internal Influences
Increasing community expectations in relation to service levels and delivery.	The objectives and strategies contained in the current Strategic Community Plan.
Rapid changes in information technology, changing the service delivery environment.	The timing and actions contained in the current Corporate Business Plan.
Increased compliance requirements due to government policy and legislation.	Organisational size, structure, activities and location.
Cost shifting by the Federal and State governments.	Human resourcing levels and staff retention.
Demand for resourcing due to potential expansion in service delivery.	The financial capacity of the Shire.
Reducing external funding for infrastructure and operations.	Maintenance of corporate records.
Increasing risk of cyber attack resulting in compromised or lost data.	Allocation of resources to achieve strategic outcomes.
Mitigating bush fire threat.	
Global economic instability.	

5.2 Local Government Internal Financial Management Framework

In seeking to comply with the financial management framework the Shire has the following plans, policies, processes and procedures.

- Strategic plans;
- · Council policies;
- Operational plans;
- · Operational procedures;
- Planning and budgeting process;
- Financial reporting process;
- Human resource management; and
- ICT management and controls.

Each of these were examined for their appropriateness and effectiveness in the financial management of the Shire.



5.3 Financial Management System Review

Each of the systems examined are detailed in the table below with a description of the procedures undertaken.

System		Description	Matters identified
1.	Bank reconciliations	Examination of procedures and review of maintenance and management practices undertaken by staff.	Weaknesses were identified with bank reconciliations relating to the municipal account. Whilst bank reconciliations are routinely performed and independently reviewed, municipal account reconciliations are performed through the Enterprise Resource Planning (ERP) system and manual reconciliation systems are utilised for reserve and trust accounts. Our testing noted documentation for manual bank reconciliations include municipal account details which are not updated each month, as reliance is placed on the ERP bank reconciliation for municipal accounts. This results in inaccuracy of the information recorded in the manual reconciliation documents in that they do not agree to the general ledger, but are still signed as being true and correct. Bank reconciliations are a key control and any untimely, inaccurate, or non-reconciled bank accounts are considered a high risk to an organisation.
			Review systems and processes for the timely and accurate completion and review of bank reconciliations to reflect current practices for each bank account. Maintain current practices evidencing timing, independent preparation and review of bank reconciliations.
2.	Trust funds	Examination of trust funds to determine proper accountability in the Shire's financial management system and compliance with regulatory requirements.	No matters noted.
3.	Receipts and receivables	Examination of end of day banking procedures to determine if they were adequate in ensuring cash collection is being recorded and allocated properly to the general ledger. The receivables	During limited testing we identified an instance where the debtors reconciliation was not completed and signed prior to completion of the monthly financial report.
		system including raising of invoices was also reviewed with limited testing in respect to allocation/posting.	Improvement: Develop checklists and procedures to demonstrate appropriate controls and reviews are in place when preparing monthly financial reports to assist with accuracy of information being presented for Council consideration.



System	Description	Matters identified
Receipts and receivables (continued)		We observed limited formalised processes and weaknesses in controls in relation to the raising of credit notes for sundry debtors. Where a single individual is responsible for or involved in multiple stages of various processes, there is an increased risk and opportunity for error or misconduct.
		Improvement:
		Appropriate segregation of duties relating to processes for sundry debtors credit notes should exist. If circumstances prevent the full segregation of duties, then procedures and conditions should exist to demonstrate alternate controls in place to reduce associated risks.
4. Rates	The Shire's rating procedures were examined to determine if they were adequate in ensuring rates were being imposed or raised correctly. This also included inspection of the rate record, rate notices, instalment notices, valuation reconciliations and general ledger. We randomly selected and tested rate notices which included:	The 2022-23 rate notice and the 2022-23 information accompanying the rate notice did not include a brief statement of the objects/reasons for imposing differential rates, differential minimums and service charges as required by the <i>Local Government (Financial Management)</i> Regulations 1996.
	sighting the notices;	Improvement:
	 re-performing the calculations; ascertaining whether the valuations applied agree to Landgate's valuation roll/report and rates per dollar imposed are as per adopted budget; 	Ensure future rate notices and accompanying information bulletin contain a statement of the objects and reasons for the imposition of general rates as required by Local Government (Financial Management) Regulations 1996 regulation 56.
	 ensuring the rate system is properly updated; and 	
	 checking proper posting to the general ledger. 	



System Description Matters identified

 Purchases, payments and payables (including purchase orders) Random selection of payment transactions to determine whether purchases were authorised/budgeted and payments were supported, certified/authorised and correctly allocated. The Shire's purchases, payments and payables system was also examined to determine if adequate controls were in place in ensuring liabilities are properly recorded and payments are properly controlled.

We are aware of many incidents of payment scams/frauds within the local government industry during recent years. As a consequence of this activity, we have had a specific focus on the controls around the changes to supplier details within the EFT payment system.

The month end reconciliation of the detailed payables listing to the general ledger was not dated in one instance and in two instances the reconciliation was dated after the monthly financial report had been completed.

Improvement:

Policies and procedures should require for completion of key reconciliations prior to completion of the monthly financial report.

Controls relating to the approval of purchase orders may be inadequate, whereby permissions for the authorisation/approval of purchase orders may not be appropriately segregated.

Improvement:

Appropriate segregation of duties relating to the requisitioning, receipting of goods and services, approval and authorisation of procurement related activities should exist. If circumstances prevent the full segregation of duties, then procedures and conditions within the delegation should exist to demonstrate alternate controls in place to reduce associated risks.

Two instances were identified during testing of a small sample of payments where the purchase order was not available for our inspection for goods received and paid for.

Improvement:

All procurement of goods and/or services should be undertaken in accordance with legislative requirements, the adopted purchasing policy and approved procedures. Provide training for procurement officers to help ensure they understand procurement procedures and the importance of following them.



System Description Matters identified

Payroll

A sample of employees were randomly We noted access to the ABA file from the selected from different pay runs and detailed testing of each employee's pay was performed to help ensure:

We noted access to the ABA file from the time of generation to the time of upload to the bank is not adequately restricted, with limited verification process undertaken to

- the employee existed;
- the correct rate of pay was used:
- non-statutory deduction authorities are on hand;
- timesheets were properly completed and authorised;
- hours worked were properly authorised; and
- allocations were reasonable and correctly posted.

The Shire's payroll system was also reviewed to determine if adequate controls were in place to help ensure wages and salaries are properly processed and payments are properly controlled.

We noted access to the ABA file from the time of generation to the time of upload to the bank is not adequately restricted, with a limited verification process undertaken to ensure the ABA file is unmodified when uploaded to the bank. This presents a risk where fraudulent manipulation of the ABA file may occur.

Improvement:

Improve controls to minimise the risk of electronic banking details being fraudulently manipulated through secure storage of ABA banking files. Controls should exist to restrict access to these files, and to detect and prevent any unauthorised changes being made.

Review of monthly payroll reconciliations noted imbalances between the payroll module and salaries and wages control account in August 2022, September 2022 and November 2022.

Improvement:

Controls were in place to detect these occurrences, which was also reported as soon as the issue was noted. Records were maintained to support the reasons for imbalances and remedial action. These controls and practices are strongly encouraged to continue.



Matters identified System **Description**

Corporate transaction card procedures

A review of the Shire's corporate transaction card procedures was performed to determine if adequate controls were in place. We randomly selected and tested credit card transactions to determine whether they are legitimate and usual in the context of the Shire's operations. This included:

- sighting tax invoices;
- ascertaining whether the transaction is for bona fide Shire business; and
- determining whether Shire's policy.

Agreements for all credit and transaction card holders were not available for our review. Management representations indicate these are in place for all recent and new card holders but historically have not been required.

Improvement:

Ensure agreements are signed by all credit and transaction card holders, including all current cardholders who have not previously signed an agreement, setting out cardholder responsibilities and legal obligations when using Shire credit and transaction cards.

transactions are in line with the Credit card reconciliations are not required to be completed prior to the monthly direct debit being deducted from the Shire's bank account. This may delay the detection of unauthorised or erroneous transactions by staff responsible for processing transactions.

Improvement:

Update procedures to require cardholders to review and certify expenses incurred on their credit and / or transactions cards each month, prior to monthly direct debits occurring from the Shire's bank account. These should subsequently be reviewed by an independent, more senior member of staff.



System

Description

Matters identified

 Fixed assets (including depreciation, acquisition, and disposal of property) The fixed assets system including controls over acquisition and disposal of assets, updating of the fixed assets register, depreciation of fixed assets and reconciliation of the fixed assets register to the general ledger was examined. A sample of asset additions and disposals were judgmentally selected, and testing performed to ensure:

- the tax invoices existed;
- correct posting to the general ledger;
- fixed assets register was promptly updated; and
- classification of assets was correct.

In addition, a random sample of assets were judgmentally selected and testing performed to ensure the depreciation rates used are in line with the Shire's key accounting information requirements.

Review of monthly reconciliations between the general ledger and the fixed asset register available for our review highlighted reconciliations relating July 2022 to December 2022 were not undertaken until February 2023. We acknowledge management's position of not rolling over the fixed asset module until completion of and sign off of the 2021-22 annual audit.

Improvement:

As fixed asset expenditure is one of the largest expenditure items it is important to ensure controls in relation to this expenditure are kept up to date. Where system related issues prevent standard controls being implemented, alternative controls should be developed and implemented. Should transactions such as disposal of assets or charging of depreciation not be undertaken and these have a material impact on the monthly statement of financial activity, we suggest attention be drawn to the issue within the monthly report.

Our testing noted instances where assets were not being depreciated in accordance with budgeted key accounting information requirements.

Improvement:

Undertake a review of and update the asset register to ensure asset depreciation details correlate with the Shire's key accounting information requirements. Improve procedures and controls for updating the asset register, including review and authorisation by an independent officer.



Sy	stem	Description	Matters identified
9.	Cost and administration allocation	The Shire's cost and administration allocation system was examined to determine if indirect costs have been properly reallocated to various jobs/programs. This included review of the allocation basis and rates used to ensure they are appropriate and regularly reviewed.	We note administration overheads are allocated into public works overheads. Whilst this is generally acceptable, the on allocation of the public works overheads to capital projects results in the capitalisation of administration overheads. AASB 116 Property, plant and equipment does not allow for the inclusion of administration costs as part of the cost of property, plant of equipment.
			Improvement:
			Routine reviews of cost reallocations should be undertaken to ensure cost reallocations are appropriate and administrations costs are not being indirectly capitalised as property, plant and equipment.
			We note administration overheads, plant

capital projects.

Undertake a review of activity based costings to support calculation of rates being applied. Implement procedures to routinely review and monitor cost reallocations and document any reasons for under or over allocations.

operating costs and public works overheads were all under-allocated during the period reviewed. These under allocations may result in significant over expenditure on



System	Description	Matters identified
SVSIGIII	Describiion	waners ideniilled

10. Financial reports controls

financial report and monthly financial reports were reviewed for compliance with legislative requirements.

The format of the annual report, annual The 2021-22 annual report has omitted some information required by legislation. The State Records Act 2000 requires the annual report to provide information relating to:

- The efficiency and effectiveness of the organisation's record keeping systems is evaluated not less than once every 5 years;
- The organisation conducts a record keeping training program;
- The efficiency and effectiveness of the record keeping training program is reviewed from time to time; and
- The organisation induction program addresses employee roles and responsibilities in regard to their compliance with the organisation's record keeping plan.

A copy of the auditors report is also required by section 5.53 (2) (h) of the Local Government Act 1995 to be included within the annual report.

It was also noted the annual report refers to FOI applications received in the reporting period (0) but does not include a statement relating to the process to apply for information under the Freedom of Information Act 1992.

Improvement:

Ensure future annual reports include all information required by legislation.

The monthly list of payments paid by delegated authority for January 2023 was presented to Council for consideration, but was not published in the minutes of the meeting as required by legislation.

Improvement:

Update systems and controls to ensure the list of payments paid by delegated authority, is included the published minutes of Council meetings as required by legislation.



Sys	stem	Description	Matters identified
11.	Budget and budget review	The 2022-23 budget document and documents surrounding budget adoption were reviewed to ensure compliance with regulatory requirements.	No matters noted.
12.	Borrowings	Reconciliation of borrowings to the WATC loan schedules were examined.	Procedures for the reconciliation of borrowings are not formalised and are generally only performed annually for end of year financial reporting.
			Improvement:
			Implement procedures to ensure the loan balances are routinely reconciled. This is particularly important in preparation of the Annual Budget, to ensure loan repayments are budgeted for appropriately.
13.	Inventory	Inventory reconciliations and stock take procedures were examined.	A manual correction to stock was required during the period under review to allocate a stock imbalance. The reconciliation of physical stock to the general ledger is performed annually, which does not appear to be adequate to detect instances where stock may be allocated inappropriately or erroneously. Periodic and routine stocktakes should be performed along with a reconciliation process to monitor usage.
			Improvement: A risk based review should be undertaken to determine the frequency of required stocktakes and reconciliations for stock on hand. Timely reconciliation of stock and fuel usage and monitoring of fuel usage per vehicle is an important control to help minimise fuel shrinkage and any issues or potential misuse with stock allocations in a timely manner. Where system issues impacting controls are identified, alternative controls should be established. Progression of the implementation of preventative measures to assist with the review of security and access to stock held is encouraged.



	ALC:		NO 11 11 11 11 11 11 11 11 11 11 11 11 11
Sys	stem	Description	Matters identified
14.	General journals	Random selection of general journals to determine whether journals were supported and certified/authorised. The Shire's general journal system was also examined to determine if adequate controls were in place to ensure journals are properly recorded and controlled.	Although we noted some informal controls in place, there are limited documented internal control procedures for general journals. No general audit trail is currently produced to ensure no unauthorised journals have been posted.
			Improvement:
			Document internal controls to ensure journal requests initiated are reviewed and approved / authorised prior to posting by an appropriate officer, the practice of independent review is consistently maintained, and evidence of review routinely applied. A monthly journal audit trail report should be produced and independently reviewed and confirmed to previously approved journals, prior to preparation of the monthly statement of financial activity.
15.	Investments	A review of cash investments to ensure appropriate controls are in place to monitor, record and manage the Shire investments.	An investment register was available for our review but does not evidence or support the register being routinely reviewed by a more senior officer independent of preparation of routine updates.
			Improvement: Recording the nature and location of all investments and related transactions is required by Regulation 19 (2) of the Local Government (Financial Management) Regulations 1996. Tracing of funds on maturity of investments is essential and record of where funds are transferred and who authorised the transfer should be maintained within the register. Maintaining
			printed copies of the investment register, reviewed and authorised by a senior manager, independent of the control of the investments, prevents subsequent amendment to the register.
16.	Insurance	An insurance process review is undertaken to ensure appropriate consideration of insurance coverage is undertaken.	No matters noted.
17.	Records	Record keeping systems are reviewed to ensure the capture, storage, monitoring and disposal of financial records are appropriate and regularly reviewed.	No matters noted.



System	Description	Matters identified
18. IT system	Review of IT systems, processes, and	An ICT Strategic Plan h

em Review of IT systems, processes, and procedures to ensure adequate mechanisms to monitor, manage, and test IT systems and controls that are critical to the Shire's financial management are in place.

An ICT Strategic Plan highlighting and addressing ICT risks and how they are to be addressed was not available for inspection.

Improvement:

Develop an ICT Strategic Plan, identifying and documenting key ICT risks, along with the treatments to reduce the risk to an acceptable level. Utilise the strategy to assist in considering the risks of utilising external IT providers, and to assist in developing a scope to articulate service level agreements for a range of IT services to be potentially issued to different providers. Consider implementation of routine review and verification of skills, competencies, qualifications and experience for IT service providers.

A Business Continuity Plan was prepared in 2018 and reviewed in September 2023 however there was no evidence of the plan being tested to ensure its validity. The overall plan requires biennial testing / review, which may be not be frequent enough to maintain currency in the application of the plan.

Improvement:

Test the revised Business Continuity Plan to ensure its validity, including validity of any documented key business continuity risks along with the treatments. Ensure risk treatments are consolidated with overarching risk management activities.



System Description Matters identified

Statutory Registers Review of relevant statutory registers which are related to financial management systems and controls. The tender interest, financial interest and delegations registers for compliance with relevant legislation.

Inspection of the tender register noted it was not compliant with some requirements of the Local Government (Functions and General) Regulations 1996 as it did not record all detail required by regulation 16 & 17

Improvement:

Update procedures to ensure the tender register is maintained to record details for each invitation to tender as provided by Regulation 16 & 17 of the Local Government (Functions and General) Regulations 1996. Where tenders are cancelled or not awarded the tender register should be updated and maintained accordingly.

At the time of our review, an up to date version of the tender register had not been published on the official local government website as required by regulation 17 of the Local Government (Functions and General) Regulations 1996.

Improvement:

Publish the tender register on the official local government website as required by legislation.

In the course of our review, we noted a primary return had not been completed by a relevant person within the period required by legislation. This was identified by management through completion of the annual compliance audit return.

Improvement:

Ensure systems and procedures are in place to obtain all returns required under the *Local Government Act 1995* and within required timeframes. Procedures should provide to undertake necessary actions to rectify and report non compliances as required by legislation.

20. Policy review

Selected Shire financial management policies are reviewed for appropriateness and effectiveness in ensuring compliance with relevant legislation and appropriateness in providing strategic direction.

Investment Policy 3.5 requires an annual review on the suitability and compliance of the policy reported to Council. We did not observe evidence of this occurring.

Improvement:

Ensure processes and systems are in place for the review of policy 3.5 and all policies in line with policy requirements. Alternatively amend the review timeframe to align with organisational requirements.



System	Description	Matters identified

Policy Review (continued)

Purchasing Policy 3.12 includes a supplier order of priority within the policy to be applied when undertaking purchasing activities, which does not adequately consider risks, probity and good governance. These principles should apply when undertaking procurement activities, including consideration toward obtaining competitive quotations through testing the

market based on individual circumstances

for all purchases.

The policy also makes reference to prequalified suppliers and instances where prequalified suppliers are to be given priority for purchasing activities which may cause confusion for users of the policy. The Shire do not have a separate policy relating to pre-qualified suppliers, and entering into such an arrangement may not comply with legislation.

Purchasing requirements for procurement of goods or services in accordance with the exemptions under Local Government (Functions and General) Regulations 1996 Regulation 11(2), are not consistent within the policy. The CEO is required to ensure controls exist for all purchases including those made using these exemptions. It is noted the practice of testing the market through sourcing multiple quotations when using the exemptions is often occurring, and the policy should be updated to reflect the expectation and requirement, regardless of whether the quotations are being sought from pre-qualified suppliers, exempt providers or other suppliers.

Authorisation for a sole source of supply arrangement considered under the policy is not defined, and system requirements to evidence market testing are not sufficiently detailed in the policy.



System	Description	Matters identified
Policy Review (continued)	riew Improvement:	
		Credit Card Policy 3.22 does not provide for controls for purchases made with transaction cards other than credit cards, eg. fuel cards, store cards etc. and does not require user agreements to be established setting out cardholder responsibilities and obligations.
		Improvement: Consider review of policy 3.22 to encompass a broader title and scope for corporate transaction cards (including credit cards, fuel cards, debit cards etc.). Procedures should be in place to support the policy, procurement systems and robust controls prior to payment being deducted for corporate transaction cards.



System	Description	Matters identified
OA2 IGH		waners identified

Policy Review (continued)

We noted some policies relating to asset accounting are formalised as Council policies (e.g. Policy 3.20 & 3.31). Formalisation of policies relating to asset accounting may result in a conflict with the Australian Accounting Standards. To avoid conflict with the standards and legislation, the policy should not include legislative and standards requirements and should enhance these requirements or provide a policy decision where an accounting standard allows a policy choice.

Improvement:

To avoid conflict with the standards and legislation the policy should not include legislative and standards requirements and should enhance these requirements or provide a policy decision where an accounting standard allows a policy choice. Consider rescinding the policy and adopt accounting policies / key accounting information annually within the Annual Statutory budget.

Some policies contain specific detail relating to legislation and other external references. This practice may result in conflict between the policy and legislation or guidance in the instance of a change in legislation, guidance, or other external references.

Improvement:

Update policies to remove specific and / or detailed references to legislation and other external references to assist with appropriate alignment and consistency in Council policies is maintained.

We noted some policies which may include detail considered to be operational in nature. Council policies are not necessarily intended to provide direction on how different operational functions are to be executed as these are the responsibility of the CEO.

Improvement:

Review and update policies to consider the appropriate separation of the roles of the council and the CEO. Any review and update of policies to articulate the strategic direction of Council, particularly where legislation does not provide such direction.



6.0 Other Matters

Disclaimer

Since the service provided in terms of this engagement comprise an advisory engagement and is not an assurance engagement, we are not required to verify the reliability, accuracy or completeness of the information provided to us by management in undertaking the consulting engagement. Accordingly, we do not express an audit opinion or a review conclusion to convey assurance for the service/s performed within our report.

Moore Australia (WA), a Perth based partnership of trusts ("the firm"), carries on business separately and independently from other Moore Australia member firms around Australia and Moore Global firms worldwide.

Sole Recourse

Services provided under this engagement are between the Shire of Merredin and Moore Australia (WA) Pty Ltd. Throughout this document, a reference to Moore Australia refers to Moore Australia (WA) Pty Ltd trading as agent ABN 99 433 544 961. The relationship is solely with Moore Australia (WA) Pty Ltd in respect of our appointment as professional advisors.

Moore Australia (WA) Pty Ltd is an independent member of the Moore Global Network Limited network. Neither the other member firms nor the correspondent firms of the network nor Moore Global Network Limited is responsible or accepts liability for the work or advice which Moore Australia (WA) Pty Ltd provides to its clients and in signing and returning the Engagement Letter you acknowledge and accepted that such other member and correspondent firms and Moore Global Network Limited do not owe you any duty in relation to the work or advice which we will from time to time provide to you or are required to provide to you and agree to hold such firms harmless from any actions, claims, suits, proceeding or damages which may arise from the services provided pursuant to this letter.

Liability limited by a scheme approved under Professional Standards Legislation.

Copyright

© Moore Australia (WA) Pty Ltd

All rights reserved.

This work is subject to the Copyright Act 1968 which permits fair dealing for study, research, news reporting, criticism or review. Selected passages, tables or diagrams may be reproduced for such purposes provided acknowledgement of the source is included.

Any report, plan, presentation or document prepared and/or spreadsheet supplied will be prepared solely for the purpose set out in the proposal scope and is not to be used for any other purpose or distributed to any other party without Moore Australia (WA) prior consent. Any reliance placed by a third party on the report is that party's responsibility.

Document control

Version: 1 Status: Final

Document Date: 1 December 2023



System	Improvement	Planned / Prioritised Action Required
Bank Reconciliations	Review systems and processes for the timely and accurate completion and review of bank reconciliations to reflect current practices for each bank account. Maintain current practices evidencing timing, independent preparation and review of bank reconciliations.	Prioritised
Receipts and receivables	Develop checklists and procedures to demonstrate appropriate controls and reviews are in place when preparing monthly financial reports to assist with accuracy of information being presented for Council consideration.	Planned
	Appropriate segregation of duties relating to processes for sundry debtors credit notes should exist. If circumstances prevent the full segregation of duties, then procedures and conditions should exist to demonstrate alternate controls in place to reduce associated risks.	Prioritised
4. Rates	Develop checklists and procedures to demonstrate appropriate controls and reviews are in place when preparing monthly financial reports to assist with accuracy of information being presented for Council consideration.	Planned
Purchases, payments and	Policies and procedures should require for completion of key reconciliations prior to completion of the monthly financial report.	Planned
payables (including purchase orders)	Appropriate segregation of duties re ating to the requisitioning, receipting of goods and services, approval and authorisation of procurement related activities should exist. If circumstances prevent the full segregation of duties, then procedures and conditions within the delegation should exist to demonstrate alternate controls in place to reduce associated risks.	Prioritised
	All procurement of goods and/or services should be undertaken in accordance with legislative requirements, the adopted purchasing policy and approved procedures. Provide training for procurement officers to help ensure they understand procurement procedures and the importance of following them.	Prioritised
6. Payroll	Improve controls to minimise the risk of electronic banking details being fraudulently manipulated through secure storage of ABA banking files. Controls should exist to restrict access to these files, and to detect and prevent any unauthorised changes being made.	Prioritised
	Controls were in place to detect these occurrences, which was also reported as soon as the issue was noted. Records were maintained to support the reasons for imbalances and remedial action. These controls and practices are strongly encouraged to continue.	Planned
7. Corporate transaction card procedures	Ensure agreements are signed by all credit and transaction card holders, including all current cardholders who have not previously signed an agreement, setting out cardholder responsibilities and legal obligations when using Shire credit and transaction cards.	Planned
	Update procedures to require cardholders to review and certify expenses incurred on their credit and / or transactions cards each month, prior to monthly direct debits occurring from the Shire's bank account. These should subsequently be reviewed by an independent, more senior member of staff.	Planned



System	Improvement	Planned / Prioritised Action Required
(including depreciation, acquisition,	As fixed asset expenditure is one of the largest expenditure items it is important to ensure controls in relation to this expenditure are kept up to date. Where system related issues prevent standard controls being implemented, alternative controls should be developed and implemented. Should transactions such as disposal of assets or charging of depreciation not be undertaken and these have a material impact on the monthly statement of financial activity, we suggest attention be drawn to the issue within the monthly report.	Planned
	Undertake a review of and update the asset register to ensure asset depreciation details correlate with the Shire's key accounting information requirements. Improve procedures and controls for updating the asset register, including review and authorisation by an independent officer.	Prioritised
9. Cost and administration allocation	Routine reviews of cost reallocations should be undertaken to ensure cost reallocations are appropriate and administrations costs are not being indirectly capitalised as property, plant and equipment.	Planned
	Undertake a review of activity based costings to support calculation of rates being applied. Implement procedures to routinely review and monitor cost reallocations and document any reasons for under or over allocations.	Prioritised
10. Financial reports	Ensure future annual reports include all information required by legislation.	Planned
controls	Update systems and controls to ensure the list of payments paid by delegated authority, is included the published minutes of Council meetings as required by legislation.	Planned
12. Borrowings	Implement procedures to ensure the loan balances are routinely reconciled. This is particularly important in preparation of the Annual Budget, to ensure loan repayments are budgeted for appropriately.	Planned
13. Inventory	A risk based review should be undertaken to determine the frequency of required stocktakes and reconciliations for stock on hand. Timely reconciliation of stock and fuel usage and monitoring of fuel usage per vehicle is an important control to help minimise fuel shrinkage and any issues or potential misuse with stock allocations in a timely manner. Where system issues impacting controls are identified, alternative controls should be established. Progression of the implementation of preventative measures to assist with the review of security and access to stock held is encouraged.	Prioritised
14. General journals	Document internal controls to ensure journal requests initiated are reviewed and approved / authorised prior to posting by an appropriate officer, the practice of independent review is consistently maintained, and evidence of review routinely applied. A monthly journal audit trail report should be produced and independently reviewed and confirmed to previously approved journals, prior to preparation of the monthly statement of financial activity.	Prioritised



System	Improvement	Planned / Prioritised Action Required
15. Investments	Recording the nature and location of all investments and related transactions is required by Regulation 19 (2) of the <i>Local Government (Financial Management) Regulations 1996.</i> Tracing of funds on maturity of investments is essential and record of where funds are transferred and who authorised the transfer should be maintained within the register. Maintaining printed copies of the investment register, reviewed and authorised by a senior manager, independent of the control of the investments, prevents subsequent amendment to the register.	Planned
18. IT system	Develop an ICT Strategic Plan, identifying and documenting key ICT risks, along with the treatments to reduce the risk to an acceptable level. Utilise the strategy to assist in considering the risks of utilising external IT providers, and to assist in developing a scope to articulate service level agreements for a range of IT services to be potentially issued to different providers. Consider implementation of routine review and verification of skills, competencies, qualifications and experience for IT service providers.	Planned
	Test the revised Business Continuity Plan to ensure its validity, including validity of any documented key business continuity risks along with the treatments. Ensure risk treatments are consolidated with overarching risk management activities.	Planned
19. Statutory registers	Update procedures to ensure the tender register is maintained to record details for each invitation to tender as provided by Regulation 16 & 17 of the <i>Local Government (Functions and General)</i> Regulations 1996. Where tenders are cancelled or not awarded the tender register should be updated and maintained accordingly.	Planned
	Publish the tender register on the official local government website as required by legislation.	Planned
	Ensure systems and procedures are in place to obtain all returns required under the <i>Local Government Act 1995</i> and within required timeframes. Procedures should provide to undertake necessary actions to rectify and report non compliances as required by legislation.	Planned
20. Policy review	Ensure processes and systems are in place for the review of policy 3.5 and all policies in line with policy requirements. Alternatively amend the review timeframe to align with organisational requirements.	Planned
	Amend Policy 3.12 to provide the following:	Prioritised
	 Amend purchasing requirements for procurement of goods or services to be consistent regardless of where the quotations are being sought from, including those made under the exemptions under Local Government (Functions and General) Regulations 1996 Regulation 11(2); 	
	 Remove the supplier order of priority; and Require CEO approval under sole source of supply arrangements, and to reference the risks and control environment where considering these arrangements. 	



System	Improvement	Planned / Prioritised Action Required
20. Policy review (continued)	Consider review of policy 3.22 to encompass a broader title and scope for corporate transaction cards (including credit cards, fuel cards, debit cards etc.). Procedures should be in place to support the policy, procurement systems and robust controls prior to payment being deducted for corporate transaction cards.	Planned
	To avoid conflict with the standards and legislation the policy should not include legislative and standards requirements and should enhance these requirements or provide a policy decision where an accounting standard allows a policy choice. Consider rescinding the policy and adopt accounting policies / key accounting information annually within the Annual Statutory budget.	Planned
	Update policies to remove specific and / or detailed references to legislation and other external references to assist with appropriate alignment and consistency in Council policies is maintained.	Planned
	Review and update policies to consider the appropriate separation of the roles of the council and the CEO. Any review and update of policies to articulate the strategic direction of Council, particularly where legislation does not provide such direction.	Planned



CONTACT US

Level 15, 2 The Esplanade, Perth WA 6000

T 08 9225 5355

F 08 9225 6181

E localgov-wa@moore-australia.com.au

www.moore-australia.com.au



Financial Management Review 2023/24

Responses highlighted blue in the table below show completed actions.

Management Response

Bank Reconciliations processes require review to	The Shire is aware that documented processes and procedures are required for all aspects of the
ensure current practices are documented.	finance system, these are being developed on an ongoing basis.
End of Month checklist to be developed to ensure	The End of Month Checklist has been developed, however is not being used regularly. This will
all processes are completed.	become part of the usual end of month process, with the EMCS to sign off each month. Some
	additional items will also be added to deal with items raised in the FMR relating to end of month
	procedures.
Appropriate segregation of duties relating to	A new process was implemented upon receiving draft feedback on the FMR. All credit notes must
processes for sundry debtors credit notes need to	now be requested by either an Exec Manager or the CEO with an explanation as to why the credit
be developed.	note is required. This will be formalised in a written document moving forward.
In future, the rates notices/ newsletters need to	As part of the move to digital rates being offered to ratepayers from the 24/25 financial year, the
contain a statement of objects and reasons for	rear page of the rates notice has been reviewed with some additional information provided. The
imposing differential rates, differential minimums	rates newsletter will also be updated to contain the information outlined by Moore prior to being
and service charges.	sent out.
Key reconciliations should be completed prior to	This will be added to the End of Month Checklist moving forward to ensure completion and sign off
the finalisation of the monthly financial reports.	occurs each month within the required timeframe.
Segregation of duties relating to procurement	The finance team are currently reviewing processes around purchasing and developing a
related activities need to be reviewed and	recommendation for processes moving forward. This has been ongoing for a number of months and
documented.	has included seeking advice from other local governments on what options are available. The
	current process has not been flagged by the auditors as presenting any issues.
Two samples did not have accompanying purchase	One of these samples was the monthly payment of the Belgravia Leisure management fee. We had
orders (PO) that could be produced.	previously been advised by the auditors that a PO was not required for these ongoing monthly
	contract payments. The second was related to road construction and appears to be an anomaly.
ABA banking files storage location to be reviewed	Though the current location is locked to only a handful of staff, it has been recommended that no
to improve security.	more than three or four staff have access. This will be implemented prior to the next pay period.
Monthly payroll reconciliations noted three	The current controls will be documented to ensure their continuation. The finance team will
imbalances, however these imbalances were	endeavour to have any imbalances rectified prior to the next pay run occurring.
reported at the time and records were maintained	
to support the reasons for the imbalances. It is	

suggested that these controls and practices are continued.	
Two staff members did not sign credit card agreements at the time of receiving their credit cards, however a process was implemented midlast year that has ensured all card holders since have completed this agreement.	There was previously no credit card agreement for staff to sign when there were issued with their credit cards, at the time this was highlighted this was rectified and staff receiving their cards since then have signed the agreement and been added to the register.
Credit card reconciliations are not completed prior to the monthly funds direct debit being completed. The recommendation is for staff to check their statements earlier in the billing cycle.	The EMCS will check credit card statements when pulling through creditor/ payroll batches each week and check any suspicious looking transactions with the respective executive. A work instruction for this will be developed.
Fixed asset reconciliations are delayed until the sign off of the annual financials each year, the reviewers suggest that attention be drawn to this in the monthly statement of financial activity.	A comment will be included in the monthly statement of financial activity for months prior to the completion of the Fixed Asset Reconciliations until the sign off of the Annual Financial Report.
A review of the asset register to ensure depreciation details match key accounting information requirements. Ensure updates to the asset register include review and authorisation by an independent officer.	An annual process will be implemented as part of the End of Year Checklist to review the asset register and ensure depreciation rates match to the accounting information requirements and any changes required are reviewed and authorised by the EMCS.
Regular review of cost reallocations to ensure accuracy and so that administration costs are not being incorrectly capitalised.	A review will be undertaken to review cost allocations prior to the 2024/2025 budget adoption. This review will be added to the Budget Checklist to ensure it is undertaken annually as part of the budget process.
Review of activity based costings to support calculation of rates being applied. Procedures to be developed to ensure regular review and monitoring of these costs.	A review of activity based costing will be undertaken prior to the 2024/2025 budget adoption. This review will be added to the Budget Checklist to ensure it is undertaken annually as part of the budget process. These costs will also be monitored and added to the End of Month Checklist.
The Annual Report requires a statement relating to the process of applying for information under the Freedom of Information Act.	This information has been included in the draft 22/23 Shire of Merredin Annual Report.
The link to the payment listing attachment from the January 2023 Ordinary Council Meeting is not working on the Shire's website. The payment listing is required by legislation to be published with the meeting minutes.	The Governance team will investigate the possible options for dealing with minute attachments in future to ensure they are all available on the website as required.

Written procedures are required for the reconciliation of borrowings. Timely reconciliation of stock (including fuel) is required and controls need to be established. Documentation of controls relating to general journal procedures are required. This should include regular audit trails being completed to ensure now unauthorised journals have been completed.	A work instruction will be developed and this will be added to the End of Month Checklist moving forward to ensure completion and sign off occurs each month within the required timeframe. This issue has already been identified through the risk register and processes are beginning to be developed. The printing and review of audit trails will be added to the end of month checklist moving forward to ensure completion and sign off occurs each month. A written procedure will also be drafted to outline the processes required.
The investment register is not routinely reviewed by a more senior officer.	Currently the Shire do not have any active investments, with all funds being in the form of cash and held with our Bank. Moving forward the "cash" register which is completed will be added to the End of Month Checklist to ensure sign off occurs each month.
An ICT Strategic Plan is required to be developed.	This has been identified as part of the 22/23 Annual Financial Audit and will be developed in the coming 12 months.
The Business Continuity Plan requires routine testing to ensure validity.	Desktop testing of the Business Continuity Plan will be scheduled prior to the end of the financial year.
Update procedures to ensure the tender register includes all necessary information.	An update of procedures will be undertaken to ensure the tender register includes all necessary information.
The tender register on the Shire's website was not updated (23/24 was not uploaded). This has been rectified.	The website has been updated to include the 23/24 tender register, as per requirements.
One primary return was not completed within the legislated timeframe. This was reported in the Shire's 2022 Compliance Audit Return at the March 2023 Audit Committee meeting.	All 23/24 Primary and Annual Returns were completed by the due date.
Policy 3.5 - Investment Policy requires review and updating. It is suggested that the review timeframe could be amended to align with organisational requirements.	This policy, along with a number of others, will be reviewed in the coming months.

6.2 Shire of Merredin Annual Report 2022/23

Corporate Services



Responsible Officer:	Leah Boehme, EMCS
Author:	As above
Legislation:	Local Government Act 1995
File Reference:	Nil
Disclosure of Interest:	Nil
Attachments:	Attachment 6.2A - Annual Report for the Shire of Merredin 2022/23.

	Purpose of Report	
Executiv	e Decision	Legislative Requirement

To review and accept the Shire of Merredin Annual Report 2022/23 and set the date for the Annual Electors Meeting.

Background

Section 5.53 of the Local Government Act 1995 (the Act) states:

- (1) The local government is to prepare an annual report for each financial year. Section 5.54 of the Act states:
 - (1) Subject to subsection (2), the annual report for a financial year is to be accepted* by the local government no later than 31 December after that financial year.

As the audited financials for 2022/23 have been adopted, the Annual Report can now be finalised and a date for the Annual Electors Meeting can be set.

Comment

Local governments are required to adopt the Annual Report prior to 31 December each year and conduct an Annual Electors Meeting (AEM) no more than 56 days after adopting that report.

Considering the above legislative timeline, if the 2022/23 Annual Report is adopted at Council's 4 December 2023 meeting, the AEM must be held on or prior to Monday, 29 January 2024.

It is therefore proposed to conduct the AEM on the evening of Council's January 2024 meeting (Tuesday, 23 January 2024).

Policy Implications

Nil

Statutory Implications

As per the Local Government Act 1995.

Division 5 — Annual reports and planning

5.53. Annual reports

- (1) The local government is to prepare an annual report for each financial year.
- (2) The annual report is to contain
 - (a) a report from the mayor or president; and
 - (b) a report from the CEO; and
 - [(c), (d) deleted]
 - (e) an overview of the plan for the future of the district made in accordance with section 5.56, including major initiatives that are proposed to commence or to continue in the next financial year; and
 - (f) the financial report for the financial year; and
 - (g) such information as may be prescribed in relation to the payments made to employees; and
 - (h) the auditor's report prepared under section 7.9(1) or 7.12AD(1) for the financial year; and
 - (ha) a matter on which a report must be made under section 29(2) of the *Disability Services Act 1993*; and
 - (hb) details of entries made under section 5.121 during the financial year in the register of complaints, including
 - the number of complaints recorded in the register of complaints;
 and
 - (ii) how the recorded complaints were dealt with; and
 - (iii) any other details that the regulations may require; and
 - (i) such other information as may be prescribed.

[Section 5.53 amended: No. 44 of 1999 s. 28(3); No. 49 of 2004 s. 42(4) and (5); No. 1 of 2007 s. 6; No. 5 of 2017 s. 7(1).]

5.54. Acceptance of annual reports

(1) Subject to subsection (2), the annual report for a financial year is to be accepted* by the local government no later than 31 December after that financial year.

- * Absolute majority required.
- (2) If the auditor's report is not available in time for the annual report for a financial year to be accepted by 31 December after that financial year, the annual report is to be accepted by the local government no later than 2 months after the auditor's report becomes available.

[Section 5.54 amended: No. 49 of 2004 s. 49.]

5.55. Notice of annual reports

The CEO is to give local public notice of the availability of the annual report as soon as practicable after the report has been accepted by the local government.

5.55A. Publication of annual reports

The CEO is to publish the annual report on the local government's official website within 14 days after the report has been accepted by the local government.

[Section 5.55A inserted: No. 5 of 2017 s. 8.]

Strategic Implications

Ø Strategic Community Plan

Theme: 4. Communications and Leadership.

Service Area Objective: 4.2 - Decision Making.

4.2.2 – The Shire is progressive while exercising responsible stewardship of its built, natural and financial resources.

Priorities and Strategies

for Change:

Nil

Ø Corporate Business Plan

Theme: Communication and Leadership

Priority: Nil

Sustainability Implications

Ø Strategic Resource Plan

Nil

Risk Implications

Council would be contravening the *Local Government Act 1995* if this item was not considered by the Audit Committee and Council.

Financial Implications

Nil

	Voting Requireme	ents
Sim	ple Majority	Absolute Majority
	Resolution	
Moved:	Cr Anderson	Seconded: Cr McKenzie

That the Audit Committee:

- 1. RECEIVE the draft Shire of Merredin Annual Report 2022/23, presented as Attachment 6.2A;
- RECOMMEND Council ADOPT the Shire of Merredin Annual Report 2022/23 (Attachment 6.2A), subject to design amendments, and AUTHORISE the Chief Executive Officer to approve any minor changes that may be required before the document is finalised for publishing; and
- 3. RECOMMEND to Council that it resolves to hold its Annual General Meeting of Electors on Tuesday 23 January 2024, commencing at 6.00pm in the Council Chambers.

CARRIED 5/0

For: Cr M McKenzie, Cr R Manning, Cr B Anderson, Cr D Crook, Cr M Simmonds

Against: Nil

83279

ANNUAL REPORT 2022/23



Acknowledgement of Country

The Shire of Merredin would like to acknowledge the Traditional Owners of the land on which the Shire stands today, and pay our respects to their Elders past, present and emerging.

We acknowledge their continued connection and care for country, of the land and waters around Merredin, and the ongoing contribution they make to this region.

Our Community Vision

"Merredin is the commercial and cultural heart of the eastern wheatbelt region. A place people are proud to call home and where visitors are always welcome"

PAGE 1

SHIRE PRESIDENT'S MESSAGE

PAGE 3

CEO'S REPORT

PAGE 13

4 YEAR SUMMARY

PAGE 16

STRATEGIC COMMUNITY PLAN

PAGE 41

DIRECTORATE UPDATES

PAGE 72

FINANCIAL REPORT



CONTENTS

	1
CHIEF EXECUTIVE OFFICER'S REPORT	3
OUR COUNCILLORS	5
COUNCILLOR ATTENDANCE & DIVERSITY	6
OUR SHIRE & OUR VALUES	7
FACT FILE	8
EXECUTIVE MANAGEMENT	9
OUR ORGANISATIONAL STRUCTURE	10
OUR AWARDS	11
4 YEAR SUMMARY STATISTICS	13
2022/23 BUDGET & PROJECT HIGHLIGHTS	14
OUR STRATEGIC DIRECTION	16
COMMUNITY AND CULTURE	17
ECONOMY AND GROWTH	17 21
ECONOMY AND GROWTH ENVIRONMENT AND SUSTAINABILITY	
ECONOMY AND GROWTH	21
ECONOMY AND GROWTH ENVIRONMENT AND SUSTAINABILITY	21 25
ECONOMY AND GROWTH ENVIRONMENT AND SUSTAINABILITY COMMUNICATION AND LEADERSHIP	21 25 29
ECONOMY AND GROWTH ENVIRONMENT AND SUSTAINABILITY COMMUNICATION AND LEADERSHIP PLACES AND SPACES	21 25 29 33
ECONOMY AND GROWTH ENVIRONMENT AND SUSTAINABILITY COMMUNICATION AND LEADERSHIP PLACES AND SPACES TRANSPORT AND NETWORKS	21 25 29 33 37
ECONOMY AND GROWTH ENVIRONMENT AND SUSTAINABILITY COMMUNICATION AND LEADERSHIP PLACES AND SPACES TRANSPORT AND NETWORKS COMMUNITY SERVICES	21 25 29 33 37 41
ECONOMY AND GROWTH ENVIRONMENT AND SUSTAINABILITY COMMUNICATION AND LEADERSHIP PLACES AND SPACES TRANSPORT AND NETWORKS COMMUNITY SERVICES DEVELOPMENT SERVICES	21 25 29 33 37 41 53
ECONOMY AND GROWTH ENVIRONMENT AND SUSTAINABILITY COMMUNICATION AND LEADERSHIP PLACES AND SPACES TRANSPORT AND NETWORKS COMMUNITY SERVICES DEVELOPMENT SERVICES ENGINEERING SERVICES	21 25 29 33 37 41 53 59

Where to find this Report

Copies of this report can be obtained in the following ways:

- person: Collect a hard сору from the Shire Administration Office or Library
- Online: www.merredin.wa.gov.au
- Email: admin@merredin.wa.gov.au

Comments and Feedback

Council and Shire officers are keen for any feedback you may have on the Annual Report. Feedback can be in writing and dropped off at any Shire venue, phoned through to the Shire Admin Building on (08) 9041 1611 or emailed to the Shire via admin@merredin.wa.gov.au

SHIRE PRESIDENT'S MESSAGE

On behalf of the Shire of Merredin (the Shire) Council, it is my pleasure to present the Annual Report for the 2022/23 reporting period. It has been a busy year for the Shire Council, actively engaging in planning for the CBD Redevelopment and advocating for the Shire and its key projects.



Pioneer Park

Merredin's Pioneer Park was officially re-opened on 28 October 2023, following a staged \$1.8 million redevelopment which began in May 2022. Pioneer Park is an iconic part of Merredin, and I am pleased to be able to welcome the community back to the space. Completion of all compacted gravel surfaces, concrete, asphalt and feature lighting highlighting the water tower and bronze statues, as well as feature leaf imprints from local Salmon Gum and Coolibah trees have provided the park with a vital boost for tourism to the area and in turn stimulated the local economy.

Council Adopts Corporate Business Plan

The new Corporate Business Plan 2022/23 -2025/2026 (CBP) was adopted during the Ordinary Council Meeting held on Tuesday, 27 June 2023. This plan shows the steps the Shire will take towards achieving the vision Council Community have set for the Shire of Merredin by describing our priorities, and the projects, initiatives and services the Shire will deliver over the next four years.

These initiatives are thoughtfully detailed within the CBP, aiming to fulfill our promises to the community and make tangible progress towards their aspirations.

Merredin Regional Community and Leisure Centre Service

Extensive community consultation was undertaken during the year with users of the MRCLC, to review the operations of the service, and to set service levels into the future. The review and subsequent tender process were then considered at a later Council meeting (outside of the reporting period), where after in-depth discussions on the future of the facility, Council resolved to decline all tender submissions received and instructed the Chief Executive Officer to bring the MRCLC facility back under the management of the Shire.

The community involvement and participation in the review meant that Council had a strong basis for the decision, and I look forward to reporting on the progress of the in-house service in next years' report.

Ward and Representation Review

In July 2022, the Hon John Carey MLA, Minister for Local Government, advised of the next steps in the reform process which included the requirements for local governments to conduct a Ward and Representation Review, and to reduce the number of elected members based on population.

In response, the Shire of Merredin commenced a review in December 2022. As part of this, a Discussion Paper was released to the public for a consultation period of seven weeks in which community input was sought regarding the preferred number of elected members and communities of interest, while comments regarding ward systems were also invited.

On consideration of the submissions received during the consultation period, Council endorsed the number of elected members be reduced from 9 to 7, while also maintaining a no ward structure. The Shire submitted a report to the Local Government Advisory Board detailing the findings from the review, which was accepted. This resulted in a reduction in councillor numbers to be implemented over the next two election cycles in 2023 and 2025.

IPWEA WA Excellence Awards

The Institute of Public Works Engineering Australasia (IPWEA) WA Excellence Awards showcase high calibre projects from local government and public works sectors that demonstrate excellence in engineering and innovative practices. On Friday, 10 March 2023 the Shire of Merredin won three awards at the annual awards night including Excellence in Innovation Award (Regional) for the Standalone Reuse Water Irrigation System - Merredin Cemetery, a Best Public Works Project less than \$2M (Regional) Highly Commended Award for the Pioneer Park Revitalisation, and the Emerging Young Leader Award which was presented to the Shire's

Executive Manager Engineering Services of the time, Lindon Mellor. Read more about these projects on page 11.

This was a fantastic achievement for the Shire's Engineering team who consistently demonstrate a hard work ethic, show a drive for innovation and sustainability, and are committed to delivering projects of a high standard for the Merredin community.

Closing Comments

I would like to thank my fellow Councillors and the Shire's dedicated staff members for their outstanding work and dedication to the Shire during the 2022/23 reporting period. We have ensured essential services have continued for our community and we have an exciting year ahead delivering our key projects, including the remainder of the CBD Redevelopment.

I look forward to continuing to work closely with our community to ensure we are achieving our goals and paving the way for the future generations to come.

Mark McKenzie

Shire President

CEO REPORT

The Shire of Merredin is proud to present its annual report for the financial year to 30 June 2023. This report outlines our financial and operational performance for the year against the key projects, goals, and priorities of our Strategic Community Plan (SCP), as well as the annual financials.



The Local Government Act 1995 requires local governments to produce an annual report by 31 December each year.

Our report is an important way we can inform key stakeholders about our achievements and challenges, as well as our plans for the coming year. We hope this report helps you understand our operations and celebrate our achievements for Merredin.

In particular, I am thrilled that the audited financial statements and associated findings from the Office of the Auditor General show a clean financial audit finding for the year. This shows a significant improvement from the findings of 2021/22, and is the culmination of several years of work within the organisation to improve our financial practices, and processes across the board to reflect contemporary practices and continuous improvement.

During the year, the Administration worked closely with Council on the development of the Corporate Business Plan, to plan for the future. Our focus was to define the services provided by the Shire and the resources needed to ensure their continued delivery in the future, while also outlining the major and strategic projects currently in the pipeline that will help us realise the community vision.

Due to the lingering effects of the COVID-19 pandemic on supply and labour, during the year the

Shire focussed on developing a pipeline of infrastructure projects, to set us up to deliver substantial capital works, and improvements to our services in the next two years.

Over the past 18 months, the global economic climate has undergone substantial change in the aftermath of the COVID-19 pandemic and the associated macroeconomic shocks, constraining supply chains and therefore the Shire's ability to deliver capital projects in particular. The changes in the economic environment meant that had we continued with our previously scoped and funded capital delivery, we would have been underresourced for these projects.

Instead, our focus was to re-scope many of our projects, while planning to deliver grant-funded capital projects which are time sensitive. Where capital works or other programs have not yet been funded or identified for municipal funding, the Shire has focused on planning and design, rather than project execution to have projects shovel ready for the 2023/24 financial year.

We have also focussed our efforts in 2022/23 into securing grant funding for the shortfall on key projects, rather than de-scoping the works.

This has meant much of 2022/23 has been spent in review and design, particularly for the Shire's CBD Redevelopment Project. This substantial commitment will be tendered and constructed in

2023/24, and see the final pieces of the development delivered for the community.

The grant-funded capital works program which has been prioritised for delivery over the next few years is significant. The Shire's CBD Redevelopment Project has an estimated construction cost of \$8.4m in the next budget year, and our capital works associated with our roads program has more than tripled.

During the year we also focussed on the following:

- ▶ Internal governance improvements for the organisation, with improvements in our financial sustainability, compliance, and regulatory requirements;
- ▶ A focus on reviewing and planning for our recreation services and associated assets:
- ▶ Our CBD Redevelopment Project is a significant capital commitment. This projects inception in 2022 saw the successful completion of Pioneer Park, which included a new car park, recreation areas and landscaping. Our attention has since been redirected towards the construction of a vibrant town centre precinct and the revitalisation of Apex Park. It is expected that the construction of these will commence in early 2024;
- ► An extensive roads renewal and sealing program, leveraging off grant funded programs to improve our road network:
- ► A series of sustainability projects of regional significance across both water and waste management; and
- ▶ Commencement of a Local Planning Scheme review, the first step of an overall approach to support business and economic development in the Shire.

Closing Comments

I would like to thank my fellow team members who have adapted to a challenging financial environment for our service delivery, and risen to meet the challenges of staff shortages in the past 12 months. I am very proud of their commitment to our community and work towards the long-term outcomes Council and Community have set as their vision, during another challenging year.

I would also like to thank our community for their support.

Lisa Clack

Chief Executive Officer

ELECTED MEMBERS

As at 30 June 2023



SHIRE PRESIDENT Cr Mark McKenzie

Term expires 2023 crmckenzie@merredin.wa.gov.au



DEPUTY SHIRE PRESIDENT

Cr Donna Crook

Term expires 2025 crcrook@merredin.wa.gov.au



Cr Ross Billing

Term expires 2023 crbilling@merredin.wa.gov.au



Cr Julie Flockart

Term expires 2025 crflockart@merredin.wa.gov.au



Cr Renee Manning

Term expires 2023 crmanning@merredin.wa.gov.au



Cr Romolo Patroni

Term expires 2025 crpatroni@merredin.wa.gov.ay



Cr Megan Simmonds

Term expires 2025 crsimmonds@merredin.wa.gov.au



Cr Phil Van Der Merwe

Term expires 2023 crvandermerwe@merredin.wa.gov.au

ELECTED MEMBER ATTENDANCE

For the period 1 July 2022 - 30 June 2023

Member	Ordinary Council Meetings	Special Council Meetings	Audit Committee Meetings	Annual Electors Meetings
	12 Held	9 Held	5 Held	2 Held
Cr Mark McKenzie	12	9	5	2
Cr Donna Crook	11	6	5	2
Cr Leah Boehme*	1	1	1	0
Cr Ross Billing	11	9	1	2
Cr Julie Flockart	10	8	5	2
Cr Renee Manning	10	8	4	2
Cr Romolo Patroni	11	9	5	2
Cr Megan Simmonds	12	9	2	2
Cr Van Der Merwe	10	8	0	2

^{*} Denotes outgoing Councillor

ELECTED MEMBER DIVERSITY

As at 30 June 2023

Councillor Profile	Age	M	F	Aboriginal or Torres Straight Islander	Country of Birth	Language Spoken
Between 18—25	35 - 35	-	i i			\$ 2 - J
Between 26—34						
Between 35—44	4	2	2	No	Australia	English
Between 45—54	1	1		No	Australia	English
Between 55—64	3		3	No	Australia	English
65+	1	1		No	Australia	English

OUR SHIRE

The Shire of Merredin (the Shire) is a local government area situated 262km east of Perth in the Eastern Wheatbelt of Western Australia. The Shire spans 3,296km² and includes the towns of Merredin, Hines Hill, Burracoppin, and Muntadgin, and the localities of Goomarin, Korbel, Nangeenan, Nokanning, South Burracoppin, Tandegin, Norpa, and Nukarni.

With a population of approximately 3,232, Merredin acts a major commercial retail hub for the Central and Eastern Wheatbelt, serving the industrial needs of surrounding shires and is a base for a range of government agencies and services.

The Shire is an area with high employment and extensive community involvement, that is well connected with around 2,250 vehicles travelling along Great Eastern Highway past the town each day. Merredin is also serviced daily by the Transwa Prospector Train, making it convenient to find by road and rail.

Agriculture is the region's primary industry, with Merredin being the regional receival point for Co-operative Bulk Handling (CBH). Grain production is a large part of the community with wheat, barley,

and canola being the main crops planted. Sheep farming is also a viable industry in the area.

The Shire of Merredin is home to the Collgar Wind Farm; a \$750 million project that has seen the establishment of the largest single stage wind farm in the Southern Hemisphere. Other attractions include Merredin Peak and Tamma Parkland where there are bush walking trails and rock walls. The remains of many military installations from the town's role as a line of defence during World War II, along with Wildflowers and Granite Rock sites are other popular attractions. Cummins Theatre and other historical buildings in Merredin offer a fascinating glimpse into the growth development of the area.

OUR VALUES



Integrity - Act in an honest, open and accountable manner in all of our activities ensuring they are equitable and socially just.



Participation - Provide genuine opportunities for informed community participation in decision making in a framework of local democracy.



Service - Be sensitive and responsive to the needs and aspirations of our community and focusing on customer satisfaction and value for money.



Learning - Continue learning from training, our actions and experiences, and continually seeking better and more innovative ways of doing things.



Valuing People - Value the contribution the people inside and outside the organisation make to the achievement of the Shire's vision.



Commitment - Ensure our actions serve the people of Merredin and their long-term interests.



Sustainability - Have a global perspective and ensure our actions minimise the impact on the environment and the resources available for future generations.

FACT FILE

Estimated Population

Ratable Properties

2,629 3,536

Towns Localities

2,012 Electors (



95.9% **Employment Rate**

36.3% aged under 29

27.1% aged over 60

Identify as Aboriginal or **Torres Straight** Islander

Total Area

565 km sealed roads

866 km unsealed roads

pathways

Swimming

4 Educational Facilities

2 Museums

Languages used at home

Malayalam

Median Resident Age

Playgrounds

,632 Dwellings

0.98 Population Density

37.9%

Population aged over 15 that hold educational qualifications

per week

Median Rental Price

400 Families

561

Teenagers

370

Children

Average Household Size



Average Rainfall

Italian

9_{mls}

English Shona

species of wildflower **Fuel Stations**

Filipino/Tagalog

Grocery Stores

Library

Playgroups

Median weekly household income

22.1%

of the population reported doing some form of voluntary work

\$180,000

Median House Price

\$ 319,157,000

Gross Regional Product

Unemployment

Rate

Daycare

Statistics sourced from: Merredin's idcommunity profile on profile.id.com.au | 2021 Census | WEROC

OUR EXECUTIVE MANAGEMENT

As at 30 June 2023

The Shire's current organisational structure comprises of five directorates, each overseen by an Executive position. Each Executive Manager is responsible for providing accountable and ethical leadership, and strategic management for the organisation, while also ensuring the Shire's operations in their respective directorates are efficient and effective.



Chief Executive Officer—Lisa Clack

The CEO's role is to provide overall strategic direction, leadership, governance, economic development, media and communications, advocacy, and coordination of the Shire's day-to-day operation.

Executive Manager Strategy & Community—Codi Brindley-Mullen

The EMSC plays a pivotal role in formulating and implementing strategic initiatives to address community needs and achieve organisational goals. This involves overseeing recreational, emergency, library, and visitor services, as well as arts and culture.



Executive Manager Corporate Services—Leah Boehme

The EMCS is responsible for managing essential administrative functions such as finance, human resources, CCTV, records management, and information technology, to ensure the smooth operation of the organisation.

Executive Manager Development Services—Peter Zenni

The EMDS plays a key role in overseeing and facilitating urban planning, zoning, and development activities within the community, including managing land-use policies, coordinating development applications, and ensuring compliance with regulations.





Executive Manager Engineering Services — Lindon Mellor

The EMES is tasked with directing and supervising the planning, design, and implementation of infrastructure projects such as roads, utilities, and public facilities, as well as the management of natural resources, waste, water, and assets.

OUR ORGANISATION

As at 30 June 2023

Chief Executive Officer

Executive Manager Community & Culture

Manager Community & Culture

Coordinator Community
Development

Community & Facilities Officer (External Funding)

Emergency Services
Officer (Part-Time)

Library Manager

Library Officers x3 (Part-Time)

Central Wheatbelt Visitor Centre Manager

Tourism Officer (Part-Time)

Tourism Support Officer x2 (Casual)

MRCLC Manager (Contract)

Executive Manager Corporate Services

Manager Corporate Services

> Senior Finance Officer

> > Finance Officer

Admin Officer Corporate Services x2

> Customer Service Officer / DoT

> > HR Consultant (Contract)

Executive Officer

Governance Officer

Executive Manager Development Services

Environmental Health Officer

Ranger (Contract)

Building Maintenance Officer

Executive Manager Engineering Services

Manager of Projects

Rubbish Tip Attendant

> Student Engineer

Asset Management Officer

Mechanic

Town Maintenance Officer

Leading Hand Town Maintenance

Town Maintenance Officers x8

> Construction Supervisor

Leading Hand Construction

Plant Operators x4

Reticulation Officer

Media and Communications Officer

> Pool Manager

Lifeguards (Casual)

OUR AWARDS

The 2023 Institute of Public Works Engineering Australasia (IPWEA) WA Awards were held on Friday, 10 March 2023. The Shire had four finalists across three categories, including two nominees for the Young Emerging Leader award. The Shire of Merredin won three awards on the night, which were accepted on behalf of Council by Shire President Mark McKenzie and Chief Executive Officer, Lisa Clack.





Highly Commended — Best Public Works Project less than \$2M (Regional)

The Pioneer Park Revitalisation was the first stage of the CBD Redevelopment Project. The revitalisation of Pioneer Park included new car parking, recreation spaces, and landscaping which highlights the water tower heritage structure and the surrounding Railway and Military Museums.





Winner — Emerging Young Leader

Lindon Mellor, the Shire's Executive Manager Engineering Services, was nominated for the emerging leader award for his outstanding leadership in Local Government.





Winner — Excellence in Innovation (Regional)

This award was for the Reuse Water Irrigation System at the Merredin Cemetery, which included the design and installation of a standalone solar power irrigation system and storage tank for irrigating the Merredin Cemetery with stormwater / reuse water.





Gold Waterwise Aquatic Centre

The Merredin District Olympic Pool has retained Gold Waterwise Aquatic Centre status for 2022. This award is for demonstrating best practice water management in an aquatic centre.



4 YEAR SUMMARY STATISTICS

The following table encompasses the Shire of Merredin's performance across a number of areas, which are compared across the previous four financial years. Please note that *N/A denotes no available figure for the corresponding reporting period.

Shire of Merredin	2019/20	2020/21	2021/22	2022/23
Total Number of Rateable Properties	2379	2398	2441	2629
Minimum General Residential Rate	\$890	\$890	\$910	\$910
Rates Levied	\$4,268,263.69	\$4,329,412.62	\$4,570,226.33	\$4,850,489.57
Operating Revenue	*N/A	*N/A	\$7,974,339	\$8,069,569.23
Capital Works Program Expenditure - Roads	\$1,577,452.14	\$2,914,122.32	\$1,735,874.21	\$1,643,439.83
Roads Maintenance Expenditure	\$1,183,158.98	\$1,166,554.47	1,504,997.63	\$1,011,361.13
Expenditure on CBD	\$5,729.16	\$72,305.00	\$1,062,202.83	\$1,157,529.50
Footpath Maintenance Expenditure	\$158,000	\$209,000	\$177,556	\$90,838
Expenditure – Parks and Gardens	\$753,573.77	\$624,810.01	\$754,666.95	\$681,192.73
Full Time Equivalent Staff	42	37	41	44.99
Employment – Women %	46.9%	42.3%	42%	51%
Tenders, Tenders Awarded, and Corresponding Value	*N/A	8 Tenders 6 Awarded \$2,549,858.42	5 Tenders 3 Awarded \$2,044,062.41	2 Tenders 1 Awarded *N/A
Planning Applications Approved	18	29	34	23
Building Permits Approved	33	45	19	31
Value (\$) of Permits Approved	\$2,357,480	\$4,954,043	\$1,873,085	\$2,257,209.00
Community Support Provided	\$28,418	\$26,389	\$39,816	\$34,934
Waste – Tonnage Collected	1096.64	1131.95	1168.61	1143.4
Tones of Recycled Materials Taken	209.06	190.59	145.03	130.7
Dog and Cat Registrations	*N/A	153	271	296
Patrons at the Library	6997	6523	6548	5523
Visitors to the CWVC	6939	5626	6317	6447
Patrons at the Pool	15,584	16,908	16,774	15,093
Cummins Theatre Tickets Sold	3055	1606	1938	2283
Waste Water Reuse Volume (for irrigation)	76,755m ³	86,672m ³	86,844m³	71,000m ³
Number of Statutory Inspections	148	333	324	164
Department of Transport Transactions	6557	6937	6740	6616
Number of Council Resolutions	178	180	202	226

2022/23 BUDGET

How Your Money is Spent



How Services are Funded



Capital Expenditure



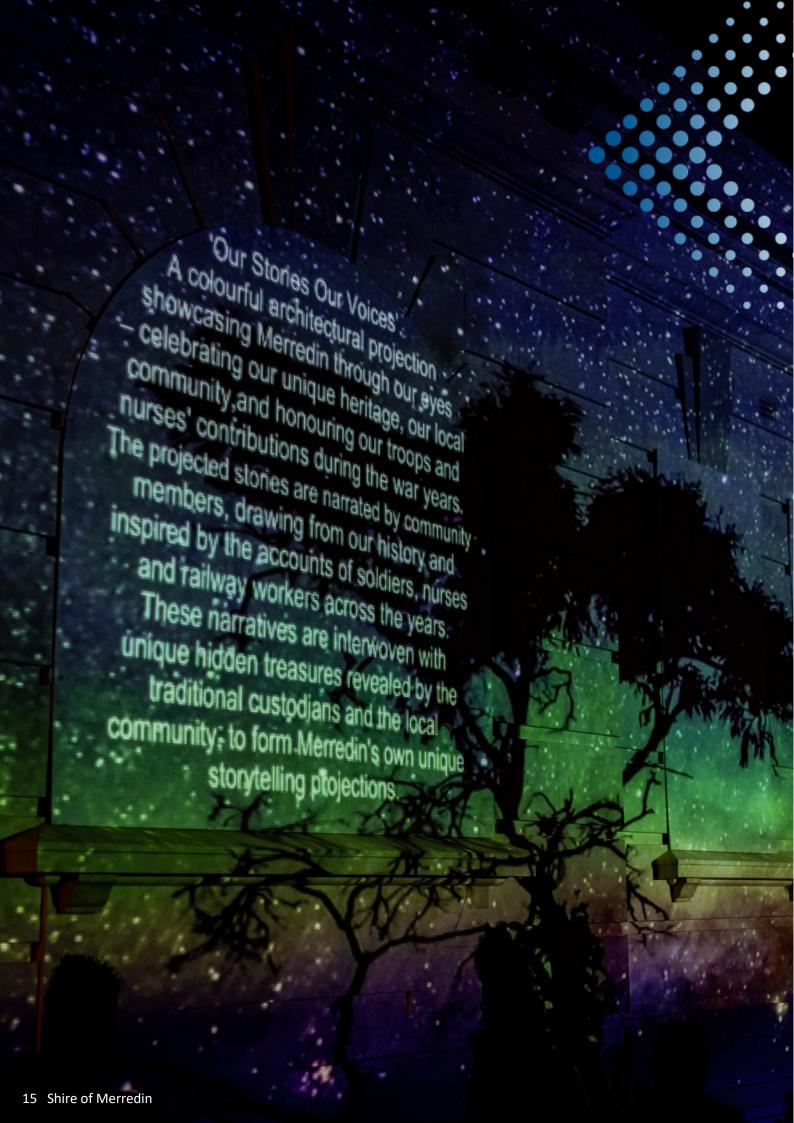
Non Operating Grants



PROJECT HIGHLIGHTS







OUR STRATEGIC DIRECTION

The overleaf pages provide an update on the Shire's progress towards the priorities and objectives in the Strategic Community Plan 2020 - 2030 (SCP), including highlights achieved in the 2022/23 reporting period, and significant activities planned for 2023/24.

What is the SCP?

The SCP is a long-term planning document that sets out the community's vision, aspirations for the future, and the key strategies we will need to focus on to achieve our aspirations. The SCP was developed in conjunction with the community and sets out the desired outcomes the Shire aims to achieve over a 10-year period. Included in the SCP are six key themes (shown left), each with a corresponding goal, objectives, and priorities.

2022/23 Overview

During the 2022/23 financial year, the Shire continued to deliver against many of the key theme areas of our SCP, which are outlined in the following pages.

These pages report not only on the progress towards the priority areas, but also activities completed to achieve objectives under each theme. Other data representing the Shire's services has also been reported. After a heavily impacted year from COVID in 2021/22, the 2022/23 financial year saw the Shire refocus on the development of a pipeline of capital projects, ready for delivery in 2023/24.

Additionally, a key focus for our community was the operational review of the Merredin Regional Community and Leisure Centre (MRCLC) which took a full 12 months of extensive consultation to review the service and determine the operational service levels for the future.

Overall during the reporting period, the Shire has made strong progress against the priorities within the plan, and is pleased to present this year's Annual Report.



Theme 1: Community & Culture

Merredin is rich in culture, arts, sport and community life. Everyone is safe. Everyone belongs.



Theme 2: Economy & Growth

Merredin thrives with a job-rich and multi-faceted economy, building on local strengths.



Theme 3: Environment & Sustainability

Merredin looks after the natural environment and minimises its carbon footprint.



Theme 4: Communication & Leadership

The Merredin community is highly engaged in planning and action for its future, with a well governed, forwardlooking, and proactive local government.



Theme 5: Environment & Sustainability

Merredin is an attractive regional town, with an inviting public realm.



Theme 6: Transport & Networks

Merredin is easy to get around for all and well-connected regionally, nationally and internationally for people and industry.



"Merredin is rich in culture, arts, sport and community life. Everyone is safe. Everyone belongs."

Theme 1 Priority Areas



- 1.1 Events, Art and Culture
- **1.2 Community Sports and Infrastructure**
- 1.3 Community Safety
- **1.4 Community Development**
- 1.5 Environmental Health
- 1.6 Merredin Regional Library

2022/23 Highlights





Community consultation on the operations of the MRCLC had high levels of active engagement, and resulted in a review of service levels which were reflective of the views and expectations of the community, sporting clubs and stakeholders.

Partnership with the Regional Universities program was implemented. Council entered into an agreement with Lumen, to be a location for the Wheatbelt Regional University, which is located within the Merredin Library site.





Implementation of a new Library Management System, to align with the State Library System and improve access to resources for Merredin residents.

Commencement of the redevelopment of the Central Wheatbelt Visitor Centre website, for improved content and functionality.

KEY PRIORITIES

Priority 1: Development of cultural life: infrastructure and spaces; activation; and celebration of Njaki Njaki Nyoongar culture

OBJECTIVE/S

1.1 Events, Arts and Culture

- A community that is engaged in a variety of inclusive events, arts and other cultural activities which enrich their community experience and increase their sense of belonging.
- 2. The Cummins Theatre is an accessible and inclusive cultural space, serving the needs of Merredin and other surrounding wheatbelt towns.

2022/23 UPDATE

- ▶ Over 40 events at Cummins Theatre and other community spaces were held during 2022/23, including Gala Night and the Merredin Twilight International Food Festival.
- ► Project management and implementation of a new library management system.
- ▶ Review of community grants funding scheme to improve the accessibility and ease of funding available to community groups, and support our vibrant community. This includes the development of a new quick grants scheme where applications can be made throughout the year, in addition to the annual grant funding rounds.
- ► Continued support of local artists with the annual Shire of Merredin Art Acquisition Prize.

Priority 2: Development of sport and recreation

OBJECTIVE/S

1.2 Community Sports and Infrastructure

 Sporting clubs are thriving in membership and volunteers, with an appropriate standard of facilities and other support services.

2022/23 UPDATE

- ▶ An operational review of the MRCLC was conducted during 2022/23, which included extensive community consultation and culminated in a report being presented to Council along with an understanding of agreed service levels.
- ▶ New basketball backboards were purchased for the outside courts at the MRCLC. These will be installed prior to the start of the 2023/24 Merredin Basketball Association season.
- ► An upgrade to parts of the pool infrastructure occurred during the off-season. This included repairs to the pool bowl and drainage system.

Priority 3: Community Safety

OBJECTIVE/S

1.3 Community Safety

1. The Shire, Local Emergency Services and wider community working together to prevent bushfires and other emergencies as well as being well placed to respond and recover in such events.

2022/23 UPDATE

- ► Merredin Bush Fire Brigades had 41 turns outs to 24 incidents.
- ► Merredin SES participated in deployments to the Kimberly and Eastern States.
- ▶ Development of a series of new policies to better protect volunteers and community.
- ► Improved coordination of the Local Emergency Management Committee including regular desktop exercising of arrangements.
- ► New equipment to improve safety and response effectiveness for volunteers, including thermal imaging cameras.

LOOKING FORWARD

- ► Council endorsement of an in-house model for the provision of recreation services at the MRCLC. As part of the implementation plan, an internal restructure will see the management of the Merredin District Olympic Swimming Pool move under the Manager of Recreation and Aquatics.
- ► Council have also invested in essential maintenance of the facility prior to reopening with an investment of around \$100,000 to undertake repairs and renewal during the changeover period.
- ▶ Implementation of the new Central Wheatbelt

- Visitor Centre website, and commencement of planning to move the Visitor Centre to a new location as part of the CBD redevelopment.
- ► Commence the development of a Strategic Recreation Master Plan and asset management planning for current sporting and recreation facilities within Merredin.
- ▶ Development of an Interpretation Plan for Merredin which will deliver wayfinding as part of the CBD redevelopment.



Theme 2 Focus Areas



- **2.1 Economic Development**
- 2.2 Tourism
- 2.3 CBD

2022/23 Highlights





Completion of the \$1.8m redevelopment of Pioneer Park, which saw at least 37 local businesses supported during the project, with an estimated value of \$250,000 in local spend.

Commencement of the Local Planning Scheme Review, which has identified a number of areas for change to create improved economic outcomes and opportunities for Merredin as a regional hub.



Advocacy for funding for significant capital projects across the CBD, and actively pursuing grant opportunities.

KEY PRIORITIES

Priority 1: Clearly articulate Merredin's identity and value proposition

OBJECTIVE/S

2.1 Economic Development

1. Merredin is well known by those not local to the area, as a great place to live, work and visit.

2022/23 UPDATE

- ▶ Design development for the revitalisation of Apex Park and the Merredin Town Centre progressed.
- ▶ Pioneer Park works completed, with formal opening ceremony held in October 2022.

Priority 2: Tourism product development, including cultural tourism

OBJECTIVE/S

2.2 Tourism

- 1. Visitors to the Shire are well serviced and accommodated, with opportunities that leverage our historic, cultural environmental and natural assets.
- 2. The Shire works closely with businesses and other community groups to actively support and develop visitor growth

2022/23 UPDATE

- ► Continued advocacy to the Public Transport Authority for funding for the conservation of the Merredin Railway Water Tower.
- ► Commencement of the development of a Merredin interpretation plan and wayfinding project to provide tourism and interpretive signage throughout the town that highlights different elements of Merredin's history.
- ▶ Planning for the relocation of the Central Wheatbelt Visitor Centre

Priority 3: Building on Merredin's strengths to expand the economy

OBJECTIVE/S

2.3 CBD

- The Merredin town centre is strengthened as a regional centre, serving the needs of the Merredin community and surrounding catchment.
- 2. Merredin has suitably located and sized land for various industrial opportunities that serve the productive needs within the Shire.

2022/23 UPDATE


- ► Continued promotion and support of local businesses through the Local Business Registry for the revitalisation associated with the CBD Redevelopment.
- ▶ A number of local businesses offering specialty trades, general labour, materials and accommodation were utilised during the construction works associated with Stage One of the CBD Redevelopment.
- ► Commencement of Local Planning Scheme Review, including identifying future land needs.

LOOKING FORWARD

- ▶ Procurement of the following works;
 CBD redevelopment (Town Centre),
 Redevelopment of Apex Park
 Refurbishment of the Merredin Water Tower
- ► Commissioning the Synergy EV 'Fast' Charging Station – allowing Merredin to become part of the EV fast charging network in WA.
- ► Completion of Stage 2 of the Merredin CBD Redevelopment with formal Opening Ceremony.

- ► Substantial progress on the Merredin-Narembeen Road as part of the Wheatbelt Secondary Freight Network, which is a critical economic enabler.
- ► Substantial progress on the Local Planning Scheme Review is expected to be achieved in the coming year.





Theme 3 Focus Areas



- 3.1 Environmental Management
- 3.2 Waste Management
- 3.3 Environmental Planning

2022/23 Highlights





Secured funding through round two of the Community Water Supply Program. The grant will fund the expansion of the recycled water usage scheme.

The Shire retained Gold Status for its leadership in effective water management at the Merredin District Olympic Swimming Pool.





Implementation of a new Tip Shop located at the Merredin Waste Facility.

E-Waste Infrastructure grant application submitted for the establishment of an E-Waste & Recycling Facility at the Merredin Waste Management Facility.

KEY PRIORITIES

Priority 1: Address climate change

OBJECTIVE/S

3.1 Environmental Management

- The Shire of Merredin observes a number of sustainable water and energy harvesting conservation and usage practices.
- 2. The Shire of Merredin's fleet is dominated by vehicles fueled by renewable or alternate fuels.

2022/23 UPDATE

- ► The Shire has continued to work with Murdoch University and the Water Corporation on a research project focused on sustainable groundwater supply options using on-farm desalination technology led by the Department of Primary Industry and Regional Development.
- ► The Shire has secured funding to expand its recycled water network which will improve its water security into the future.

Priority 2: Developing a more efficient and sustainable waste management service

OBJECTIVE/S

3.2 Waste Management

 Reduced waste through increased recycling, re-use and reduction education and practices.

2022/23 UPDATE

- ► WEROC Member Councils Waste Management Landfill Consolidation Review and Waste Management Options Paper completed.
- ► The Shire has commenced investigating and planning the necessary improvements to the Merredin Waste Management Facility to position it as a Regional Facility in future.

Priority 3: The Shire leading by example

OBJECTIVE/S

3.3 Environmental Planning

- 1. Land use planning respects our natural assets and ensures limited impact on climate change.
- 2. Natural assets are protected and conserved.

2022/23 UPDATE

- ► Commencement of the Local Planning Scheme review which includes environmental sustainability concerns as a key objective.
- ▶ Trial the implementation of corella management options to reduce the damage from this pest species, as they cause wide-spread environmental destruction in particular, long-term damage to trees that are important habits for other species, including endangered black cockatoos.

LOOKING FORWARD

- ► Construction of an E-Waste and Recycling Facility at the Merredin Waste Management Facility.
- ► Continued improvement to the Merredin Waste Management Facility to position Merredin as a regional facility.
- ► Implementation of a new data management system at the Merredin Waste Management Facility.
- ▶ The completion of the Merredin Recycled Water

- Network upgrade to allow greater use of recycled water, improving the Shire's water security.
- ► Continued development of a Water Management Plan including detailed drainage designs for Merredin Peak Reserve.
- ► Partnership with the WEROC Councils and NRM Wheatbelt for corella reduction planning
- ► Additional native species tree plantings, including during park renewals and development.





"The Merredin community is highly engaged in planning and action for its future, with a well governed, forward-looking, and proactive local government."

Theme 4 Focus Areas



- **1.1 Community Engagement**
- 1.2 Decision Making
- 1.3 Advocacy
- 1.4 Communications
- **1.5 Customer Service**
- 1.6 Regional Collaboration
- 1.7 Integrated Planning and Reporting

2022/23 Highlights





Adoption of Corporate Business Plan, the first against the new Strategic Community Plan.

CEACA financial ties were finalised during the period, allowing CEACA to run completely independent from the Shire for the first time since the project commenced.





Recruitment of Executive Manager Strategy and Community, and Executive Manager Corporate Services.

Compiled and submitted a comprehensive and detailed grant application to Lotterywest for the final funding requirements for the Apex Park Redevelopment Project.

KEY PRIORITIES

Priority 1: Effective mechanisms for community representation in key decision-making

OBJECTIVE/S

4.1 Community Engagement

- 1. The Shire regularly engages with its community and, in return, communicates the information gathered in a clear and transparent manner.
- 2. The Council works closely with the community to successfully achieve projects or outcomes that deliver the community's vision for Merredin
- 3. The Shire has a strong working relationship with the Njaki Njaki Nyoongar Traditional Owners and other Aboriginal community members

2022/23 UPDATE

- ▶ The Shire engaged an independent contractor to consult with community and stakeholders and review the operations of the MRCLC. community meetings were held and the final results were presented to a series of well attended meetings.
- ▶ Shire has approached the appropriate cultural committee under the SWLSC to identify the preferred processes for engagement.

Priority 2: Maximising the value of Shire assets

OBJECTIVE/S

4.2 Decision Making

- 1. The Shire is progressive while exercising responsible stewardship of its built, natural and financial resources
- 2. The Council is well informed in their decision supported -makina, bv а skilled administration team who are committed to providing timely, strategic information and advice

2022/23 UPDATE

- ▶ Completed two budget reviews to ensure funds were carefully tracked and monitored.
- ▶ Successful 2022/23 Audit with no financial findings.
- ▶ Signed a contract with the Department of Transport to continue to deliver Licensing Services to Merredin and surrounding communities

Service Area Objective 4.5: Customer Service

OBJECTIVE/S

- 1. The Shire is continually working to improve its customer service
- 2. Shire is an employer of choice within the region, offering its team with a positive and productive workplace culture

2022/23 UPDATE


- ▶ Signed a new contract with the Department of Transport to continue to deliver Licensing Services to Merredin and surrounding communities.
- ▶ Update the Enterprise Agreement with outdoor workforce and transition to State Industrial Relations Award for indoor workforce—accepted by Fair Work Commission

- 3. The Shire works to continually improve its systems and processes to improve internal capacity and capability
- ▶ Transition to State Industrial Relations System commenced, including changes to recruitment documents
- ▶ Introduction of a digital payroll system across the organisation
- Record Keeping Plan updated and accepted by the State Records Office
- ▶ Regulation 17 and Risk Review completed and quarterly updates provided to Audit Committee and Council
- ▶ Updated the Equal Employment Opportunity Management Plan and Policy, along with other critical policies

LOOKING FORWARD

- ▶ The Shire will continue to invest in Asset Management planning which will consider Shire owned facilities and infrastructure assets.
- ► Council elections will be held in October 2023.
- ► Further policy reviews will occur throughout the year.
- ▶ The Shire's Business Continuity Plan will be revised and updated.
- ▶ A procedure manual will be developed, initially covering the Corporate Service Directorate.
- ▶ Rates notices will be offered via email for the 2024/25 financial year, the system process to allow this change will occur throughout the year.

- ► A review of Customer Services practices across the organisation is planned.
- ▶ The Shire will review and commence implementation of document control and record keeping processes
- ▶ Implementation of standardised onboarding and offboarding processes, and use of software to manage the onboarding of new staff digitally will commence.
- ► A review of staff induction and training processes will occur.
- ► Completion of the three-yearly legislative Financial Management Review.



Theme 5 Focus Areas



- **5.1 Streetscapes**
- 5.2 Parks and Gardens
- 5.3 Facilities
- **5.4 Town Planning and Building Control**

2022/23 Highlights



Railway and Military Museums, as well as drawing visitors off Great Eastern Highway into the CBD.







Further advocacy with State Government on the restoration of the Merredin Water Tower was completed.



Secured funding through the Community Water Supply Program to expand the Shire's Recycled Water Network, ensuring high quality green spaces into the future.



Commencement of the detailed designs for the Town Centre and Apex Park concepts.

KEY PRIORITIES

Priority 1: Revitalise the Merredin CBD

OBJECTIVE/S

5.1 Streetscapes

1. The Merredin CBD has been significantly upgraded and is well maintained and representative of the regional status that it holds.

2022/23 UPDATE

- ► Construction of Pioneer Park has been completed, with continued development of designs for Town Centre and Apex Park.
- ▶ A grant application has been submitted to Lotterywest seeking a contribution to the revitalisation of Apex Park.
- ▶ Negotiations on the refurbishment of the Merredin Water Tower in partnership with PTA have occurred.

Priority 2: Improve public open spaces

OBJECTIVE/S

5.2 Parks and Gardens

- 1. Parks within the Shire are maintained to a high standard, with adequate facilities for community members of all ages and abilities.
- 2. The Shire of Merredin's Public Cemetery is well planned for, attractive and respectful.

2022/23 UPDATE

- ► Local Roads and Community Infrastructure funding has been allocated towards the revitalisation of Apex Park. Existing concept designs were reviewed to inform the detailed design stage of the project.
- Secured funding through the Community Water Supply Program to expand the Shire's Recycled Water Network, to ensure high quality green spaces into the future.
- Merredin Cemetery fencing upgrade completed.

Service Area Objective 5.4: Town Planning and Building Control

OBJECTIVE/S

- 1. Community members are educated and empowered to ensure their privately owned heritage sites are maintained and protected for future generations.
- 2. The Shire has a current local planning scheme and associated strategy which is flexible and able to suitably guide future residential and industrial growth.


2022/23 UPDATE

- ▶ Consultation on the Shire of Merredin Heritage List, which will offer support and protection for Merredin built heritage once implemented.
- ▶ Local Planning Scheme review commenced.

LOOKING FORWARD

- ► Completion of the detailed designs for the Town Centre and Apex Park.
- ► Tenders to be issued for the remaining CBD Redevelopment projects.
- ► Commencement of the construction of Apex Park and Town Centre.
- ► Completion of the CBD Redevelopment Project.
- Review and completion of Shire of Merredin Heritage List update.
- ► Local Planning Scheme and Strategy finalised.





"Merredin is easy to get around for all and well-connected regionally, nationally and internationally for people and industry."

Theme 6 Focus Areas



- **6.1 Roads and Footpaths**
- **6.2** Drainage
- **6.3 Verge Maintenance**
- **6.4 Merredin Airport**

2022/23 Highlights





Delivery section the Completed a road widening upgrade Wheatbelt Secondary freight network works on **Bulls Head Road** the Merredin -Narembeen Road reconstruction.



Development of an Asset Management Policy.

KEY PRIORITIES

Priority 1: Improving Local Roads

OBJECTIVE/S

6.1 Roads and Footpaths

1. The Shires road system, footpaths and cycle trails are well maintained and safe.

2022/23 UPDATE

- ► Continued upgrade of Merredin-Narembeen Road including reconstruction and resealing of priority sections.
- ▶ Widening of Bulls Head Road.
- ► Regional Road Group works progressed with more than half a million dollars spent on Goldfields Road.

Priority 2: Improving Storm Water Management

OBJECTIVE/S

6.2 Drainage

1. Stormwater drainage is well managed and capable of handling storm events at an appropriate standard.


2022/23 UPDATE

- ► Maintenance undertaken on a priority section of the Shire's underground stormwater network improving drainage during rainfall events.
- ► Mega flow drainage system installed as part of the Pioneer Park revitalisation.

LOOKING FORWARD

- ▶ Development and endorsement of a Road Hierarchy for the Shire.
- ▶ Development of Asset Management plans for drainage, footpaths and roads.
- ► Continued delivery of the Wheatbelt Secondary Freight Network program of works.







SERVICES

15,093



Swimming Pool Patrons

5523



Regional Library Patrons

6447



Visitor Centre Patrons

40+



Events Held

2022/23 OVERVIEW

The Shire of Merredin Community Service Team delivers a range of key services annually. The Merredin Regional Library, Cummins Theatre, Merredin Regional Community and Leisure Centre, the Central Wheatbelt Visitor Centre and the Merredin District Olympic Swimming Pool play an integral part for our community by offering, community events, arts & culture and tourism to not only our locals, but to the surrounding regions and the tourists that visit Merredin.

Events

During Harmony Week, Council hosted the annual Merredin Twilight International Food Festival which saw more than 180 people in attendance. The event was held at Cummins Theatre and people came together in an environment where 'everyone belongs'.

Throughout the evening guests were able to try a variety of 21 delicious dishes prepared by Merredin's diverse community and enjoy the entertainment, which included Disney's Be Our Guest (from Beauty and the Beast), the South African Zulu folk song Siyahamba by A Choired Taste, and Italian music by musicians Etta and Josh.

The event was a community highlight in 2022/23 and the Shire would like to extend it's thanks to all those community members that generously donated their time and expertise to participate.

For a full list of events held by the Shire in 2022/23, please see page 46.

Emergency Services

It's been a busy year for the Shire's Emergency Services volunteers. The Merredin SES participated in deployments to assist with the floods in the eastern states and the Kimberly, and Merredin Bush Fire Brigades had 41 turn outs to 24 separate incidents – including 1 notable night in February where lightning started 9 separate fires in the Shire on a single night.

This year the Shire developed a series of new policies designed to better protect volunteers and the community. These policies included codifying the Shire's commitment to providing machinery and staff

to assist with bush firefighting; setting out a policy around Harvest & Vehicle Movement Bans; establishing a new honorarium for the Chief and Deputy Chief Bush Fire Control Officer to cover out of pocket expenses incurred in the course of carrying out their duties; and establishing safety protocols around brigades carrying out hazard reduction burns.

With the assistance of your Emergency Services Levy contributions, the Shire also invested in some essential new equipment and equipment upgrades for the volunteer bush firefighters, including the purchase of thermal imaging cameras, weather meters, tyre inflator/deflator kits and training aids.

Community Development

During the 2022/23 financial year, the Community Development area of the Shire was focussed on reinvigorating Cummins Theatre following COVID-19 related closures and cancellations disrupting the previous year.

This saw a number of shows being held, particularly for younger residents, which generated strong attendance and interest. The team also continued to provide community events and partnerships, and completed a review of it's community grants program.

In 2022/23 the Shire undertook a review of the community funding program provided each year to facilitate a change to the structure of the program. While the intent of the program remained consistent, Council endorsed a change to make the delivery of the funding more flexible and appropriate to meet community needs, and streamline the delivery of the funding.

The community funding has now been spilt into several funding streams; Recurring Annual Community Funding Commitments, which will now be approved as part of the adoption of the budget, Annual Grants which can be applied for once per year and will vary in the projects supported and Quick Grants, which are available for fast turn around and support to a total cumulative value of \$2,500 per organisation per year.

This process and review commenced in the 2022/23 financial year for implementation in the 2023/24 annual budget. This year the Shire supported the following community groups:

- ► Merredin Show Inc support of \$10,000;
- Merredin Community Resource Centre support of \$5,738;
- ▶ Merredin Military Museum support of \$5,000;
- ► Merredin Railway Museum & Historical Society support of \$5,000,
- ► Merredin Community Garden support of \$3,597;
- ► Merredin College support of \$230; and
- ► Wheatbelt Agcare Community Support Services Inc support of \$1,000.

Community Citizen of the Year Awards

The Shire once again participated in the Auspire Citizen of the Year Community Awards program which aims to recognise outstanding contributions by local people to local communities throughout Western Australia.

The Community Citizen of the Year Awards has a number of key objectives which include:

- ► To engender community contribution and participation.
- ► To encourage community harmony and engagement at a local level.
- ► To showcase grass-roots community involvement, achievement and capacity-building initiatives.

In 2022/23, the winners selected were:

Jaden Willis – Young Citizen of the Year

Each summer, Jaden gives his time to help the Disabled Surfer Association to enable people with disabilities to experience surfing. Over the years he has instigated several fund-raising activities at the Merredin College and has also helped to raise the importance of mental health with the painting of the Blue Tree in the East Quad at Merredin College. Jaden was also the Summer Camp Councillor/Mentor for 10–12-year-old boys at a children's Youth/Summer camp.

Wildflower Society of WA – Merredin Branch – Active Citizenship

The Merredin Branch of the Wildflower Society of Western Australia was formed in 1991, and for over 30 years this small, dedicated group has contributed to the community through its work conserving and promoting the native vegetation of the area. One of the many projects this groups has coordinated includes the Zig Zag Garden, which now has over 40 different native plant species, most of which occur naturally in Merredin.

Eric Hind Scholarship

The Eric Hind Music Scholarship is awarded annually by the Shire of Merredin to young, talented, and aspiring musicians in the Shire. This scholarship is named in honour of Mr Eric Hind to recognise and acknowledge his contribution to the Shire as a Councillor, and his accomplishments as a violinist. In December last year, applicants for the scholarship were interviewed and performed a piece of music for our panel members, Cr Julie Flockart, Mrs Caryn Adamson and Mr Roy Butler. The panel concluded that each of the two applicants were deserving of the scholarship. The winners of the scholarship were announced at the Australia Day breakfast on Thursday, 26 January 2023, as Jacob Billing and Kate Growden.

EVENT HIGHLIGHTS



Gala Night

Merredin's annual Christmas Street Party Gala Night, was held on Thursday, 15 December 2022. Approximately 500 people attended the event, with attractions including a Skating Rink, market stalls, pop up street bar, food trucks, a visit from Santa, and live entertainment. The event was sponsored by the Road Safety Commission.



Merredin Twilight International Food Festival

The Cummins Theatre hosted more than 180 people for the Merredin Twilight International Food Festival on Friday, 24 March 2023, which was held in celebration of Harmony Week. The event included 16 volunteer cooks offering a taste of 21 delicious dishes, including representation from Italy, South Africa, India, Morocco, Portugal, China, Scotland, Japan, Mexico, America, and Australia.



Australia Day Pool Party

The Merredin District Olympic Swimming Pool hosted the Australia Day Pool Party on Thursday, 26 January 2023. More than 300 people attended, eager to cool off in the water during the sunny 39 degree day and enjoy the fun inflatables and water slide. A free Sausage Sizzle was also offered to attendees for lunch.



ANZAC Day Dawn Service

Planned by the Commemorative Committee and delivered by the Shire of Merredin, this years ANZAC Day service attracted hundreds of people, young and old, to the Cenotaph in Merredin's CBD. A parade marched down the main street at 5.45am before the service commenced at 6:00am, with Mal Willis as the MC.

CALENDAR OF EVENTS

JUL 22'

The Stories of Swing
Stardust and the Mission
Blue Light Disco (sponsor)
2 x NAIDOC Week Free Movie Sessions
Over 50's BINGO
Library School Holiday Activities
Art Workshops

Comedy Gold Edward the Emu Long Tan Day Over 50's BINGO Morning Melodies

AUG 22'

SEPT 22'

Campfire Country Music festival (sponsor) Roald Dahl and the Imagination Seekers Library School Holidays Activities

Brass Monkeys
Tony Galati the Musical
Library School Holidays Activities
Over 50's BINGO
Pink Morning Tea
Morning Melodies

OCT 22'

NOV 22'

Rocky Horror Picture Show Seniors Luncheon CRC (sponsor) Remembrance Day Over 50's BINGO

> Gala Night Morning Melodies

DEC 22'

JAN 23'

Australia Day Pool Party
Australia Day Breakfast (sponsor)

Hotel California WA Opera Carmen Over 50's BINGO

FEB 23'

MAR 23'

Morning Melodies Merredin Twilight International Food Festival Easter in the Park Over 50's BINGO Memories of Merredin

ANZAC Day Over 50's BINGO Library School Holidays Activities Merredin Show (sponsor)

APR 23'

MAY 23'

Over 50's BINGO
Alphabet of Awesome Science
A Choired Taste Songfest (sponsor)

Over 50's BINGO Morning Melodies

JUN 23'



MERREDIN REGIONAL LIBRARY

The Merredin Regional Library continues to be a popular service within the community, with regular activities running for patrons that appeal to the elderly and young children, and everyone in between. The Library also played a vital role in providing members with educational resources and access to essential technology.

The Merredin Regional Library welcomed 5,523 visitors to the facility throughout the year over 296 days that is was open to the public. A total of 11,242 items were borrowed from the library, which included 4,198 e-books. The library also added 1,631 new items and resources to the collection.

Library Activities

During the year, twenty-one programs were held at the library for seniors and children, with a total of 244 participants. These ranged from bingo, to art workshops, to the annual Pink Morning Tea. Children's holiday activities included several STEM based challenges including fantastic flying machines, making geodesic domes, creating a tower from spaghetti and marshmallows, and designing a marble run.

Four programs were held in the library in partnership with other agencies, with a total of 34 participants attending. The library also hosted two Work Placement students from Merredin College during the reporting period.

A highlight of the year was the monthly photographic displays held in the library. During the period photographs from the Barbara Hall and Bob Abell collection, as well as the Merredin Library collection were showcased.

A large variety of books are on offer at the library and during the 2023 Premier's Reading Challenge – Reading can take you anywhere, the library boasted over 600 titles listed on the booklist.

Library staff participated in eleven events held outside the library, including Storytime at Amity Playgroup and Easter in the Park. These events saw over 93 participants in attendance.

New items continued to be added to the Local History Memorabilia Room throughout the period, including bound copies of the Merredin Mercury from 1964 to 2009.

During the 2022/23 period the library continued to offer a Drop-Off Service for those who were unable to visit the library themselves, which included those isolating with COVID-19.



CENTRAL WHEATBELT VISITOR CENTRE

The Central Wheatbelt Visitor Centre (CWVC) enjoyed a consistent return of inter and intra state travellers from July 2022, while also welcoming back international fly-drive travellers from October 2022.

Visitor numbers continued to rise toward their pre COVID-19 level throughout the year, by April 2023 there was increase of 29.5% in visitors when compared to April of the previous year. With the northwest of the state experiencing flooding and lengthy road closures from early 2023 and the Solar Eclipse in April, there was a significant increase in travellers entering WA via the Nullarbor.

The CWVC continued to benefit from ongoing tourism development, with a number of initiatives and partnerships being implemented during the period. These included:

- ► Eastern Wheatbelt A Visitors Guide: was reprinted March 2023, this key marketing tool for 20 Local Governments, their towns and attractions was made possible with support from advertisers;
- ► Merredin Map Pad: was re-printed in June 2023 with the addition of public art sites to the Merredin Heritage Trail on the reverse side to encourage visitors to experience our town; and

▶ Australia's Golden Outback (AGO) 'Wheatbelt Weekend' 2022/23 Campaign: The CWVC continues to provide support to the Wheatbelt East Regional Organisation of Councils (WEROC) in partnership with AGO and the three regional tourism partners in promoting the four eastern Wheatbelt self-drive road trips. This campaign targeted families and couples in the 28 - 40 age range and was delivered through various media channels including Mix 94.5 Radio, social media organic take-over of AGO Facebook page and paid advertising in print media, with a campaign landing page hosted on the AGO website providing inspiration and ideas for trip planning.

During August and September, the CWVC opened on weekends servicing additional visitors to Merredin in pursuit of wildflowers. On average, 50 visitors per day saw tourism reaching pre-COVID levels, demonstrating an exceptional wildflower season.

Throughout the year, the VC saw 6447 walk-in visitors, took 1214 TransWA bookings, supported 728 phone enquiries and responded to 201 email enquiries. As well as producing a monthly newsletter, the VC sent weekly email updates to businesses and mailed out 109 brochures on request. The retail shop at the VC also promoted local product and produce during the year and the website saw in excess of 73,000 visits.



CUMMINS THEATRE

2022/23 was another busy year for Cummins Theatre and the Communities team, with over eight thousand locals and visitors utilising the facility. During the year there was a vast array of events, with everything from The Wiggles to Pro Wrestling.

Four shows catered specifically to the younger residents of the region. These included Edward the Emu, Roald Dahl and the Imagination Seekers, Brass Monkeys, and the Wiggles. School attendance at two of these shows saw over four hundred students and teachers visit the theatre.

The Wiggles – Summer Holiday Fun Tour was a huge success with original performers Anthony and Jeff making an appearance, along with Dorothy the Dinosaur, Henry the Octopus, Wags the Dog and crowd favourite, Captain Feathersword.

Residents and visitors to Merredin were treated to the hilarious show, "Tony Galati – the musical". This was the true story of a retailer, farmer and immigrant who won the hearts of West Australians by fighting against corporates. It was a unique WA story of fighting for fairness and family that was enjoyed by all in attendance.

The following month saw a change of pace with the ArtRage show – Rocky Horror. A performance of wild characters, including a rocking biker and a creepy butler. Through elaborate dances and rock songs, Frank-N-Furter unveiled his latest creation: a muscular man named "Rocky".

Musical shows are always a hit with Merredin residents, with productions like Stories of Swing, Hotel California and of course our regular Morning Melodies generating a lot of interest and participation.

Cummins Theatre again hosted numerous corporate bookings, weddings and funerals, as well as a range of Community groups who regularly hired the facility.

During the year two of the local football clubs, Burracoppin and Nukarni, celebrated their belated Centenary's which had been put on hold in previous years due to COVID-19.

The Merredin College School ball, St Mary's end of year concert and the Rural Dance School of WA end of year concert were also all held at the Theatre, with excellent attendance.



MERREDIN DISTRICT OLYMPIC SWIMMING POOL

The Merredin District Olympic Swimming Pool had a wonderful 2022/23 season which commenced in early November 2022 and concluded at the end of March 2023.

Pool Manager John Simmonds maintained the grounds of the pool immaculately and made it a wonderful place to spend an afternoon. The automatic mower continued to demonstrate itself as an excellent investment, maintaining the right hand lawned area of the facility.

The waterslide, which is free of charge to patrons who have entered the pool, continued to be a big attraction over the summer.

15,093 visitors attended the facility during the season, which included school-aged students completing swimming lessons. These were held on four occasions, for two weeks each. As in previous years, finding an appropriate number of swimming instructors to meet the demand was difficult.

Swimming Club numbers for the season sat at around 50, however the Club struggled to attract enough volunteer helpers, which seems to be a common occurrence with a number of the Junior Sports and other committees in town.

During March the pool hosted four swimming carnivals, this included each of the local school carnivals, as well as interschool carnivals.

The pool was a very popular location for birthday parties this year, with three parties occurring concurrently on one particular day. Two successful sporting club windups were also held at the venue.

Gold Waterwise Status

The Pool was once again awarded a Gold Waterwise Status for the Waterwise Council Program for 2022.

The Department of Water and Environmental Regulation, and the Water Corporation, runs the Waterwise Council Program to aid and support local governments to improve water efficiency. The Shire was awarded Gold Status for demonstrating a sustained commitment in reducing water use and implementing effective water management. This was achieved through the use of a data logger which enables the Shire to regularly monitor the Pool's water usage throughout the day.



2022/23 Attendance Figures	
Adults (including Seniors)	3236
Children	5577
Spectators	429
Under 5 years	628
School Based	4225
Miscellaneous	998
TOTAL ATTENDANCE	15093

MERREDIN REGIONAL COMMUNITY & LEISURE CENTRE

The Merredin Regional Community and Leisure Centre (MRCLC) continued to be managed by Belgravia Leisure throughout 2022/23.

Operational Management Review

In 2022/23 the Shire of Merredin conducted an operational review of the MRCLC. For the past 6 years the operations of the facility have been managed by a Contractor who has held the facility management contract with the Shire of Merredin.

In line with local government best practice, the Shire of Merredin conducted a review of the management of the MRCLC to ensure it aligned to Council's vision and strategic objectives, and that the management of the facility was aligned to the values and needs of the user groups and wider community.

The purpose of the review was for an independent consultant to:

- ▶ Undertake a detailed review of the current operating model of the MRCLC;
- ▶ Provide a summary of options for the future operating model of the MRCLC; AND
- Develop recommendations for Council to consider.

The process of review commenced in August 2022, with the appointment of a consultant, and then included extensive consultation over a full 12-month period.

The review was presented to Council in May 2023, with tenders for the service called shortly after. While not part of this reporting period, the outcome of this process was determined at the August Ordinary Council meeting in 2023, where following in -depth discussions regarding the future of the facility,

Council resolved to decline all tender submissions received and instructed the Chief Executive Officer to bring the MRCLC facility back under the management of the Shire.

The scope of service going forward is based on extensive community consultation and an independent review undertaken over a full 12-month period. Based on the feedback, it is Council's view that this change is in the best interests of the Merredin community. The Shire looks forward to providing an update in the 2023/24 Annual Report on the new service model.







Development SERVICES

31



Building Permits Issued

23



Planning Approvals

21



Pool Barrier Inspections

\$2,257,209.00



Value of Development

2022/23 OVERVIEW

The Shire's Development Services team provides statutory services that ensure a safe and healthy community. This role includes the assessment and approval of building applications submitted to the Shire of Merredin, environmental health, planning services, and Ranger Services.

Throughout 2022/23 a number of key projects were commenced or achieved which will improve our heritage conservation. Future economic opportunities in our community were investigated, alongside our usual statutory services.

Building and Development Services

During the reporting period, the Development Services team have continued to deliver efficient processing of applications for development approval as well as applications for a building permit. The team also provides assistance to residents looking to develop or build by; providing timely advice to ratepayers on development and building proposals, providing guidance on required documentation that needs to be incorporated into applications for development and building permit responding to complaints relating to dilapidated buildings and structures, and concerns relating to substandard accommodation

Review of the Shire of Merredin Local Planning Scheme No.6.

Local Governments are required to review Local Planning Schemes periodically (generally every 5 years). The Planning and Development (Local Planning Schemes) Regulations, which came into effect in 2015 require that the Shire must commence a review of its Scheme. It is commonplace (and good practice) to review the Local Planning Strategy in tandem with the Scheme to ensure it takes into account contemporary planning, economic, social

and environmental issues.

In the case of the Shire of Merredin, this commenced in early 2022 with the adoption of a report of review. Since that adoption, the process of reviewing the scheme has been underway in 2022/23, with substantial progress made.

The review is an exciting opportunity for the Shire to be future focussed, and create an enabling strategy for growth and development as a regional hub. The focus for change for the Shire will be:

- ► Dovetailing of the Strategy with the Council's Strategic Community Plan;
- ► Facilitating opportunities to generate employment opportunities by providing for additional light industrial blocks incorporating suitable land parcel size and access to services.
- ► The identification of future industrial and ruralresidential growth areas;
- ▶ The promotion of renewable power generation;
- ► The Council's acknowledgement of the impact of climate change and the need to address the confronting challenges of reducing rainfall, salinity, the increase of marginal land and water security issues;
- ► Identification and protection of the Shire's local Aboriginal and historic heritage;
- Managing growth of settlements across the Shire focussing on Merredin;
- ► Facilitating opportunities in key economic sectors,

such as: agriculture, industry tourism, and extraction of basic raw materials;

- ► Ensuring the capacity of movement, community and utility infrastructure is sufficient accommodate future demand and capitalise on Merredin as a Regional Centre and second largest inland grain handling facility in Australia;
- ▶ Addressing key land use planning issues such as: management of bushfire risk; use of rural land; protection of water sources; biodiversity assets and landscapes; and extraction of basic raw materials.
- ▶ Investigating the provision of additional aged care and retirement village developments;
- ▶ Providing opportunities for Rural Living where these can be managed so as not to impact on natural resources or environmental values;
- Protecting rural land from fragmentation and land use conflict;
- ▶ Encouraging flexibility and diversity in the Commercial and Rural zones as a way of promoting tourism and development;
- ▶ Identifying opportunities for future, larger-scale development (Industrial Development);
- ▶ Protecting land uses, such as the Collgar Windfarm, by applying Special Use zones,
- Representing strategic geological resources in the Strategy and providing guidance on extraction of basic raw materials and managing the impacts of these activities on sensitive land uses.

Shire of Merredin Heritage List

A review of the Municipal Heritage Inventory, or Heritage list is a requirement of the Heritage Act

2018, and the Shire of Merredin has had the development of this list underway for some time. By entering historically significant places on to its Heritage List, Council will ensure the community can remain closely connected to its history and heritage through the preservation of such places for future generations.

Over the last few years, the Shire has been undertaking the review with consideration of the Department of Planning, Lands and Heritage's Heritage Council guidelines, "Criteria for the Assessment of Local Heritage Places and Areas".

As part of the process, the Shire of Merredin has been working alongside heritage consultant Ms Laura Gray (Heritage Intelligence (WA)) to undertake a review of the Shire of Merredin Municipal Heritage Inventory to prepare a Local Heritage Survey and Heritage List for adoption by Council.

The draft 2022 Local Heritage Survey included most of those 59 places with an additional 98 new places included in the draft for review. The list then totalled 157 places.

Council considered this list several times during the 2022/23 year, with Council consulting owners and occupiers of places identified for entry into the Shire of Merredin Heritage List and invited each owner and occupier to make submissions on the proposal. A total of 12 submissions were received, and Council then considered and adopted the list in August 2023.

A further update on the next steps will be provided in the 2023/24 report.

Ranger Services

Throughout 2022/23, the Shire's ranger services continued business as usual with parking patrols,

animal control, phone enquiries, and pound services delivered by WA Contract Rangers.

During the bush fire season, 21 infringements were issued in relation to noncompliance under Section 33 (3) of the Bush Fires Act 1954 for failure to comply with the Shire of Merredin's firebreak order.

The Ranger received 127 customer calls regarding dogs, and 65 dog related complaints. There were three dog related infringements issued for the year, while 33 dogs were impounded by the Shire.

The Ranger received 85 customer calls regarding cats, while 38 cats were impounded by the Shire.

Three abandoned vehicles were reported to the Ranger - one of these vehicles was removed / impounded.

Environmental Health

The focus for environmental health in 2022/23 has been food safety and public health which included the inspection of food premises, lodging houses, hairdressers and public buildings.

The key achievements in this area during the reporting period have included:

- ► Targeted mosquito monitoring to prevent mosquito breeding activity;
- ► Improvement of public health by engaging with members of the public as well as implementation of enforcement measures;
- ▶ Issued two unfit for human habitation notices and building orders relating to a number of premises in the Shire;
- ► Implemented regular inspections of private swimming pool barrier fencing to prevent accidental drowning by children;

- ► Completed 31 public building inspections and 70 food business inspections; and
- ▶ Issued 31 stall holder permits to a number of vendors.

Waste Management

During 2022/23. the Shire produced;









Engineering SERVICES

\$90K



\$ spent on Footpaths

\$2.56M



\$ spent on Roads

\$680K



\$ spent on Parks and Gardens

\$178K



\$ spent on Street Lighting

2022/23 OVERVIEW

It has been a productive year in the Engineering Services area, with the commencement of the delivery of the CBD Revitalisation project, starting in Pioneer Park. This project was successfully delivered alongside several other road and infrastructure projects. The Shire continued to face some challenges from COVID-19 which disrupted supply chains. Despite this, the Shire has continued to move the forward in maintenance scheduling, asset management planning and project delivery.

Town Maintenance

The town maintenance crew have delivered an improved level of service in the area, with delivery including istreet and footpath maintenance, rubbish collection, gardening, slashing, spraying and the maintenance of the town parks, gardens and recreational spaces. The team were involved with several events and works including the Gateway Festival, and Merredin Gala Night.

The Shire has continued to enhance public open spaces, roads, footpaths, and drainage infrastructure during the reporting period.

Construction Projects

Some of the projects completed during the year include the following:

- ► Merredin Cemetery fencing
- ▶ Pool equipment replacement
- ► Playground shades
- ► Improvements to the Railway Museum precinct

The Shire also won three awards at the annual Institute of Public Works Engineering Australasia WA (IPWEA) Excellence Awards in March 2023.

The IPWEA Awards showcase high calibre projects from local government and public work sectors that demonstrate excellence engineering in innovative practices.

The Shire received the Excellence in Innovation Award (Regional) for the Standalone Reuse Water Irrigation System – Merredin Cemetery, a Best Public Works Project less than \$2M (Regional) Highly Commended Award for the Pioneer Park Revitalisation, and the Emerging Young Leader Award which was presented to the Shire's Executive Manager Engineering Services, Lindon Mellor.

Plant and Equipment

As part of Council's asset renewal program, a total of \$1.26M was spent on the replacing the following:

- ▶ Road Grader
- ► Town Maintenance Truck
- ► Five Utility and one passenger vehicle
- ► Landfill Loader

CBD Redevelopment

Merredin's Pioneer Park was officially re-opened in October 2022, following a staged \$1.8 million redevelopment which too place from May 2022.

The opening was marked with an on-site ceremony where community members were welcomed back to the park which will act as the new gateway to Merredin's CBD.

The redevelopment works at Pioneer Park have been designed to highlight views of Merredin's pioneer history, including the heritage listed Merredin Water Tank and Merredin Railway and Military Museums, and draw tourists from Great Eastern Highway with new car parking, recreational spaces, and improved landscaping and drainage.

The revitalisation of Pioneer Park is stage one of Merredin's CBD Redevelopment Project, with a further \$6.6 million of works to occur over the next few years, including the Town Centre and Apex Park stages which are to be completed next.

During the reporting period the Shire focussed on securing additional funding for the remainder of the CBD works, and the development of detailed plans and designs with robust cost estimates. Community members assisted with a funding submission to Lotterywest by providing letters of support for the Apex Park Redevelopment

Construction of the next stage is expected to start in the second half of the 2023/24 financial year.

EV Charging Station

In 2022, Merredin was selected as a location in the WA State Government's EV fast charging network, to install charging stations at 49 locations across the state by January 2024. Council partnered with Synergy on the project, and the site selected is centrally located, within the carpark adjoining Barrack Street.

The installation of the electric vehicle charging station was in the final stages of completion during the reporting period, with all the preliminary works completed.

Natural Resource Management

The Shire secured funding through round two of the Community Water Supply Program for the expansion of the Merredin Recycled Water Network. The expansion of this network will improve the Shire's water security in the face of a drying climate by utilising treated wastewater from Water Corporation's Merredin Wastewater Treatment Plant. This source of water is rainfall independent and will ensure that the Shire is able to continue to maintain high quality green spaces. This project commenced during the reporting period and will be completed during 2023/24.

The Merredin Tip Shop was established at the Merredin Waste Management Facility with the purpose of encouraging recycling within the community and reducing the volume of valuable items going to landfill. The tip shop will assist in building sustainable recycling practices by ensuring quality reusable items, are salvaged and recycled, and therefore having a positive impact on the environment.

While the tip shop commenced with set operational days, it is expected to move to weekly operations in the next financial year.

The Shire has also amended its landfill operating licence to enable the storage and recycling of ewaste. This amendment has been undertaken to allow for the creation of an e-waste drop-off point, from which e-waste will then be collected to be recycled off-site. Additionally, the Shire has been successful in securing a grant from the E-Waste Infrastructure grant funding program for the establishment of an E-Waste & Recycling Facility at the Merredin Waste Management Facility. This facility will be a fit-for-purpose recycling hub, housing both the Merredin Tip Shop and the E-Waste drop-off point. This initiative will be constructed in 2023/24, and will ensure that the Shire is ready for the State Government's ban on E-Waste to landfill which is to commence January 2024.

The Shire has retained Gold Status for its leadership in effective water management at the Merredin District Olympic Pool and been re-endorsed as a Waterwise Council. The Waterwise Council program is a jointly run program between the DWER and Water Corporation to support local governments to improve water efficiency and help create waterwise communities. This is an achievement that recognises the work of the Shire, leading by example, and inspiring residents to be waterwise.





Corporate

3670



Administration Financial Transactions

6616



Department of Transport Transactions

44.4



Full Time Equivalent Employees

35,700



Website Users

2022/23 OVERVIEW

The Corporate Services directorate encompasses many aspects of the organisation, including finance, records, cemetery management, human resources, customer service, Department of Transport and information technology. In 2022/23 the Corporate Services team included eight staff members and was led by the Acting Executive Manager Corporate Service, Mr Lindon Mellor, until Mrs Leah Boehme commenced in the role in August 2022.

The team continued with its operational focus during the period, finalising the 2021/22 Audit process and managing and maintaining the budget. The interim Audit for 2022/23 was also completed. The effects of the COVID-19 decision to hold rate increases in the 2020/21 financial year continued to have an impact on the overall budget for 2022/23. Rising costs for materials and construction also impacted the Shire throughout the year. Increases to inflation and the construction industry have seen the Shire continue its cautious approach and focus on expending grants and completing acquittals to ensure funding streams remained reliable.

During the period, the Shire's financial involvement with CEACA was finalised and the funding successfully acquitted.

Customer Service

The customer service team answered calls, responded to emails and served customers face to face throughout the period. Services were maintained during an outbreak of COVID-19 in the community. This outbreak affected a number of staff across the organisation.

Throughout 2022/23 there were a large number of service requests made, including 99 Snap Send Solve

reports. On average, the team completed monetary transactions for 15 Council customers per day, equating to roughly 3670 per year, and a further 27 Department of Transport customer transactions, totalling 6740 per year.

It should be noted that, phone, email and front counter enquiries that do not result in a monetary transaction are unable to be tracked, though it is estimated that the figures listed above would close to double if they were reported.

Human Resources

During the 2022/23 financial year, the total number of Shire employees was 56, with 39 employed in full-time roles, nine in a part-time position and eight in a casual capacity. This equated to a full-time equivalent of 44.99 staff.

During the period, a review of position descriptions and classifications was completed across the organisation.

Employee Initiatives

The Shire is committed to the mental health and overall wellbeing of its staff. During the period, flu vaccinations were offered to all employees to support their health and wellbeing through flu



season. Mole checks were also conducted and offered to all staff.

Executive Staff

Two executive staff members commenced: working with the Shire during the reporting period

- ► Leah Boehme, Executive Manager Corporate Services; and
- ► Codi Brindley—Mullen, Executive Manager Strategy and Community.

Council Policies

The Shire adopted a number of new policies for the 2022/23 year including:

- 1.21—CEO and Councillor Attendance at Events;
- 4.2—Harvest and Vehicle Movement Bans;
- 4.3—Use of Shire Equipment and Resources for Firefighting Purposes;
- 4.4—Hazard Reduction Burning by Bush Fire Brigades;
- 4.5—Children on the Fire Ground; and
- 4.6—Payment of annual honorarium to Chief Bush Fire Control Officer and Deputy Chief Bush Fire Control Officer.

Register of Delegated Authority

During the reporting period, the Shire of Merredin Register of Delegated Authority was reviewed in its entirety, with Council adopting the amendments at the Ordinary Council Meeting held on 23 May 2023.

Media and Communications

The Shire remains committed to the timely and accurate dissemination of news and information to the Merredin community. Each year, the Shire delivers key messages across a number of platforms, including social media, the corporate website, notice boards, local and state newspapers, as well as signage, electronic signs, and through an SMS text service.

During 2022/23, the Shire's social media accounts reached more than 315,000 people, with our total following growing by 10% to a total of 4,324.









2540

)]

260

The Shire's corporate website had a total of 35,000 users during 2022/23, an increase of 12% from the previous financial year.

During the 2022/23 financial year, the Shire sent out the following other communications;

- ▶ 7 Monthly Newsletters & 1 Rates Newsletter
- ▶ 9 E-Newsletters
- ▶ 3 Media Releases
- ► 40 SMS Text Messages
- ▶ 12 Triple M Radio Interviews

STATUTORY REPORTS

Each year, the Shire is required to provide the following statutory reports in compliance with legislative roles and responsibilities outlined in the Local Government Act 1995.

Freedom of Information Act

Access to documents may be granted to members of the community under the Freedom of Information Act 1992 (FOI Act). The Shire of Merredin is required to annually publish an information statement to be made available for inspection by the public, which includes information on how to apply and the application form that may be used.

To view the most up to date version of this document, visit the Shire website.

The Information Statement is a guide to the FOI process and lists the types of documents available outside FOI.

Although any document may be requested, it is recommended that only documents that cannot be provided outside the FOI process should be sought under the FOI Act. Additionally, documents released are frequently edited to remove exempt information. The most frequently removed information is third party personal information, which is often the information sought.

In 2022/23, all information requests were completed within 45 calendar days.

Number of Applications Received: 1

Record Keeping

Under Section 19 of the State Records Act 2000, government organisations are required to have a record keeping plan that has been approved by the State Records Commissioner. These plans must set out the matters about which records are to be created, and how the organisation is to keep the records.

The Shire's Record Keeping Plan was finalised and adopted by Council in December 2022, and accepted by the State Records Office in May 2023.

Incoming correspondence is captured onto the electronic records system and then allocated to the relevant officer for attention, while the hardcopy record is filed.

Education of officers in the procedure for recording incoming and outgoing correspondence via email is ongoing and of high priority. Currently, staff are required to undergo training of the records management system as part of their induction.

During 2022/23, the Shire was committed to improving record keeping practices, and as such, 5832 new records were created, an increase of 57% and 2500 more than the previous financial year.

Register of Complaints

In accordance with Sections 5.53(2) and 5.121 of the Local Government Act 1995, the Annual Report is required to disclose the number of complaints of minor breach received each year.

There were no complaints received in the 2022/23 reporting period.

Compliance Audit Return

All local governments are required to carry out an annual Compliance Audit Return (CAR) for the period 1 January to 31 December as specified by the Local Government Act 1995. The 2021 completed CAR was considered by the Audit Committee at its March Audit Committee

meeting held on 27 March 2023.

Recommendations from that meeting where then adopted by Council at their Ordinary Council Meeting on 28 March 2023.

One Primary Return was submitted after the due date, and this was recorded on the CAR.

Statutory Registers

The Shire maintains a number of statutory registers on its corporate website, including Complaints, Contacts, Declarations, Gifts and Travel, and Councillor Training. The registers are regularly updated to meet the Shire's continued commitment to accountability and transparency and can be accessed via www.merredin.wa.gov.au/registers.

Executive Remuneration

Regulation 19B (2) of the Local Government (Administration) Regulations 1996 states the Annual Report is to include the number of employees entitled to an annual salary of \$130,000 or more, and the number of those employees that fall within each band of \$10,000 over \$130,000. As at 30 June 2022, the Shire had six employees entitled to an annual salary of more than \$130,000:

Salary Range	No. of Employees
\$130,000 — \$140,000	4
\$140,001—\$150,000	1
\$150,001—\$160,000	-
\$160,001—\$170,000	-
\$170,001—\$180,000	-
\$180,001—\$190,000	1

The Chief Executive Officer's total remuneration package in 2022/23 totalled \$216,694 inclusive of

salary and other benefits.

Councillor Remuneration

In accordance with the *Local Government Act 1995* the Shire President received an allowance of \$14,794.00 while the Deputy Shire President received an allowance of \$3,698.00.

Each Councillor received a Councillor meeting attendance fee of \$8,873.00.

Competitive Neutrality

It is the Shire's responsibility to determine whether it is engaged in 'significant business activities' within the context of its operations and therefore whether it is required to apply the competitive neutrality principles.

Local government is only required to implement the above principles to the extent that the benefits to be realised from implementation outweigh the costs in respect of individual business activities exceeding an annual income of \$500,000.

Within these criteria, the Shire has not identified any business activities for the 2022/23 financial year.

DISABILITY ACCESS & INCLUSION PLAN

The Disability Access and Inclusion Plan (DAIP) is a pivotal component of our commitment to fostering inclusivity within the local community, and reflects our dedication to addressing barriers faced by individuals with disabilities. Through strategic planning, community engagement, and ongoing monitoring, we aim to enhance accessibility in public spaces, improve information dissemination, and provide inclusive services.

Under section 5.53 of the Local Government Act 1995, local governments are required to report on their progress towards implementing the outcomes listed in their corresponding Disability Access and Inclusion Plan (DAIP). These plans are required to be updated every five years, with the Shire's last review taking place in 2019.

The Shire of Merredin (the Shire) DAIP 2020-2025, outlines seven key outcomes;

Outcome 1: People with disability have the same opportunities as other people to access the services of, and any events organised by, the Shire of Merredin.

Outcome 2: People with disability have the same opportunities as other people to access buildings and other facilities of the Shire of Merredin.

Outcome 3: People with disability receive information from the Shire of Merredin in a format that will enable them to access the information as readily as other people are able to access it.

Outcome 4: People with disability receive the same level of service from the employees of a public authority as other people receive from the employees of the Shire of Merredin.

Outcome 5: People with disability have the same opportunities as other people to make complaints to the Shire of Merredin.

Outcome 6: People with disability have the same opportunities as other people to participate in any public consultation by the Shire of Merredin.

Outcome 7: People with disability have the same opportunities as other people to obtain and maintain employment with the Shire of Merredin.

Progress Report

Throughout the 2022/23 financial year, the Shire held a number of community events that demonstrated progress towards Outcomes 1 and, 2 of the DAIP including via following;

- ▶ The *Merredin Gala Night* which celebrates the Merredin community getting together was attended by approximately 500 persons, the event is held in the Centre of Town immediately adjacent to the Central Wheatbelt Visitor Centre (CWVC) with access to the CWVC public toilet facilities which comply with AS 1428.1 with respect to access and provision of facilities for persons with a disability.
- ▶ Australia Day celebrations were held at the Merredin District Olympic Swimming Pool, these were attended by just over 300 persons including the elderly as well as persons with a disability. The Merredin Pool complies with AS 1428.1, with respect to access and provision of facilities for persons with a disability.
- ▶ The *ANZAC Dawn Service* was attended by over 500 persons. The event is held in the CBD, adjacent to Apex Park, with access to the parks public toilet facilities which comply with AS 1428.1 with respect to access and provision of facilities for persons with a disability.

The Dawn Service was followed by a *Morning Service* at the Cummins Theatre with over 300 people in attendance. The Cummins Theatre has toilet facilities which comply with AS1428.1 with respect to access and provision of facilities for persons with a disability.

▶ A series of "Morning Melodies" are held throughout the year at the Cummins Theatre. The program consists of a morning tea supplied by a community group and followed by a performance. The target audience is the elderly, residents not working and people with a disability. The Theatre has a compliant ramp for easy access, as well as those residents on mobility scooters with parking within easy access to double doors. The Cummins Theatre has toilet facilities which comply with AS1428.1 with respect to access and provision of facilities for persons with a disability.

The Shire also completed a number of other improvements towards achieving Outcomes 1 and 2 including;

- ▶ During 2022/23, the Shire spent \$90,838.00 of its own funds for the provision of new footpaths, pram ramps and dedicated ACROD parking bays in Pioneer Park as part of stage 1 of the Merredin CBD Redevelopment.
- ▶ The Shire undertook a comprehensive audit of its disability access parking bay infrastructure and developed an operational plan that will improve parking facilities for persons with a disability in strategically positioned priority need areas. The implementation of this plan will be staged over several years and will involve ongoing budget allocation and a documented process of operational upgrades to existing facilities as well as the provision of new facilities in the Merredin area.

For Outcome 3, the Shire continues to provide all corporate documents in readily accessible formats, including in both hard copy and digital, and are regularly updated on the Shire website to ensure continuity of information.

In terms of Outcomes 5 and 6, there is a Customer Complaints Form located on the <u>Shire website</u>, while there is also digital surveys available on the website during community consultation.







SHIRE OF MERREDIN

FINANCIAL REPORT

FOR THE YEAR ENDED 30 JULY 2023

CONTENTS

STATEMENT BY CHIEF EXECUTIVE OFFICER	2
STATEMENT OF COMPEHENSIVE INCOME	3
STATEMENT OF FINANCIAL POSITION	4
STATEMENT OF CHANGES IN EQUITY	5
STATEMENT OF CASH FLOWS	6
STATEMENT OF FINANCIAL ACTIVITY	7
INDEX OF NOTES TO THE FINANCIAL REPORT	8
INDEPENDENT AUDITOR'S REPORT	36

The Shire of Merredin conducts the operations of a local government with the following community vision:

Merredin is the commercial and cultural heart of the eastern Wheatbelt region. A place people are proud to call home and where visitors are always welcome.

Principal place of Business:

Cnr King and Barrack St Merredin WA 6415

SHIRE OF MERREDIN FINANCIAL REPORT FOR THE YEAR ENDED 30 JUNE 2023

Local Government Act 1995 Local Government (Financial Management) Regulations 1996

STATEMENT BY CEO

The accompanying financial report of the Shire of Merredin has been prepared in compliance with the provisions of the *Local Government Act 1995* from proper accounts and records to present fairly the financial transactions for the reporting period ended 30 June 2023 and the financial position as at 30 June 2023.

At the date of signing this statement the particulars included in the financial report are not misleading or inaccurate.

Signed on the	15	day of	November	2023
			Chief Executive Of	ficer

Lisa Clack
Name of Chief Executive Officer



SHIRE OF MERREDIN STATEMENT OF COMPREHENSIVE INCOME FOR THE YEAR ENDED 30 JUNE 2023

	NOTE	2023 Actual	2023 Budget	2022 Actual
		\$	\$	\$
Revenue	24 \ 22	4.000.400		
Rates	2(a),22	4,850,490	4,851,200	4,671,042
Grants, subsidies and contributions	2(a)	4,777,148	1,026,200	4,086,381
Fees and charges	2(a)	955,099	906,300	849,001
Interest revenue Other revenue	2(a)	249,447	109,000 252,700	72,235
Other revenue	2(a)	327,025		339,640
		11,159,209	7,145,400	10,018,299
Expenses				
Employee costs	2(b)	(4,132,657)	(3,867,020)	(3,920,669)
Materials and contracts		(3,215,451)	(3,689,090)	(3,253,782)
Utility charges		(448,133)	(345,960)	(303,268)
Depreciation		(5,875,660)	(3,607,000)	(5,085,197)
Finance costs	2(b)	(20,850)	(52,100)	(24,399)
Insurance		(233,996)	(157,770)	(205,427)
Other expenditure	2(b)	(320,434)	(229,900)	(356,443)
		(14,247,181)	(11,948,840)	(13,149,185)
		(3,087,972)	(4,803,440)	(3,130,886)
Capital grants, subsidies and contributions	2(a)	2,545,283	7,205,800	1,750,640
Profit on asset disposals		166,999	157,200	14,418
Loss on asset disposals		(150,546)	(231,600)	(43,541)
Fair value adjustments to financial assets at fair value through profit or loss	4(b)	6,450	0	6,994
		2,568,186	7,131,400	1,728,511
Net result for the period		(519,786)	2,327,960	(1,402,375)
Other comprehensive income for the period				
Items that will not be reclassified subsequently to profit or loss	S			
Changes in asset revaluation surplus		10 746 064	0	(250.040)
Changes in asset revaluation surplus	15	48,746,061	0	(359,019)
Total other comprehensive income for the period		48,746,061	0	(359,019)
Total comprehensive income for the period		48,226,275	2,327,960	(1,761,394)





SHIRE OF MERREDIN STATEMENT OF FINANCIAL POSITION AS AT 30 JUNE 2023

	NOTE	2023	2022
CURRENT ACCURE		\$	\$
CURRENT ASSETS Cash and cash equivalents	3	12,218,595	11,125,672
Trade and other receivables	5	973,054	964,836
Other financial assets	4(a)	36,834	35,080
Inventories	4(a) 6	32,708	10,101
Other assets	7	333,764	132,467
TOTAL CURRENT ASSETS	,	13,594,955	12,268,156
NON-CURRENT ASSETS			
Trade and other receivables	5	111,077	134,382
Other financial assets	4(b)	332,470	362,853
Inventories	6	184,000	244,000
Property, plant and equipment	8	30,598,537	31,430,059
Infrastructure	9	205,789,653	158,270,436
TOTAL NON-CURRENT ASSETS	•	237,015,737	190,441,730
TOTAL ASSETS		250,610,692	202,709,886
CURRENT LIABILITIES			
Trade and other payables	11	787,649	669,675
Other liabilities	12	1,288,770	1,641,567
Borrowings	13	99,461	95,779
Employee related provisions	14	571,585	551,288
TOTAL CURRENT LIABILITIES		2,747,465	2,958,309
NON-CURRENT LIABILITIES			
Borrowings	13	389,989	489,450
Employee related provisions	14	52,979	68,143
TOTAL NON-CURRENT LIABILITIES		442,968	557,593
TOTAL LIABILITIES		3,190,433	3,515,902
NET ASSETS		247,420,259	199,193,984
EQUITY			
Retained surplus		55,389,068	55,870,943
Reserve accounts	25	6,975,873	7,013,784
Revaluation surplus	15	185,055,318	136,309,257
TOTAL EQUITY		247,420,259	199,193,984





SHIRE OF MERREDIN STATEMENT OF CHANGES IN EQUITY FOR THE YEAR ENDED 30 JUNE 2023

	NOTE	RETAINED SURPLUS	RESERVE ACCOUNTS	REVALUATION SURPLUS	TOTAL EQUITY
		\$	\$	\$	\$
Balance as at 1 July 2021		58,474,273	5,812,829	136,668,276	200,955,378
Comprehensive income for the period Net result for the period		(1,402,375)	0	0	(1,402,375)
Other comprehensive income for the period	15	0	0	(359,019)	(359,019)
Total comprehensive income for the period		(1,402,375)	0	(359,019)	(1,761,394)
Transfers from reserve accounts	25	300,000	(300,000)	0	0
Transfers to reserve accounts	25	(1,500,955)	1,500,955	0	0
Balance as at 30 June 2022		55,870,943	7,013,784	136,309,257	199,193,984
Comprehensive income for the period Net result for the period		(519,786)	0	0	(519,786)
Other comprehensive income for the period	15	0	0	48,746,061	48,746,061
Total comprehensive income for the period		(519,786)	0	48,746,061	48,226,275
Transfers from reserve accounts	25	687,193	(687,193)	0	0
Transfers to reserve accounts	25	(649,282)	649,282	0	0
Balance as at 30 June 2023	_	55,389,068	6,975,873	185,055,318	247,420,259

SHIRE OF MERREDIN STATEMENT OF CASH FLOWS FOR THE YEAR ENDED 30 JUNE 2023

\$ \$ CASH FLOWS FROM OPERATING ACTIVITIES Receipts Rates		NOTE	2023 Actual	2022 Actual
Receipts Rates 4,858,156 4,556,572 Grants, subsidies and contributions 4,201,103 4,913,080 Fees and charges 955,099 893,209 Interest revenue 249,447 72,235 Goods and services tax received 259,603 301,738 Other revenue 327,022 339,640 10,850,430 11,076,474		HOIL		
Rates 4,858,156 4,556,572 Grants, subsidies and contributions 4,201,103 4,913,080 Fees and charges 955,099 893,209 Interest revenue 249,447 72,235 Goods and services tax received 259,603 301,738 Other revenue 327,022 339,640 10,850,430 11,076,474	CASH FLOWS FROM OPERATING ACTIVITIES			
Rates 4,858,156 4,556,572 Grants, subsidies and contributions 4,201,103 4,913,080 Fees and charges 955,099 893,209 Interest revenue 249,447 72,235 Goods and services tax received 259,603 301,738 Other revenue 327,022 339,640 10,850,430 11,076,474	Receipts			
Interest revenue 249,447 72,235 Goods and services tax received 259,603 301,735 Other revenue 327,022 339,640 10,850,430 11,076,474	Grants, subsidies and contributions		4,201,103	4,556,572 4,913,080 893,209
	Goods and services tax received		259,603	72,235 301,738 339,640
Payments				11,076,474
	Payments			
Materials and contracts (3,369,446) (3,771,211) Utility charges (448,133) (303,268)	Materials and contracts Utility charges		(3,369,446) (448,133)	(4,013,330) (3,771,211) (303,268)
				(24,399) (205,427)
Goods and services tax paid (259,356) (287,269)	Goods and services tax paid		(259,356)	(287,269) (356,443)
(8,692,612) (8,961,347)			(8,692,612)	(8,961,347)
Net cash provided by (used in) operating activities 2,157,818 2,115,127	Net cash provided by (used in) operating activities		2,157,818	2,115,127
Payments for construction of infrastructure 9(a) (2,916,520) (3,047,127)	Payments for purchase of property, plant & equipment Payments for construction of infrastructure Capital grants, subsidies and contributions	` ,	(2,916,520)	(669,417) (3,047,127) 1,750,640
supporting loans 35,080 33,409	supporting loans		•	33,409 204,506
				(1,727,989)
CASH FLOWS FROM FINANCING ACTIVITIES	CASH ELOWS FROM FINANCING ACTIVITIES			
		24(a)	(05.770)	(02.242)
		24(a)		(92,242)
Net cash provided by (used In) financing activities (95,779) (92,242)	Net cash provided by (used in) financing activities		(95,779)	(92,242)
Net increase (decrease) in cash held 1,092,923 294,896	Net increase (decrease) in cash held		1,092,923	294,896
Cash at beginning of year 11,125,672 10,830,776	Cash at beginning of year		11,125,672	10,830,776
Cash and cash equivalents at the end of the year 12,218,595 11,125,672	Cash and cash equivalents at the end of the year		12,218,595	11,125,672

SHIRE OF MERREDIN STATEMENT OF FINANCIAL ACTIVITY FOR THE YEAR ENDED 30 JUNE 2023

	NOTE	2023 Actual	2023 Budget	2022 Actual
		\$	\$	\$
OPERATING ACTIVITIES				
Revenue from operating activities	00	4 707 000	4 705 500	4.007.044
General rates	22 22	4,787,289	4,785,500	4,607,841
Rates excluding general rates Grants, subsidies and contributions	22	63,201	65,700	63,201 4,086,381
Fees and charges		4,777,148 955,099	1,026,200 906,300	4,086,381 849,001
Interest revenue		249,447	109,000	72,235
Other revenue		327,025	252,700	339,640
Profit on asset disposals		166,999	157,200	14,418
Fair value adjustments to financial assets at fair value through profit or loss	4(b)	6,450	0	6,994
,	1,47	11,332,658	7,302,600	10,039,711
Expenditure from operating activities				
Employee costs		(4,132,657)	(3,867,020)	(3,920,669)
Materials and contracts		(3,215,451)	(3,689,090)	(3,253,782)
Utility charges		(448,133)	(345,960)	(303,268)
Depreciation		(5,875,660)	(3,607,000)	(5,085,197)
Finance costs		(20,850)	(52,100)	(24,399)
Insurance		(233,996)	(157,770)	(205,427)
Other expenditure		(320,434)	(229,900)	(356,443)
Loss on asset disposals		(150,546)	(231,600)	(43,541)
		(14,397,727)	(12,180,440)	(13,192,726)
Non-cash amounts excluded from operating activities	23(a)	5,920,898	3,681,400	5,095,231
Amount attributable to operating activities		2,855,829	(1,196,440)	1,942,216
INVESTING ACTIVITIES				
Inflows from investing activities				
Capital grants, subsidies and contributions		2,545,283	7,205,800	1,750,640
Proceeds from disposal of assets		547,448	461,000	204,506
Proceeds from financial assets at amortised cost - self supporting loans	24(a)	35,080	33,410	33,409
	• • •	3,127,811	7,700,210	1,988,555
Outflows from investing activities				
Purchase of property, plant and equipment	8(a)	(1,431,767)	(2,252,100)	(669,417)
Purchase and construction of infrastructure	9(a)	(2,916,520)	(9,136,800)	(3,047,127)
		(4,348,287)	(11,388,900)	(3,716,544)
Amount attributable to investing activities	-	(1,220,476)	(3,688,690)	(1,727,989)
FINANCING ACTIVITIES				
Inflows from financing activities		<u>.</u>		_
Proceeds from borrowings	24(a)	0	1,300,000	0
Transfers from reserve accounts	25	687,193	1,652,300	300,000
Outflows from financing activities		687,193	2,952,300	300,000
	24/0)	(05.770)	(147 700)	(02.242)
Repayment of borrowings Transfers to reserve accounts	24(a) 25	(95,779) (649,282)	(147,700) (46,000)	(92,242) (1,500,955)
Transiers to reserve accounts	- 25	(745,061)	(193,700)	(1,593,197)
	_			
Amount attributable to financing activities	-	(57,868)	2,758,600	(1,293,197)
MOVEMENT IN SURPLUS OR DEFICIT				
Surplus or deficit at the start of the financial year	23(b)	2,356,761	2,254,300	3,435,731
Amount attributable to operating activities		2,855,829	(1,196,440)	1,942,216
Amount attributable to investing activities		(1,220,476)	(3,688,690)	(1,727,989)
Amount attributable to financing activities	<u>:</u>	(57,868)	2,758,600	(1,293,197)
Surplus or deficit after imposition of general rates	23(b)	3,934,246	127,770	2,356,761

SHIRE OF MERREDIN FOR THE YEAR ENDED 30 JUNE 2023 INDEX OF NOTES TO THE FINANCIAL REPORT

Note 1	Basis of Preparation	9
Note 2	Revenue and Expenses	10
Note 3	Cash and Cash Equivalents	12
Note 4	Other Financial Assets	12
Note 5	Trade and Other Receivables	13
Note 6	Inventories	14
Note 7	Other Assets	15
Note 8	Property, Plant and Equipment	16
Note 9	Infrastructure	18
Note 10	Fixed Assets	20
Note 11	Trade and Other Payables	22
Note 12	Other Liabilities	23
Note 13	Borrowings	24
Note 14	Employee Related Provisions	25
Note 15	Revaluation Surplus	26
Note 16	Restrictions Over Financial Assets	27
Note 17	Undrawn Borrowing Facilities and Credit Standby Arrangements	27
Note 18	Contingent Liability	28
Note 19	Capital Commitments	28
Note 20	Related Party Transactions	29
Note 21	Other Significant Accounting Policies	31
nformation	required by legislation	
Note 22	Rating Information	32
Note 23	Determination of Surplus or Deficit	33
Note 24	Borrowing	34
Note 25	Reserve accounts	35

1. BASIS OF PREPARATION

The financial report of Shire of Merredin which is a Class 3 Local Government comprises general purpose financial statements which have been prepared in accordance with the Local Government Act 1995 and accompanying regulations.

Local Government Act 1995 requirements

Section 6.4(2) of the Local Government Act 1995 read with the Local Government (Financial Management) Regulations 1996 prescribe that the financial report be prepared in accordance with the Local Government Act 1995 and, to the extent that they are not inconsistent with the Act, the Australian Accounting Standards. The Australian Accounting Standards (as they apply to local governments and not-forprofit entities) and Interpretations of the Australian Accounting Standards Board were applied except for disclosure requirements of:

- AASB 7 Financial Instruments Disclosures
- AASB 16 Leases paragraph 58
- AASB 101 Presentation of Financial Statements paragraph 61
- AASB 107 Statement of Cash Flows paragraphs 43 and 45
- AASB 116 Property, Plant and Equipment paragraph 79
- AASB 137 Provisions, Contingent Liabilities and Contingent Assets paragraph 85

 AASB 140 Investment Property paragraph 75(f)
- AASB 1052 Disaggregated Disclosures paragraph 11
- AASB 1054 Australian Additional Disclosures paragraph 16

The Local Government (Financial Management) Regulations 1996 specify that vested land is a right-of-use asset to be measured at cost, and is considered a zero cost concessionary lease. All right-of-use assets under zero cost concessionary leases are measured at zero cost rather than at fair value, except for vested improvements on concessionary land leases such as roads, buildings or other infrastructure which continue to be reported at fair value, as opposed to the vested land which is measured at zero cost. The measurement of vested improvements at fair value is a departure from AASB 16 which would have required the Shire to measure any vested improvements at zero cost.

Accounting policies which have been adopted in the preparation of this financial report have been consistently applied unless stated otherwise. Except for cash flow and rate setting information, the financial report has been prepared on the accrual basis and is based on historical costs, modified, where applicable, by the measurement at fair value of selected non-current assets, financial assets and liabilities.

The local government reporting entity All funds through which the Shire controls resources to carry on its

functions have been included in the financial statements forming part of this financial report.

Judgements and estimates

The preparation of a financial report in conformity with Australian Accounting Standards requires management to make judgements, estimates and assumptions that effect the application of policies and reported amounts of assets and liabilities, income and expenses.

The estimates and associated assumptions are based on historical experience and various other factors that are believed to be reasonable under the circumstances; the results of which form the basis of making the judgements about carrying values of assets and liabilities that are not readily apparent from other sources. Actual results may differ from these estimates

The balances, transactions and disclosures impacted by accounting estimates are as follows:

- · estimated fair value of certain financial assets
- · impairment of financial assets
- · estimation of fair values of land and buildings, and infrastructure.

Initial application of accounting standards

During the current year, the following new or revised Australian Accounting Standards and Interpretations were applied for the

- · AASB 2020-3 Amendments to Australian Accounting Standards -Annual Improvements 2018-2020 and Other Amendments
- AASB 2020-6 Amendments to Australian Accounting Standards -Classification of Liabilities as Current or Non-current -Deferral of Effective Date
- AASB 2021-7a Amendments to Australian Accounting Standards - Effective Date of Amendments to AASB 10 and AASB 128 and Editorial Corrections [general editorials]
- AASB 2022-3 Amendments to Australian Accounting Standards Illustrative Examples for Not-for-Profit Entities accompanying AASB 15

These amendments have no material impact on the current annual financial report

New accounting standards for application in future years The following new accounting standards will have application to local government in future years:

- AASB 2014-10 Amendments to Australian Accounting Standards - Sale or Contribution of Assets between an Investor and its Associate or Joint Venture
- AASB 2020-1 Amendments to Australian Accounting Standards -Classification of Liabilities as Current or Non-current
- AASB 2021-2 Amendments to Australian Accounting Standards -Disclosure of Accounting Policies or Definition of Accounting Estimates
- This standard will result in a terminology change for significant accounting policies
- AASB 2021-7c Amendments to Australian Accounting Standards - Effective Date of Amendments to AASB 10 and AASB 128 and Editorial Corrections [deferred AASB 10 and AASB 128 amendments in AASB 2014-10 apply]
- AASB 2022-5 Amendments to Australian Accounting Standards Lease Liability in a Sale and Leaseback
- AASB 2022-6 Amendments to Australian Accounting Standards - Non-current Liabilities with Covenants
- AASB 2022-7 Editorial Corrections to Australian Accounting Standards and Repeal of Superseded and Redundant Standards
- AASB 2022-10 Amendments to Australian Accounting Standards - Fair Value Measurement of Non-Financial Assets of Not-for-Profit Public Sector Entities

The amendment may result in changes to the fair value of non-financial assets. The impact is yet to be quantified. Except as described above these amendments are not expected to have any material impact on the financial report on initial application.

2. REVENUE AND EXPENSES

(a) Revenue

Contracts with customers
Recognition of revenue is dependant on the source of revenue and the associated terms and conditions associated with each source of revenue and recognised as follows:

Revenue Category	Nature of goods and services	When obligations typically satisfied	Payment terms	Returns/Refunds/ Warranties	Timing of revenue recognition
Grants, subsidies and contributions	Community events, minor facilities, research, design, planning evaluation and services	Over time	Fixed terms transfer of funds based on agreed milestones and reporting	Contract obligation if project not complete	Output method based on project milestones and/or completion date matched to performance obligations
Fees and charges - licences, registrations, approvals	Building, planning, development and animal management.	Single point in time	Full payment prior to issue	None	On payment of the licence, registration or approval
Fees and charges - waste management entry fees	Waste treatment, recycling and disposal service at disposal sites	Single point in time	Payment in advance at gate or on normal trading terms if credit provided	None	On entry to facility
Fees and charges - sale of stock	Aviation fuel, kiosk and visitor centre stock	Single point in time	In full in advance, on 15 day credit	Refund for faulty goods	At point of sale
Other revenue - private works	Contracted private works	Single point in time	Monthly in arrears	None	At point of service

Consideration from contracts with customers is included in the transaction price.

Revenue Recognition

Revenue recognised during the year under each basis of recognition by nature of goods or services is provided in the table below:

For the year ended 30 June 2023

Nature	Contracts with customers	Capital grant/contributions	Statutory Requirements	Other	Total
	\$	\$	\$.	\$	\$
Rates	4,850,490	0 .	0	· · · · · · · · · · · · · · · · · · ·	4,850,490
Grants, subsidies and contributions	4,777,148	0	0	0	4,777,148
Fees and charges	955,099	. 0	0	0	955,099
Interest revenue	12,075	. 0	60,632	176,740	249,447
Other revenue	327,025	0	0	.0	327,025
Capital grants, subsidies and contributions	0	2,512,864	0	32,419	2,545,283
Total	10,921,837	2,512,864	60,632	209,159	13,704,492

For the year ended 30 June 2022

	Contracts with	Capital	Statutory		
Nature	customers	grant/contributions	Requirements	Other	Total
	\$	\$	\$	\$	\$
Rates	4,671,042	0	0	0	4,671,042
Grants, subsidies and contributions	4,086,381	0	0	0	4,086,381
Fees and charges	849,001	0	0	0	849,001
Interest revenue	13,776	0	56,965	1,494	72,235
Other revenue	339,640	0	0	0	339,640
Capital grants, subsidies and contributions	0	1,750,640	0	0	1,750,640
Total	9,959,840	1,750,640	56,965	1,494	11,768,939

2. REVENUE AND EXPENSES (Continued)

(a) Revenue (Continued)		2023	2022
	Note	Actual	Actual
		\$	\$
Interest revenue			
Financial assets at amortised cost - self supporting loans		12.075	13,776
Interest on reserve account funds		120,917	. 0
Trade and other receivables overdue interest		60,632	56,965
Other interest revenue		55,823	1,494
		249,447	72,235
The 2023 original budget estimate in relation to:			
Trade and other receivables overdue interest was \$18,000			
Fees and charges relating to rates receivable			
Charges on instalment plan		16,774	16,796
The 2023 original budget estimate in relation to:			
Charges on instalment plan was \$17,000			
(b) Expenses			
(b) Expenses			
Auditors remuneration			
- Audit of the Annual Financial Report		29,250	26,000
- Other services – grant acquittals		2,850	0
		32,100	26,000
Employee Costs			
Employee benefit costs		3,895,948	3,713,782
Other employee costs		236,709	206,887
		4,132,657	3,920,669
Finance costs			
Interest and financial charges paid/payable for lease			
liabilities and financial liabilities not at fair value			
through profit or loss		20,850	24,399
		20,850	24,399
Other expenditure			
Impairment losses on rates and statutory receivables		57,263	163,248
Sundry expenses		263,171	193,195
		320,434	356,443

3. CASH AND CASH EQUIVALENTS

ONOTIVIND ONOTI EQUITALENTO	MOLE	2020	LULL
		\$	\$
Cash at bank and on hand	:	12,218,595	11,125,672
Total cash and cash equivalents		12,218,595	11,125,672
Held as			
- Unrestricted cash and cash equivalents		3,953,952	2,470,321
- Restricted cash and cash equivalents	<u>-</u>	8,264,643	8,655,351
		12,218,595	11,125,672

SIGNIFICANT ACCOUNTING POLICIES

Cash and cash equivalents

Cash and cash equivalents include cash on hand, cash at bank, deposits available on demand with banks and other short term highly liquid investments with original maturities of three months or less that are readily convertible to known amounts of cash and which are subject to an insignificant risk of changes in value.

Bank overdrafts are reported as short term borrowings in current liabilities in the statement of financial position.

Restricted financial assets

2023

Note

Restricted financial asset balances are not available for general use by the local government due to externally imposed restrictions. Restrictions are specified in an agreement, contract or legislation. This applies to reserve accounts, unspent grants, subsidies and contributions and unspent loans that have not been fully expended in the manner specified by the contributor, legislation or loan agreement and for which no liability has been recognised.

2022

4 OTHER FINANCIAL ASSETS

4. OTHER FINANCIAL ASSETS	2023	2022
	\$	\$
(a) Current assets		
Financial assets at amortised cost	36,834	35,080
	36,834	35,080
Other financial assets at amortised cost		
Self supporting loans receivable	36,834	35,080
	36,834	35,080
Held as		
- Unrestricted other financial assets at amortised cost	36,834	35,080
	36,834	35,080
(b) Non-current assets		
Financial assets at amortised cost	189,863	226,697
Financial assets at fair value through profit or loss	142,607	136,156
5 ,	332,470	362,853
Financial assets at amortised cost		
Self supporting loans receivable	189,863	226,697
Con capporang touris receivable	189,863	226,697
	,00,000	220,007
Financial assets at fair value through profit or loss		
Units in Local Government House Trust - opening balance	136,157	129,162
Movement attributable to fair value increment	6,450	6,994
Units in Local Government House Trust - closing balance	142 607	136 156

Loans receivable from clubs/institutions have the same terms and conditions as the related borrowing disclosed in Note 24(a) as self supporting loans. Fair value of financial assets at fair value through profit or loss is determined from the net asset value of the units held in the Trust at balance date as compiled by WALGA.

SIGNIFICANT ACCOUNTING POLICIES

Other financial assets at amortised cost
The Shire classifies financial assets at amortised cost if both of

the following criteria are met:

- the asset is held within a business model whose objective is to collect the contractual cashflows, and
- the contractual terms give rise to cash flows that are solely payments of principal and interest.

Fair values of financial assets at amortised cost are not materially different to their carrying amounts, since the interest receivable on those assets is either close to current market rates or the assets are of a short term nature. Non-current financial assets at amortised cost fair values are based on discounted cash flows using a current market rates. They are classified as level 2 fair values in the fair value hierarchy (see Note 21 (i)) due to the observable market rates).

Interest received is presented under cashflows from operating activities in the Statement of Cash Flows where it is earned from financial assets that are held for cash management purposes.

Financial assets at fair value through profit or loss
The Shire has elected to classify the following financial assets at fair value through profit or loss:

- debt investments which do not qualify for measurement at either amortised cost or fair value through other comprehensive income.
- equity investments which the Shire has elected to recognise as fair value gains and losses through profit or loss.

5. TRADE AND OTHER RECEIVABLES

Note 2023	2022
\$	\$
733,267	696,690
253,215	183,998
0	247
(24,156)	(44,208)
10,712	2,285
16	125,824
973,054	964,836
111,077	134,382
111,077	134,382
	\$ 733,267 253,215 0 (24,156) 10,712 16 973,054

NI -4-

SIGNIFICANT ACCOUNTING POLICIES

Rates and statutory receivables

Rates and statutory receivables are non-contractual receivables arising from statutory requirements and include amounts due from ratepayers for unpaid rates and service charges and other statutory charges or fines.

Rates and statutory receivables are recognised when the taxable event has occurred and can be measured reliably.

Trade receivables

Trade receivables are amounts receivable from contractual arrangements with customers for goods sold, services performed or grants or contributions with sufficiently specific performance obligations as part of the ordinary course of business.

Other receivables

Other receivables are amounts receivable from contractual arrangements with third parties other than contracts with customers including grants for the construction of recognisable non financial assets.

Measurement

Trade and other receivables are recognised initially at the amount of the transaction price, unless they contain a significant financing component, and are to be recognised at fair value.

Classification and subsequent measurement

Receivables which are generally due for settlement within 30 days except rates receivables which are expected to be collected within 12 months are classified as current assets. All other receivables such as, deferred pensioner rates receivable after the end of the reporting period are classified as non-current assets.

Trade and other receivables are held with the objective to collect the contractual cashflows and therefore the Shire measures them subsequently at amortised cost using the effective interest rate method.

Due to the short term nature of current receivables, their carrying amount is considered to be the same as their fair value. Non-current receivables are indexed to inflation, any difference between the face value and fair value is considered immaterial.

6. INVENTORIES

	Note	2023	2022
Current		\$	\$
Fuel and materials		32,708	10,101
		32,708	10,101
Non-current			
Land held for resale		184,000	244,000
	_	184,000	244,000
The following movements in inventories occurred during the year:			
Balance at beginning of year		254,101	254,610
Inventories expensed during the year		(370,882)	(362,482)
Additions to inventory	<u>*</u>	333,489	361,973
Balance at end of year	:	216,708	254,101

SIGNIFICANT ACCOUNTING POLICIES

General

Inventories are measured at the lower of cost and net realisable value.

Net realisable value is the estimated selling price in the ordinary course of business less the estimated costs of completion and the estimated costs necessary to make the sale.

Land held for resale

Land held for development and resale is valued at the lower of cost and net realisable value. Cost includes the cost of acquisition, development, borrowing costs and holding costs until completion of development.

Land held for resale (Continued)

Borrowing costs and holding charges incurred after development is completed are expensed.

Gains and losses are recognised in profit or loss at the time of signing an unconditional contract of sale if significant risks and rewards, and effective control over the land, are passed onto the buyer at this point.

Land held for resale is classified as current except where it is held as non-current based on the council's intentions to release for sale.

7. OTHER ASSETS

	2023	2022
	\$	\$
Accrued income	8,472	7,538
Contract assets	325,292	124,929
	333,764	132,467

SIGNIFICANT ACCOUNTING POLICIES Other current assets

Other non-financial assets include prepayments which represent payments in advance of receipt of goods or services or that part of expenditure made in one accounting period covering a term extending beyond that period.

Contract assets

Contract assets primarily relate to the Shire's right to consideration for work completed but not billed at the end of the period.

Impairment of assets associated with contracts with customers are detailed at Note 2(b).

8. PROPERTY, PLANT AND EQUIPMENT

(a) Movements in Balances

Movement in the balances of each class of property, plant and equipment between the beginning and the end of the current financial year.

		Buildings -			Furniture		Total property.
	Land	non- specialised	Buildings - specialised	Buildings - Total land and specialised buildings	and	Plant and equipment	plant and
Balance at 1 July 2021	\$ 2,551,000	\$ 2,594,060	1	33,603,047	\$ 176,360	\$ 2,925,960	\$ 36,705,367
Additions	0	0	61,837	61,837	0	607,580	669,417
Disposals	0	0	0	0	0	(233,629)	(233,629)
Revaluation increments / (decrements) transferred to revaluation surplus	(291,000)	1,291,136	(1,359,155)	(359,019)	0	0	(359,019)
Depreciation	0	(96,516)	(727,341)	(823,857)	(22,369)	(363,413)	(1,209,639)
Transfers	0	0	(4,153,236)	(4,153,236)	26,666	(15,868)	(4,142,438)
Balance at 30 June 2022	2,260,000	3,788,680	22,280,092	28,328,772	180,657	2,920,630	31,430,059
Comprises: Gross balance amount at 30 June 2022 Accumulated depreciation at 30 June 2022	2,260,000	6,431,592	42,920,000	51,611,592	288,312	4,825,843	56,725,747
Balance at 30 June 2022	2,260,000	3,788,680	22,280,092	28,328,772	180,657	2,920,630	31,430,059
Additions	12,949	46,794	98,682	158,425	0 1	1,273,342	1,431,767
Disposals	0	0	(106,322)	(106,322)	0	(424,673)	(530,995)
Depreciation	0	(165,707)	(1,119,713)	(1,285,420)	(27,703)	(419,171)	(1,732,294)
Transfers	0	0	0	0	(26,665)	26,665	Ö
Balance at 30 June 2023	2,272,949	3,669,767	21,152,739	27,095,455	126,289	3,376,793	30,598,537
Comprises: Gross balance amount at 30 June 2023 Accumulated depreciation at 30 June 2023	2,272,949	6,478,386	42,593,682	51,345,017	261,645	5,440,922	57,047,584
Balance at 30 June 2023	2,272,949	3,669,767	21,152,739	27,095,455	126,289	3,376,793	30,598,537

8. PROPERTY, PLANT AND EQUIPMENT (Continued)

(b) Carrying Value Measurements

Inputs Used		Price per hectare / market borrowing rate	Price per square metre / market borrowing rate	Construction costs and current condition, residual vales and remaining usefel life assessments inputs
Date of Last Valuation		June 2022	June 2022	June 2022
Basis of Valuation		Independent registered valuer	Independent registered valuer	Independent registered valuer
Valuation Technique		Market approach using recent observable market data for similar properites	Market approach using recent observable market data for similar properites	Cost approach using curreent replacement cost
Fair Value Hierarchy		Ø	2	м
Asset Class	(i) Fair Value Land and buildings	Land	Buildings - non-specialised	Buildings - specialised

Level 3 inputs are based on assumptions with regards to future values and patterns of consumption utilising current information. If the basis of these assumptions were varied, they have the potential to result in a significantly higher or lower fair value measurement.

During the period there were no changes in the valuation techniques used by the local government to determine the fair value of property, plant and equipment using either level 2 or level 3 inputs.

Purchase cost	Purchase cost
N/A	N/A
Cost	Cost
N/A	N/A
(ii) Cost Furniture and equipment	Plant and equipment

9. INFRASTRUCTURE

(a) Movements in Balances

Movement in the balances of each class of infrastructure between the beginning and the end of the current financial year.

				Other	
		Other	Other	infrastructure -	
	Infrastructure -	infrastructure -	infrastructure -	Parks & Ovals and	Total
	Roads	Drainage	Footpaths	Other	Infrastructure
	69	₩	₩.	49	ь
Balance at 1 July 2021	131,791,239	11,375,627	6,515,828	5,273,738	154,956,432
Additions	1,735,613	0	109,567	1,201,947	3,047,127
Depreciation	(2,672,251)	(631,570)	(291,652)	(280,085)	(3,875,558)
Transfers	0	0	0	4,142,435	4,142,435
Balance at 30 June 2022	130,854,601	10,744,057	6,333,743	10,338,035	158,270,436
Comprises: Gross balance at 30 June 2022	177,098,224	24,106,455	9,334,719	11,980,585	222,519,983
Accumulated depreciation at 30 June 2022	(46,243,623)	(13,362,398)	(3,000,976)	(1,642,550)	(64,249,547)
Balance at 30 June 2022	130,854,601	10,744,057	6,333,743	10,338,035	158,270,436
Additions	1,679,121	0	0	1,237,399	2,916,520
Revaluation increments / (decrements) transferred to revaluation surplus	60,079,092	(4,266,110)	(2,207,141)	(4,859,779)	48,746,062
Depreciation	(2,699,502)	(631,569)	(292,175)	(520,119)	(4.143.365)
Balance at 30 June 2023	189,913,312	5,846,378	3,834,427	6,195,536	205,789,653
Comprises:	3				
Gross balance at 30 June 2023	246,853,636	16,163,100	5,327,644	12,092,751	280,437,131
Accumulated depreciation at 30 June 2023	(56,940,324)	(10,316,722)	(1,493,217)	(5,897,215)	(74,647,478)
Balance at 30 June 2023	189,913,312	5,846,378	3,834,427	6,195,536	205,789,653

9. INFRASTRUCTURE (Continued)

(b) Carrying Value Measurements

Date of Last Valuation Inputs Used	June 2023 Replacement costs, condition rating, fair value and useful like assessments inputs.	June 2023 Replacement costs, condition rating, fair value and useful like assessments inputs.	June 2023 Replacement costs, condition rating, fair value and useful like assessments inputs.	June 2023 Replacement costs, condition rating, fair value and useful like assessments inputs.
Basis of Valuation	Independent Registered Valuer	Independent Registered Valuer	Independent Registered Valuer	Independent Registered Valuer
Valuation Technique	Cost Approach (using current replacement cost)			
Fair Value Hierarchy	ო	ო	ю	ю
(i) Fair Value	Infrastructure - Roads	Other infrastructure - Drainage	Other infrastructure - Footpaths	Other infrastructure - Parks & Ovals and Other

Level 3 inputs are based on assumptions with regards to future values and patterns of consumption utilising current information. If the basis of these assumptions were varied, they have the potential to result in a significantly higher or lower fair value measurement.

During the period there were no changes in the valuation techniques used to determine the fair value of infrastructure using level 3 inputs.

10. FIXED ASSETS

(a) Depreciation

Depreciation rates

Typical estimated useful lives for the different asset classes for the current and prior years are included in the table below:

Asset Class	Useful life
Land	not depreciated
Buildings - non-specialised	20 to 80 years
Buildings - specialised	20 to 80 years
Furniture and equipment	5 to 10 years
Plant and equipment	6 to 15 years
Infrastructure - Roads - Subgrade	not depreciated
Infrastructure - Roads - Pavement	60 to 120 years
Infrastructure - Roads - Surface	20 to 60 years
Other infrastructure - Footpaths	30 to 60 years
Other infrastructure - Parks & Ovals and Other	10 to 100 years
Other infrastructure - Drainage	10 to 80 years

10. FIXED ASSETS (Continued)

SIGNIFICANT ACCOUNTING POLICIES Fixed assets

Each class of fixed assets within either property, plant and equipment or infrastructure, is carried at cost or fair value (as indicated), less any accumulated depreciation and impairment losses.

Initial recognition and measurement for assets held at cost Plant and equipment including furniture and equipment is recognised at cost on acquisition in accordance with *Financial Management Regulation 17A*. Where acquired at no cost, the asset is initially recognised at fair value. Assets held at cost are depreciated and assessed for indicators of impairment annually.

Initial recognition and measurement between mandatory revaluation dates for assets held at fair value Assets for which the fair value as at the date of acquisition is under \$5,000 are not recognised as an asset in accordance with Financial Management Regulation 17A (5). These assets are expensed immediately.

Where multiple individual low value assets are purchased together as part of a larger asset or collectively forming a larger asset exceeding the threshold, the individual assets are recognised as one asset and capitalised.

Upon initial recognition, cost is determined as the amount paid (or other consideration given) to acquire the assets, plus costs incidental to the acquisition. For assets acquired at zero cost or otherwise significantly less than fair value, cost is determined as fair value at the date of acquisition. The cost of non-current assets constructed by the Shire includes the cost of all materials used in construction, direct labour on the project and an appropriate proportion of variable and fixed overheads.

Individual assets that are land, buildings, infrastructure and investment properties acquired between scheduled revaluation dates of the asset class in accordance with the Shire's revaluation policy, are recognised at cost and disclosed as being at fair value as management believes cost approximates fair They are subject to subsequent revaluation at the next revaluation date consistent with *Financial Management Regulation 17A(4)*.

Revaluation

The fair value of land, buildings and infrastructure is determined at least every five years in accordance with the regulatory framework. This includes buildings and infrastructure items which were pre-existing improvements (i.e. vested improvements) on vested land acquired by the Shire.

At the end of each period, the carrying amount for each asset class is reviewed and, where appropriate, the fair value is updated to reflect current market conditions consistent with Financial Management Regulation 17A(2) which requires land, buildings, infrastructure and vested improvements to be shown at fair value.

Revaluation (continued)

For property, plant and equipment and infrastructure, increases in the carrying amount arising on revaluation of asset classes are credited to a revaluation surplus in equity. Decreases that offset previous increases of the same class of asset are recognised against revaluation surplus directly in equity. All other decreases are recognised in profit or loss. Subsequent increases are then recognised in profit or loss to the extent they reverse a net revaluation decrease previously recognised in profit or loss for the same class of asset.

Depreciation

The depreciable amount of all property, plant and equipment and infrastructure, are depreciated on a straight-line basis over the individual asset's useful life from the time the asset is held ready for use. Leasehold improvements are depreciated over the shorter of either the unexpired period of the lease or the estimated useful life of the improvements.

The assets residual values and useful lives are reviewed, and adjusted if appropriate, at the end of each reporting period.

Depreciation on revaluation

When an item of property, plant and equipment and infrastructure is revalued, any accumulated depreciation at the date of the revaluation is treated in the following way:

(i) The gross carrying amount is adjusted in a manner that is consistent with the revaluation of the carrying amount of the asset.

Amortisation

All intangible assets with a finite useful life, are amortised on a straight-line basis over the individual asset's useful life from the time the asset is held ready for use.

The residual value of intangible assets is considered to be zero and the useful life and amortisation method are reviewed at the end of each financial year.

Amortisation is included within depreciation in the Statement of Comprehensive Income.

Impairment

An asset's carrying amount is written down immediately to its recoverable amount if the asset's carrying amount is greater than its estimated recoverable amount.

Gains or losses on disposal

Gains and losses on disposals are determined by comparing proceeds with the carrying amount. These gains and losses are included in the Statement of Comprehensive Income in the period in which they arise.

11. TRADE AND OTHER PAYABLES

	***	\$
Current		
Sundry creditors	278,819	457,211
Prepaid rates	150,508	129,570
Accrued payroll liabilities	107,139	20,012
Bonds and deposits held	121,792	41,068
Other Accrued Expenses	122,540	12,791
Other payables - ESL Liability	0	803
Accrued Interest	6,851	8,220
	787,649	669,675

SIGNIFICANT ACCOUNTING POLICIES Financial liabilities

Financial liabilities are initially recognised at fair value when the Shire becomes a party to the contractual provisions of the instrument.

Non-derivative financial liabilities (excluding financial guarantees) are subsequently measured at amortised cost.

Financial liabilities are derecognised where the related obligations are discharged, cancelled or expired. The difference between the carrying amount of the financial liability extinguished or transferred to another party and any consideration paid, including the transfer of non-cash assets or liabilities assumed, is recognised in profit or loss.

Trade and other payables

2023

Trade and other payables represent liabilities for goods and services provided to the Shire prior to the end of the financial year that are unpaid and arise when the Shire becomes obliged to make future payments in respect of the purchase of these goods and services. The amounts are unsecured, are recognised as a current liability and are usually paid within 30 days of recognition. The carrying amounts of trade and other payables are considered to be the same as their fair values, due to their short-term nature.

2022

Prepaid rates

Prepaid rates are, until the taxable event has occurred (start of the next financial year), refundable at the request of the ratepayer. Rates received in advance are initially recognised as a financial liability. When the taxable event occurs, the financial liability is extinguished and the Shire recognises income for the prepaid rates that have not been refunded.

12. OTHER LIABILITIES	2023	2022			
Current	\$	\$			
Contract liabilities	86,792	690,949			
Capital grant/contributions liabilities	1,201,978	950,618			
	1,288,770	1,641,567			
Reconciliation of changes in contract liabilities					
Opening balance	690,949	696,814			
Additions	86,792	690,949			
Revenue from contracts with customers included as a contract		·			
liability at the start of the period	(690,949)	(696,814)			
	86,792	690,949			

The Shire expects to satisfy the performance obligations, from contracts with customers unsatisfied at the end of the reporting period, within the next 12 months.

Performance obligations in relation to capital grant/contribution liabilities are satisfied as project milestones are met or completion of construction or acquisition of the asset.

SIGNIFICANT ACCOUNTING POLICIES **Contract liabilities**

Contract liabilities represent the Shire's obligation to

transfer goods or services to a customer for which the Shire has received consideration from the customer.

Contract liabilities represent obligations which are not yet satisfied. Contract liabilities are recognised as revenue when the performance obligations in the contract are satisfied.

Capital grant/contribution liabilities

Capital grant/contribution liabilities represent the Shire's obligations to construct recognisable non-financial assets to identified specifications to be controlled by the Shire which are yet to be satisfied. Capital grant/contribution liabilities are recognised as income when the obligations in the contract are satisfied.

Fair values for non-current capital grant/contribution liabilities, not expected to be extinguished within 12 months, are based on discounted cash flows of expected cashflows to satisfy the obligations using a current borrowing rate. They are classified as level 3 fair values in the fair value hierarchy (see Note 21(i)) due to the unobservable inputs, including own credit risk.

13. BORROWINGS

		2023			2022			
	Note	Current	Non-current	Total	Current	Non-current	Total	
Secured		\$	\$	\$	\$	\$	\$	
Debentures	· _	99,461	389,989	489,450	95,779	489,450	585,229	
Total secured borrowings	24(a)	99,461	389,989	489,450	95,779	489,450	585,229	

Secured liabilities and assets pledged as security

Debentures, bank overdrafts and bank loans are secured by a floating charge over the assets of the Shire of Merredin.

The Shire of Merredin has complied with the financial covenants of its borrowing facilities during the 2023 and 2022 years.

SIGNIFICANT ACCOUNTING POLICIES

Borrowing costs

Borrowing costs are recognised as an expense when incurred except where they are directly attributable to the acquisition, construction or production of a qualifying asset. Where this is the case, they are capitalised as part of the cost of the particular asset until such time as the asset is substantially ready for its intended use or sale.

Fair values of borrowings are not materially different to their carrying amounts, since the interest payable on those borrowings is either close to current market rates or the borrowings are of a short term nature. Borrowings fair values are based on discounted cash flows using a current borrowing rate. They are classified as level 3 fair values in the fair value hierarchy (see Note 21(i)) due to the unobservable inputs, including own credit risk.

Risk

Details of individual borrowings required by regulations are provided at Note 24(a).

14. EMPLOYEE RELATED PROVISIONS

Employee	Dalatad	Provisions
Emblovee	Related	Provisions

	2023	2022
Current provisions	\$	\$
Employee benefit provisions		
Annual leave	329,317	293,251
Long service leave	242,268	258,037
	571,585	551,288
Total current employee related provisions	571,585	551,288
Non-current provisions		
Employee benefit provisions		
Long service leave	52,979	68,143
	52,979	68,143
Total non-current employee related provisions	52,979	68,143
Total employee related provisions	624,564	619,431

Provision is made for benefits accruing to employees in respect of wages and salaries, annual leave and long service leave and associated on costs for services rendered up to the reporting date and recorded as an expense during the period the services are delivered.

SIGNIFICANT ACCOUNTING POLICIES

Employee benefits

The Shire's obligations for employees' annual leave, long service leave and other employee leave entitlements are recognised as employee related provisions in the Statement of Financial Position.

Short-term employee benefits

Provision is made for the Shire's obligations for short-term employee benefits. Short-term employee benefits are benefits (other than termination benefits) that are expected to be settled wholly before 12 months after the end of the annual reporting period in which the employees render the related service, including wages, salaries and sick leave. Short-term employee benefits are measured at the (undiscounted) amounts expected to be paid when the obligation is settled.

The Shire's obligations for short-term employee benefits such as wages, salaries and sick leave are recognised as a part of current trade and other payables in the statement of financial position.

Other long-term employee benefits

Long-term employee benefits provisions are measured at the present value of the expected future payments to be made to employees. Expected future payments incorporate anticipated future wage and salary levels, durations of service and employee departures and are discounted at rates determined by reference to market yields at the end of the reporting period on government bonds that have maturity dates that approximate the terms of the obligations. Any remeasurements for changes in assumptions of obligations for other long-term employee benefits are recognised in profit or loss in the periods in which the changes occur.

The Shire's obligations for long-term employee benefits are presented as non-current provisions in its statement of financial position, except where the Shire does not have an unconditional right to defer settlement for at least 12 months after the end of the reporting period, in which case the obligations are presented as current provisions.

15. REVALUATION SURPLUS

	2023 Opening Balance	Total Movement on Revaluation	2023 Closing Balance	2022 Opening Balance	Total Movement on Revaluation	2022 Closing Balance
	\$	\$	\$	\$	\$	\$
Revaluation surplus - Land - freehold land	720,415	0	720,415	1,011,415	(291,000)	720,415
Revaluation surplus - Buildings	23,673,318	0	23,673,318	23,741,337	(68,019)	23,673,318
Revaluation surplus - Furniture and equipment	41,913	0	41,913	41,913	0	41,913
Revaluation surplus - Plant and equipment	1,239,408	0	1,239,408	1,239,408	0	1,239,408
Revaluation surplus - Infrastructure - Roads	65,964,504	60,079,091	126,043,595	65,964,504	0	65,964,504
Revaluation surplus - Other infrastructure - Drainage	30,954,899	(4,266,110)	26,688,789	30,954,899	0	30,954,899
Revaluation surplus - Other infrastructure - Footpaths	11,615,820	(2,207,141)	9,408,679	11,615,820	0	11,615,820
Revaluation surplus - Other infrastructure - Parks & Ovals and						
Other	2,098,980	(4,859,779)	(2,760,799)	2,098,980	0	2,098,980
	136,309,257	48,746,061	185,055,318	136,668,276	(359,019)	136,309,257

16. RESTRICTIONS OVER FINANCIAL ASSETS

		Note	2023 Actual	2022 Actual
	The following classes of financial assets have restrictions imposed by regulations or other externally imposed requirements which limit or direct the purpose for which the resources may be used:		\$	\$
	- Cash and cash equivalents	3	8,264,643	8,655,351
			8,264,643	8,655,351
	The restricted financial assets are a result of the following specific purposes to which the assets may be used:			
	Restricted reserve accounts	25	6,975,873	7,013,784
	Contract liabilities	12	86,792	690,949
	Capital grant liabilities	12	1,201,978	950,618
	Total restricted financial assets		8,264,643	8,655,351
17.	UNDRAWN BORROWING FACILITIES AND CREDIT			
	STANDBY ARRANGEMENTS			
	Bank overdraft limit		150,000	150,000
	Credit card limit		15,000	15,000
	Credit card balance at balance date		5,232	5,462
	Total amount of credit unused		170,232	170,462
	Loan facilities			
	Loan facilities - current		99,461	95,779
	Loan facilities - non-current		389,989	489,450
	Total facilities in use at balance date	: -	489,450	585,229
	Unused loan facilities at balance date		Nil.	Nil

18. CONTINGENT LIABILITIES

In accordance with the *Contaminated Sites Act 2003*, Department of Water and Environmental Regulation (DWER) has classified the following site as 'possibly contaminated – investigation required':

- Merredin Chandler Road Landfill, Lot 500 On Plan 66111, Merredin

Until the Shire conducts an investigation to determine the presence and scope of contamination, assess the risk, and agree with the DWER on the need and criteria for remediation of a risk-based approach, the Shire is unable to estimate the potential costs associated with remediation of these sites. This approach is consistent with the DWER Guidelines.

19. CAPITAL COMMITMENTS

	2023	2022
	\$	\$
Contracted for:		
- capital expenditure projects	5,926,294	7,882,915
- plant & equipment purchases	81,074	0
	6,007,368	7,882,915
Payable:		
- not later than one year	6,007,368	7,882,915

The capital expenditure projects at the end of the current reporting period are for the following:

- Merredin Narambeen Road Construction
- Town Centre & Apex Park Redevelopment
- Merredin Water Tower Conservation Works
- Installation of Standpipe Controller
- Purchase of Light Rigid Truck

The prior year commitments were for the CBD Redevelopment, Apex Park, Reuse Water Network, Cemetery Improvement and Merredin-Narembeen Road projects.

20. RELATED PARTY TRANSACTIONS

(a) Elected Member Remuneration

Fees, expenses and allowances to be paid or reimbursed to elected council members.	Note	2023 Actual	2023 Budget	2022 Actual
		\$	\$	\$
President's annual allowance		14,794	14,800	14,433
	-	14,794	14,800	14,433
Deputy President's annual allowance		3,493	3,600	3,608
		3,493	3,600	3,608
All other council member's meeting attendance fees		71,884	77,500	77,913
		71,884	77,500	77,913
	20(b)	90,171	95,900	95,954

(b) Key Management Personnel (KMP) Compensation

The total of compensation paid to KMP of the	2023 Note Actual	2022 Actual
Shire during the year are as follows:	\$	\$
Short-term employee benefits	771,830	756,913
Post-employment benefits	96,820	88,610
Employee - other long-term benefits	13,120	14,955
Council member costs	20(a) 90,171	95,954
	971,941	956,432

Short-term employee benefits

These amounts include all salary and fringe benefits awarded to KMP except for details in respect to fees and benefits paid to council members which may be separately found in the table above.

Post-employment benefits

These amounts are the current-year's cost of the Shire's superannuation contributions made during the year.

Other long-term benefits

These amounts represent annual leave and long service leave entitlements accruing during the year.

Council member costs

These amounts represent payments of member fees, expenses, allowances and reimbursements during the year.

20. RELATED PARTY TRANSACTIONS

Transactions with related parties

Transactions between related parties and the Shire are on normal commercial terms and conditions, no more favourable than those available to other parties, unless otherwise stated.

No provisions for doubtful debts or guarantees exist in relation to related parties at year end.

In addition to KMP compensation above the following transactions occurred with related parties:	2023 Actual	2022 Actual
	\$	\$
Sale of goods and services	68	0
Purchase of goods and services	104,100	327,228
Amounts payable to related parties:		
Trade and other payables	4,401	0

Related Parties

The Shire's main related parties are as follows:

i. Key management personnel

Any person(s) having authority and responsibility for planning, directing and controlling the activities of the entity, directly or indirectly, including any council member, are considered key management personnel and are detailed in Notes 20(a) and 20(b)

ii. Other Related Parties

Any entity that is controlled by or over which KMP, or close family members of KMP, have authority and responsibility for planning, directing and controlling the activity of the entity, directly or indirectly, are considered related parties in relation to the Shire.

iii. Entities subject to significant influence by the Shire

There were no such entities requiring disclosure during the current or previous year.

SHIRE OF MERREDIN

NOTES TO AND FORMING PART OF THE FINANCIAL REPORT FOR THE YEAR ENDED 30 JUNE 2023

21. OTHER SIGNIFICANT ACCOUNTING POLICIES

a) Goods and services tax (GST)

Revenues, expenses and assets are recognised net of the amount of GST, except where the amount of GST incurred is not recoverable from the Australian Taxation Office (ATO).

Receivables and payables are stated inclusive of GST receivable or payable. The net amount of GST recoverable from, or payable to, the ATO is included with receivables or payables in the statement of financial position.

Cash flows are presented on a gross basis. The GST components of cash flows arising from investing or financing activities which are recoverable from, or payable to, the ATO are presented as operating cash flows

b) Current and non-current classification

The asset or liability is classified as current if it is expected to be settled within the next 12 months, being the Shire's operational cycle. In the case of liabilities where the Shire does not have the unconditional right to defer settlement beyond 12 months, such as vested long service leave, the liability is classified as current even if not expected to be settled within the next 12 months. Inventories held for trading are classified as current or non-current based on the Shire's intentions to release for sale.

c) Rounding off figures
All figures shown in this annual financial report, other than a rate in the dollar, are rounded to the nearest dollar. Amounts are presented in Australian Dollars,

d) Comparative figures

Where required, comparative figures have been adjusted to conform with changes in presentation for the current financial year.

When the Shire applies an accounting policy retrospectively, makes a retrospective restatement or reclassifies items in its financial statements that has a material effect on the statement of financial position, an additional (third) Statement of Financial Position as at the beginning of the preceding period in addition to the minimum comparative financial report is presented.

e) Budget comparative figures

Unless otherwise stated, the budget comparative figures shown in this annual financial report relate to the original budget estimate for the relevant item of disclosure.

f) Superannuation
The Shire contributes to a number of Superannuation Funds on behalf of employees. All funds to which the Shire contributes are defined contribution

g) Fair value of assets and liabilities
Fair value is the price that the Shire would receive to sell the asset or would have to pay to transfer a liability, in an orderly (i.e. unforced) transaction between independent, knowledgeable and willing market participants at the measurement date.

As fair value is a market-based measure, the closest equivalent observable market pricing information is used to determine fair value. Adjustments to market values may be made having regard to the characteristics of the specific asset or liability. The fair values of assets that are not traded in an active market are determined using one or more valuation techniques. These valuation techniques maximise, to the extent possible, the use of observable

To the extent possible, market information is extracted from either the principal market for the asset or liability (i.e. the market with the greatest volume and level of activity for the asset or liability) or, in the absence of such a market, the most advantageous market available to the entity at the end of the reporting period (i.e. the market that maximises the receipts from the sale of the asset after taking into account transaction costs and transport costs).

For non-financial assets, the fair value measurement also takes into account a market participant's ability to use the asset in its highest and best use or to sell it to another market participant that would use the asset in its highest and best use.

h) Interest revenue

Interest revenue is calculated by applying the effective interest rate to the gross carrying amount of a financial asset measured at amortised cost except for financial assets that subsequently become credit-impaired. For credit-impaired financial assets the effective interest rate is applied to the net carrying amount of the financial asset (after deduction of the loss allowance).

I) Fair value hierarchy

AASB 13 requires the disclosure of fair value information by level of the fair value hierarchy, which categorises fair value measurement into one of three possible levels based on the lowest level that an input that is significant to the measurement can be categorised into as follows:

Measurements based on quoted prices (unadjusted) in active markets for identical assets or liabilities that the entity can access at the measurement date.

Level 2

Measurements based on inputs other than quoted prices included in Level 1 that are observable for the asset or liability, either directly or indirectly,

Measurements based on unobservable inputs for the asset or liability.

The fair values of assets and liabilities that are not traded in an active market are determined using one or more valuation techniques. These valuation techniques maximise, to the extent possible, the use of observable market data. If all significant inputs required to measure fair value are observable, the asset or liability is included in Level 2. If one or more significant inputs are not based on observable market data, the asset or liability is included in Level 3.

Valuation techniques

The Shire selects a valuation technique that is appropriate in the circumstances and for which sufficient data is available to measure fair value. The availability of sufficient and relevant data primarily depends on the specific characteristics of the asset or liability being measured. The valuation techniques selected by the Shire are consistent with one or more of the following valuation approaches:

Market approach

Valuation techniques that use prices and other relevant information generated by market transactions for identical or similar assets or liabilities.

Income approach

Valuation techniques that convert estimated future cash flows or income and expenses into a single discounted present value.

Valuation techniques that reflect the current replacement cost of the service

Each valuation technique requires inputs that reflect the assumptions that buyers and sellers would use when pricing the asset or liability, including assumptions about risks. When selecting a valuation technique, the Shire gives priority to those techniques that maximise the use of observable inputs and minimise the use of unobservable inputs. Inputs that are developed using market data (such as publicly available information on actual transactions) and reflect the assumptions that buyers and sellers would generally use when pricing the asset or liability are considered observable, whereas inputs for which market data is not available and therefore are developed using the best information available about such assumptions are considered unobservable

In accordance with Australian Accounting Standards the Shire's assets, other than inventories, are assessed at each reporting date to determine whether there is any indication they may be impaired.

Where such an indication exists, an impairment test is carried out on the asset by comparing the recoverable amount of the asset, being the higher of the asset's fair value less costs to sell and value in use, to the asset's carrying amount.

Any excess of the asset's carrying amount over its recoverable amount is recognised immediately in profit or loss, unless the asset is carried at a revalued amount in accordance with another Standard (e.g. AASB 116) whereby any impairment loss of a revalued asset is treated as a revaluation decrease in accordance with that other Standard.

SHIRE OF MERREDIN
NOTES TO AND FORMING PART OF THE FINANCIAL REPORT
FOR THE YEAR ENDED 30 JUNE 2023

22. RATING INFORMATION

ates
22
nera
g
(a)

i) General Kates											
				2022/23	2022/23	2022/23	2022/23	2022/23	2022/23	2022/23	2021/22
RATE TYPE		Rate in	Number	Actual Rateable	Actual	Actual	Actual	Budget Rate	Budget	Budget Total	Actual
Rate Description	Basis of valuation		Properties	Value*	Revenue	Rates	Revenue	Revenue	Rate	Revenue	Revenue
				45	s	s	\$	s	\$	\$	s
Gross Rental Valuations	Gross rental valuation	11.26	1,270	18,418,577	2,111,283	1,337	2,112,620	2,111,300	0	2,111,300	1,982,692
Rural	Unimproved valuation	1.752	323	116,821,300	1,987,039	287	1,987,626	1,987,380	0	1,987,380	1.916,107
Urban Rural	Unimproved valuation	3.328	46	4,420,650	127,296	0	127,296	127,270	0	127,270	121,396
Mining	Unimproved valuation	3.22	8	265,662	5,128	1,346	6,474	5,140	0	5,140	5,842
Power Generation	Unimproved valuation	3.22	13	5,137,000	164,751	(1,130)	163,621	164,760	0	164,760	157,636
Airstrips	Unimproved valuation	3.22	-	219,000	7,052	0	7,052	7,050	0	7,050	6,288
Total general rates			1,671	145,282,189	4,402,549	2,140	4,404,689	4,402,900	0	4,402,900	4 189 961
		Minimum									
		Payment									
Minimum payment		∽									
Gross Rental Valuations	Gross rental valuation	910	217		197,470	0	197,470	197,470	0	197.470	227,500
Rural	Unimproved valuation	1,130	123		138,990	0	138,990	138,990	0	138,990	141,250
Urban Rural	Unimproved valuation	1,130	35		39,550	0	39,550	39,550	0	39,550	42.940
Mining	Unimproved valuation	200	16		3,200	0	3,200	3,200	0	3,200	2,800
Power Generation	Unimproved valuation	1,130	ო		3,390	0	3,390	3,390	0	3,390	3,390
Airstrips	Unimproved valuation	1,130	0		0	0	0	0	0		
Total minimum payments			394	0	382,600	0	382,600	382,600	0	382,600	417,880
Total general rates and minimum payments	um payments		2.065	145 282 189	4 785 149	2 140	4 787 289	4 785 500	c	A 785 500	A 607 841
Ex-gratia Rates) Ī	201	20,00	o	000,00	10,500,4
Ex-gratia Rates	Gross rental valuation				63,201		63,201	65,700	0	65,700	63,201
Total amount raised from rates (excluding general rates)	es (excluding general rates)		0	0	63,201	0	63,201	65,700	0	65,700	63,201
Total Rates							4,850,490		•	4,851,200	4,671,042
Rate instalment interest Rate overdue interest							18,800 42,964			17,000 36,000	17,647 39,286

The rate revenue was recognised from the rate record as soon as practicable after the Shire resolved to impose rates in the financial year as well as when the rate record was amended to ensure the information in the record was current and correct.

^{*}Rateable Value at time of raising of rate.

23. DETERMINATION OF SURPLUS OR DEFICIT

			2022/23	
		2022/23	Budget	2021/22
		(30 June 2023	(30 June 2023	(30 June 2022
		Carried	Carried	Carried
	6 1=4=			
	Note	Forward)	Forward)	Forward
(a) Non-cash amounts excluded from operating activities		\$	\$	\$
The following non-cash revenue or expenditure has been excluded				
from amounts attributable to operating activities within the Statement of				
Financial Activity in accordance with Financial Management Regulation 32.				
Adjustments to operating activities				
Less: Profit on asset disposals		(166,999)	(157,200)	(14,418)
Less: Fair value adjustments to financial assets at fair value through profit or			(,	Ç, · · - /
loss		(6,450)	0	(6,994)
Add: Loss on disposal of assets		150,546	231,600	43,541
Add: Depreciation		5,875,660	3,607,000	5,085,197
Non-cash movements in non-current assets and liabilities:		0,0.0,000	0,000,000	0,000,.0.
Pensioner deferred rates		23,305	0	(3,310)
Employee benefit provisions		(15,164)	ō	(8,785)
Inventory		60,000	ő	(0,700)
Non-cash amounts excluded from operating activities		5,920,898	3,681,400	5,095,231
		0,010,000	0,001,100	5,555,251
(b) Surplus or deficit after imposition of general rates				
The following current assets and liabilities have been excluded				
from the net current assets used in the Statement of Financial Activity				
in accordance with Financial Management Regulation 32 to				
agree to the surplus/(deficit) after imposition of general rates.				
Adjustments to net current assets				
Less: Reserve accounts	25	(6,975,873)	(5,407,484)	(7,013,784)
Less: Financial assets at amortised cost - self supporting loans	4(a)	(36,834)	0	(35,080)
Add: Current liabilities not expected to be cleared at end of year				
- Current portion of borrowings	13	99,461	147,700	95,779
- Employee benefit provisions		0	(552,420)	0
Total adjustments to net current assets		(6,913,246)	(5,812,204)	(6,953,085)
Net current assets used in the Statement of Financial Activity				
Total current assets		13,594,955	7,345,332	12,268,155
Less: Total current liabilities		(2,747,463)	(1,405,358)	(2,958,309)
Less: Total adjustments to net current assets		(6,913,246)	(5,812,204)	(6,953,085)
Surplus or deficit after imposition of general rates		3,934,246	127,770	2,356,761
- ,		5,504,230	127,770	2,300,701

SHIRE OF MERREDIN NOTES TO AND FORMING PART OF THE FINANCIAL REPORT FOR THE YEAR ENDED 30 JUNE 2023

24. BORROWING AND LEASE LIABILITIES

S
0
_
3
ō
≿
0
Ω
_
ੁਲ
_

				Actual					Budget	jet	
			Principal			Principal				Principal	
	Principal at	Principal at New Loans		Principal at 30 New Loans	New Loans	Repayments	Principal at	Principal at 1	New Loans	Repayments	Principal at
Furpose	1 July 2021	1 July 2021 During 2021-22	During 2021-22	June 2022	During 2022-23	During 2022-23	30 June 2023	July 2022	During 2022-23	During 2022-23	30 June 2023
	G	6	€\$	₩	€	€9-	•	44	ss	G,	so
Central Eastern Accommodation and Care Alliance	382,226	0	(58,833)	323,393	0	(669'09)	262,694	323,393	0	(60,700)	262,693
CBD Revevelopment	0	0	0	0	0	0	0	0	1,300,000	(51,900)	1,248,100
Total	382,226	0	(58,833)	323,393	0	(669'09)	262,694	323,393	1,300,000	(112,600)	1,510,793
Self Supporting Loans											
Memitville	295,246	0	(33,410)		0	(35,080)	226,756	271,506	0	(35,100)	236,406
Total Self Supporting Loans	295,246	0	(33,410)	261,836	0	(32,080)	226,756	271,506	0	(35,100)	236,406
Total Borrowings	677,472	0	(92,243)	585,229	0	(62,779)	489,450	594,899	1,300,000	(147,700)	1,747,199

Self supporting loans are financed by payments from third parties. These are shown in Note 4 as other financial assets at amortised cost. All other loan repayments were financed by general purpose revenue.

Borrowing Finance Cost Payments

	_	oan			Date final	Actual for year Budget for ending	Budget for	Actual for year
Purpose Note	ž	Number	Institution	Interest Rate	Institution Interest Rate payment is due	30 June 2023	30 June 2023	30 June 2022
I Eastern Accommodation and	Care Alliance	217	WATC	3.15%	3/01/2027	\$ (8,775)	\$ (9,700)	\$ (10,623)
Total						(8,775)	(002'6)	(10,623)
Self Supporting Loans Finance Cost Payments Merritville		215	WATC	4.94%	1/10/2028	(12.075)		(13.776)
Total Self Supporting Loans Finance Cost Payments	ost Payments					(12,075)	(12,500)	(13,776)
Total Finance Cost Payments						(20,850)	(20,850) (22,200)	(24,399)

* WA Treasury Corporation

SHIRE OF MERREDIN
NOTES TO AND FORMING PART OF THE FINANCIAL REPORT
FOR THE YEAR ENDED 30 JUNE 2023

	2023	2023	2023	2023	2023	2023	2023	2023	2022	2022	2022	2022
	Actual	Actual	Actual	Actual	Budget	Budget	Budget	Budget	Actual	Actual	Actual	Actual
25. RESERVE ACCOUNTS	Opening Balance	Transfer to	Transfer (from)	Closing Balance	Opening Balance	Transfer to	Transfer (from)	Closing Balance	Opening . Balance	Transfer to	Transfer (from)	Closing Balance
	ક્ક	69	₩	s	69	G	\$	s	s	\$	s	s
Restricted by council												
(a) Plant Replacement Reserve	1,171,986	18,966	(461,824)	729,128	1,171,986	5,000	(650,000)	526,986	916,986	555,000	(300,000)	1,171,986
(b) Buildings Reserve	1,034,508	88,719	0	1,123,227	1,034,508	8,100	(450,000)	592,608	934,508	100,000	0	1,034,508
(c) Land & Development Reserve	1,573,763	26,933	0	1,600,696	1,573,763	12,400	0	1,586,163	1,288,763	285,000	0	1,573,763
(d) Apex Park Redevelopment Reserve	402,393	6,639	(104,561)	304,471	402,393	006	(286,300)	116,993	302,393	100,000	0	402,393
(e) ICT Reserve	316,632	5,352	(28, 155)	293,829	316,632	2,500	0	319,132	316,632	0	0	316,632
(f) Disaster Relief Reserve	247,284	4,232	0	251,516	247,284	1,900	0	249,184	247,284	0	0	247,284
(g) Cummins Street Units Reserve	61,254	843	(15,687)	46,410	61,255	200	0	61,755	61,254	0	0	61,254
(h) Recreation Facilities Reserve	911,064	15,592	0	926,656	911,064	7,200	0	918,264	911,064	0	0	911,064
(i) Waste Management Reserve	374,651	6,412	0	381,063	374,651	2,900	(120,000)	257,551	374,651	0	0	374,651
(j) Unspent Capital Works Reserve	368,575	6,308	0	374,883	368,575	1,600	0	370,175	88,575	280,000	0	368,575
(k) Merredin-Narambeen Road	180,955	462,942	(76,966)	566,931	180,955	100	(146,000)	35,055	0	180,955	0	180,955
(I) Leave reserve	370,719	6,344	0	377,063	370,718	2,900	0	373,618	370,719	0	0	370,719
	7,013,784	649,282	(687,193)	6,975,873	7,013,784	46,000	(1,652,300)	5,407,484	5,812,829	1,500,955	(300,000)	7,013,784

All reserves are supported by cash and cash equivalents and financial assets at amortised cost and are restricted within equity as Reserve accounts.

In accordance with council resolutions or adopted budget in relation to each reserve account, the purpose for which the reserves are set aside and their anticipated date of use are as follows:

Name of reserve account	Purpose of t	Purpose of the reserve account
Restricted by council		
(a) Plant Replacement Reserve	Ongoing	To be utilised to fund future capital plant purchases.
(b) Buildings Reserve	Ongoing	To be utilised to fund future building construction and major maintenance within the Shire of Merredin.
(c) Land & Development Reserve	Ongoing	
(d) Apex Park Redevelopment Reserve	Ongoing	To be utilised to fund the redevelopment of works at Apex Park.
(e) ICT Reserve	Ongoing	To be utilised to fund future information and communicationsd technology (ICT) within the Shire of Merredin.
	Ongoing	To be utilised to contribute to liabilities arising from a declared natural disaster that meets Disaster Recovery Funding Arrangements WA (DRFAWA) eligibility
(f) Disaster Relief Reserve		minimum spend.
(g) Cummins Street Units Reserve	Ongoing	To be utilised to full maintenance and capital costs associated with Council owned units in Cummings Street Merredin.
(h) Recreation Facilities Reserve	Ongoing	
	Ongoing	To be utilised for the collection, transport, storage, treatment, processing, sorting, recycling or disposal of waste; or the provision of receptacles for the
(i) Waste Management Reserve		temporary deposit of waste; or the provision and management of waste facilities, machinery for the disposal of waste and processes for dealing with waste.
(j) Unspent Capital Works Reserve	Ongoing	To be utilised for the quaranting of Grant Monies awaiting completion of Works.
(k) Merredin-Narambeen Road	Ongoing	
(l) Leave reserve	Ongoing	



INDEPENDENT AUDITOR'S REPORT 2023 Shire of Merredin

To the Council of the Shire of Merredin

Opinion

I have audited the financial report of the Shire of Merredin (Shire) which comprises:

- the Statement of Financial Position as at 30 June 2023, and the Statement of Comprehensive Income, Statement of Changes in Equity, Statement of Cash Flows and Statement of Financial Activity for the year then ended
- Notes comprising a summary of significant accounting policies and other explanatory information.

In my opinion, the financial report is:

- based on proper accounts and records
- presents fairly, in all material respects, the results of the operations of the Shire for the year ended 30 June 2023 and its financial position at the end of that period
- in accordance with the *Local Government Act 1995* (the Act) and, to the extent that they are not inconsistent with the Act, the Australian Accounting Standards.

Basis for opinion

I conducted my audit in accordance with Australian Auditing Standards. My responsibilities under those standards are further described in the Auditor's responsibilities for the audit of the financial report section below.

I believe that the audit evidence I have obtained is sufficient and appropriate to provide a basis for my opinion.

Other information

The Chief Executive Officer (CEO) is responsible for the preparation and the Council for overseeing the other information. The other information is the information in the entity's annual report for the year ended 30 June 2023, but not the financial report and my auditor's report.

My opinion on the financial report does not cover the other information and accordingly, I do not express any form of assurance conclusion thereon.

In connection with my audit of the financial report, my responsibility is to read the other information and, in doing so, consider whether the other information is materially inconsistent with the financial report, or my knowledge obtained in the audit or otherwise appears to be materially misstated.

If, based on the work I have performed, I conclude that there is a material misstatement of this other information, I am required to report that fact. I did not receive the other information prior to the date of this auditor's report. When I do receive it, I will read it and if I conclude that there is a material misstatement in this information, I am required to communicate the matter to the CEO and Council and request them to correct the misstated information. If the misstated information is not corrected, I may need to retract this auditor's report and re-issue an amended report.

Responsibilities of the Chief Executive Officer and Council for the financial report

The Chief Executive Officer (CEO) of the Shire is responsible for:

- keeping proper accounts and records
- preparation and fair presentation of the financial report in accordance with the requirements of the Act and, to the extent that they are not inconsistent with the Act, the Australian Accounting Standards
- managing internal control as required by the CEO to ensure the financial report is free from material misstatement, whether due to fraud or error.

In preparing the financial report, the CEO is responsible for:

- assessing the Shire's ability to continue as a going concern
- disclosing, as applicable, matters related to going concern
- using the going concern basis of accounting unless the State Government has made decisions affecting the continued existence of the Shire.

The Council is responsible for overseeing the Shire's financial reporting process.

Auditor's responsibilities for the audit of the financial report

As required by the *Auditor General Act 2006*, my responsibility is to express an opinion on the financial report. The objectives of my audit are to obtain reasonable assurance about whether the financial report as a whole is free from material misstatement, whether due to fraud or error, and to issue an auditor's report that includes my opinion. Reasonable assurance is a high level of assurance but is not a guarantee that an audit conducted in accordance with Australian Auditing Standards will always detect a material misstatement when it exists.

Misstatements can arise from fraud or error and are considered material if, individually or in the aggregate, they could reasonably be expected to influence the economic decisions of users taken on the basis of the financial report. The risk of not detecting a material misstatement resulting from fraud is higher than for one resulting from error, as fraud may involve collusion, forgery, intentional omissions, misrepresentations or the override of internal control.

A further description of my responsibilities for the audit of the financial report is located on the Auditing and Assurance Standards Board website. This description forms part of my auditor's report and can be found at https://www.auasb.gov.au/auditors_responsibilities/ar4.pdf.

My independence and quality management relating to the report on the financial report

I have complied with the independence requirements of the *Auditor General Act 2006* and the relevant ethical requirements relating to assurance engagements. In accordance with ASQM 1 *Quality Management for Firms that Perform Audits or Reviews of Financial Reports and Other Financial Information, or Other Assurance or Related Services Engagements,* the Office of the Auditor General maintains a comprehensive system of quality management including documented policies and procedures regarding compliance with ethical requirements, professional standards and applicable legal and regulatory requirements.

Matters relating to the electronic publication of the audited financial report

This auditor's report relates to the financial report of the Shire of Merredin for the year ended 30 June 2023 included in the annual report on the Shire's website. The Shire's management is responsible for the integrity of the Shire's website. This audit does not provide assurance on the integrity of the Shire's website. The auditor's report refers only to the financial report. It does not provide an opinion on any other information which may have been hyperlinked to/from the annual report. If users of the financial report are concerned with the inherent risks arising from publication on a website, they are advised to contact the Shire to confirm the information contained in the website version.

Jordan Langford-Smith

I Sumpled . Smit

Senior Director Financial Audit

Delegate of the Auditor General for Western Australia

Perth, Western Australia

16 November 2023

Page 3 of 3 38

Administration Office

(08) 9041 1611

PO Box 42, Merredin WA 6415

Fax (08) 9041 2379

merredin.wa.gov.au

© Cnr King and Barrack Streets, Merredin WA 6415

Central Wheatbelt Visitor Centre

(08) 9041 1666

wheatbelttourism.com

85 Barrack Street Merredin WA 6415

Cummins Theatre

(08) 9041 1325

cumminstheatre.com.au

9 31 Bates Street Merredin WA 6415

Merredin Library

(08) 9041 1222

© 22 Coronation Street Merredin WA 6415

Merredin District Olympic Swimming Pool

(08) 6140 1257

1 Throssell Rd, Merredin WA 6415

Merredin Regional Community & Leisure Centre

(08) 9041 3033

merredinleisurecentre.com.au

Bates Street Merredin WA 6415





7. Closure

There being no further business, the President thanked those in attendance and declared the meeting closed at 1:05pm.

This page has intentionally been left blank